



Landy has been left abandon for many years until one day Jack finds him. A children's book for all ages of enthusiasts. Hardcover, 32pg. BOOK82 \$ 19.50




Off-Road Driving Step-by-step instruction for all terrains. BOOK80 \$ 37.95




do with fun illustrations in this children's book. Hardcover, 32pg. BOOK83 \$ 19.50

Fender Follow the adventures of Fender and Dan in their unexpected rescue mission. Children's hardcover, 32pg. BOOK84 \$ 19.50

Fender and the



Fender & The **Cliff Rescue** BOOK85 \$ 19.50



Fender's Day at the Harbour BOOK86 \$ 19.50

Genuine Land Rover Workshop Manuals

worksnop Manuals		
Series IIA Parts Manual	RNF256	\$ 54.95
Series IIA, Owners Manual	RNE250	\$ 27.95
Series III 1972-85, Workshop Manual	RNC816	\$ 64.95
Series III Parts Manual	RNF257	\$ 61.43
Series IIA, III, 109 V8 Parts Manual Optional Equipment	RNF258	\$ 40.95
Defender 90/110 300 TDI 1996-'98, Workshop Manual	RNN220	\$ 99.95
Defender 90/110 TD5 1999-'05, Workshop Manual	RNI188	\$ 119.95
Defender 1983-92, Rest of World, Workshop Manual	RNX152	\$ 98.95
Defender 1993-95, Workshop Manual w/Binder	RWM905	\$ 79.95
Defender 90 1997, Workshop Manual w/Binder	RWM907	\$ 103.95
Defender 110 up to Aug 1986, Parts Manual	RNS952	\$ 59.95
Discovery I, 1994-98, Workshop Manual	RNS847	\$ 119.95
Discovery II, Workshop Manual Insert 2 vol	RNN219	\$ 91.77
Discovery II, 1999- Workshop Manual 2 vol w/Binder	RWM992	\$ 149.95
Discovery II, 1999-02, Parts Catalog	RNS945	\$ 59.95
Range Rover Classic 1992-94, Workshop Manual w/Binder	RWM924	\$ 152.25
Range Rover Classic 1986-91, Parts Manual Insert	RNS953	\$ 81.22
Range Rover Classic 1987-92, Parts Manual Insert	RNS954	\$ 79.95


Land Rover Books









Restoration Manual Step-by-step how to restore your Series I, II & III. Hardcover 280pg. B00K24 \$ 34.95



Haynes Manual DIY maintenance for Range Rover Classic 1972-91. Hardcover HAYNR \$ 32.50



Haynes Manual Complete DIY servicing for Discovery 1989-98 diesel and V8. Hardcover, 320p. **HAYNDIS** \$ 31.24




Military Land Rover Covers specifications from Series I to the latest Defender Wolf. Hardcover, 160pg. BOOK76 \$ 29.95



Land Rover Series III A comprehensive specification quide 1971-'85. Hardcover, 150pg. B00K77 \$ 34.95



Land Rover Series II and IIA A comprehensive specification guide with over 400 photos, 1959-'71. Hardcover, 170pg. B00K78 \$ 34.95



Land Rover Defender 90 and 110 Range 30 years of the Coil-Sprung 4x4 models. BOOK79 \$ 44.95



Buyer's Guide A conveinent pocket directory while shopping for your new Land Rover. Softcover, 64pg. B00K73



As equipped in 1994, 95, 1997 Defender 90 and 1993 Defender 110 NAS vehicles. Reproduced from factory original. 1994, 95 Defender 90 NAS

RNS571 \$ 129.50

1997 Defender 90 NAS RNS572 \$ 129.50



he New Year will mark Land Rover's 70th year as a marque.
Back in 1948, Spike Jones and His City Slickers performed
"All I Want for Christmas Is My Two Front Teeth." London hosted the
Olympics (nicknamed "The Austerity Games") amidst continued food
and steel rationing — the latter of which led to the aluminum alloy
used to create the first Land Rover.

As we approach that milestone, we reflect on the joys and experiences that Land Rover has made possible for its owners and admirers. Whether you enjoy a Series, 90/110/ Defender, Range Rover of any model, LR 2–4, Discovery 1-"New", there's a Land Rover waiting to take you to unforeseen places, to encounter new sights and emotions.

We're fortunate that enthusiasts want to share their Land Rover adventures through *Rovers Magazine*. Virginian David Short decided to "Climb Every Mountain" and head west with his Series III Stage One to the Solihull Society's National Rally in Leadville, CO. The rally included an example of most every Land Rover model navigating obstacles from desert to snow. You'll want to add this event to your "must do" list.

The National Rally began in 1989, the introductory year of the Land Rover Discovery in the UK. By 1997, Land Rover spurred new interest in the model through the creation of the Discovery XD. The bold color combination of AA Yellow and Matte Black screamed for attention, as did Land Rover North America's penchant for special competitions and kit that came with that model. XD enthusiast Joey Boerner researched the model and Land Rover photographer Nick Dimbleby shared his images in this appreciation article.

We can hear Discovery fans applauding now!

While Matt Davidson's adopted home of Golden, CO, lies under 100 miles from Leadville, this summer found him deep in Tanzania, where he has jumped into a new venture of off-road, cultural and wildlife travel in this fascinating country. This enables Matt to enjoy life in a Defender 110 while helping stateside enthusiasts keep their Defenders on the road.

Steph Dyson left her teaching job in the UK to become the "Worldly Adventurer" in South America, and found her spiritual home in Chile. She combines her travel with volunteer opportunities, and is eager to share her experiences and opportunities. With her father and a family friend she traveled to a tip of Chile in an '02 Discovery II. We think you'll be enchanted with her experience, too.

Land Rover's predilection for "special editions" leads Defender owners to create innovative custom vehicles. To pique your imagination, we share the amazing Defender 90 built just outside of Milwaukee, Wl. Melding avionic technology, contemporary power, and race suspension with the 80s ethos of the Defender kept a skilled team hopping for many months, but the result does its owner and the shop proud.

All of us at Rovers North thank you for letting us share our Land Rover expertise with you this year. The Rovers North inventory of Genuine Land Rover, ProLine and other specialty parts have been carefully tested and selected to bring holiday cheer this season. Everyone at Rovers North sends their best wishes for the Holidays and thanks you for letting us be a part of your Land Rover experience.

Jeff Aronson Editor, *Rovers Magazine*

FABULOUSLY BRITISH



hanks to reader Bill Johnson, Macomb, IL, we discovered that automotive journalist Ezra Dyer [Automobile, Car and Driver, Popular Mechanics] found himself in a Defender 90 unplugged, using paper maps and requesting directions, instead of a GPS or app. He noted that his navigation

skills made a 558-mile trip from Louisville, KY, to Southern Pines, NC, into a 657-mile excursion, but he loved the experience. We had to know more, so we tracked him down for an interview.

To our delight, Ezra grew up in Jefferson, ME, and while a student at Colby College [Class of '99], ran the very trails still used in the Maine Winter Romp. His new home town ["No more Maine winters for me!"] houses many Land Rovers. "I find Land Rover owners to be funny about reliability. They have different standards," he noted wryly.

For this adventure, his '97 Defender came courtesy

of friend Bryan Rood, the founder of Classic Broncos, Powell, OH. When the planned loaner Bronco wasn't ready, Bryan offered his 25,000-mile, '97 Defender instead. For Dyer, who owns a '93 Bronco with a 7.3L diesel and a 5-speed, the experience in the Defender was joyful.

"This Defender was flawless," Dyer said, "but with the sliding windows and canvas top, it felt like it was from a different era than my Bronco. The ride and handling - such as it was - wasn't bad or awkward. I did notice that while the engine made the right V8 noises, and the transmission shift points were perfect, it still felt similar to my 4.0L Cherokee in its day. The Defender was a great place in which to spend hours lost. Everywhere I went it was an ice-breaker. People loved seeing it."



In a twist, Bryan Rood, a premier restorer of 1966-77 Ford Broncos, happens to be an avid Land Rover enthusiast. "When I was in college at Miami University [OH], my buddy and I set up a taxi service using '97-'99 Discoverys. My first new car was an '04 Discovery II, a sweet, sweet ride!" Bryan found his Defender at a Pennsylvania



auto auction, one that a dealer took in trade. It's the right year and color, and even has its original Tickford top and the optional fiberglass hardtop.

His wife, Debbie, who's "not a car person," loves her '15 Range Rover Supercharged, adores driving the Defender and "wants one to drive for the rest of her life."

Enjoy Ezra Dyer's adventure at: http://www.popularmechanics.com/cars/a27372/road-trip-no-gps

See Bryan Rood's craftsmenship at: http://www.classicfordbroncos.com




Photo: Zack Griswold

About the cover:

All of us at Rovers North wish you a joyous and wonderful holiday season. 1965 Land Rover Series IIA 109" at High Meadow Farm, Saxtons River, Vermont.

Rovers Magazine is a publication of Rovers North, Inc.

Publisher: Mark Letorney

Editor: Jeffrey Aronson **Art / Creative Director:**

Thompson Smith

Photography: Zack Griswold, Dillon Bonk

Web Designer/Developer: Steven Herr Contributing Editor: Tiffany Pfeiffer ©2017 Rovers North, Inc.

This publication is written for the enjoyment of Rovers North customers and may not be reproduced without the express written permission of Rovers North Inc. While we at Rovers North make every effort to ensure accuracy within these pages, we are not to be held liable for typos and or omissions.

Please be advised that all prices are subject to change without notice.

Rovers North Inc.
1319 VT Route 128, Westford,
Vermont 05494-9601, USA
Sales: 1-800-403-7591
Tech Line: (802) 879-0032
Website: www.roversnorth.com
Hours: Mon - Fri: 8:00 - 6:00
Sat: 8:30 - 12:30 EST
Sightings submissions may be sent
to our above address or email to
sightings@roversnorth.com

ROVERS NORTH

Our mission is to support all original Land Rover models that are no longer supported by your local Land Rover franchise. We offer the entire range of

Land Rover Genuine Parts direct from Land Rover UK, providing the highest quality parts and accessories at the best prices. In addition we offer our own line of parts called ProLine. Sourced from a variety of manufacturers, ProLine is our alternative when a Genuine Part is no longer available or a lower cost replacement is preferred. Visit our website www.roversnorth.com for a more complete view of our selection, or call us. All new parts and accessories sold by Rovers North are covered by our one year unlimited mileage warranty. We invite you to experience our knowledge, products and friendly service. Thank you for choosing Rovers North.

Product Features Articles

Land Rover Rubber Floor Mats...

Defender Winch Bumpers......

Hella Rallye Driving Light Kits

Defender Rear Bumper, Rock Sliders

Interior - Exmoor Trim Rear Seats, Shift

Chassis, Chassis Replacement Parts,

Defender RoW Soft Tops, NAS Style Cage....

Series, Defender Hoop Sets, Soft Tops

Defender 90 NAS Roll Cage, NAS Soft Tops .. 4

Wheels, Tires, Lug Nuts, Hub Caps

Defender NAS Style Brush Guard, Nudge Bar .54-55

LR3, LR4, Discovery II Off-Road Gear.....56-57

Side Runners, Folding Side and Rear Steps...58-59

Defender Lighting, LED Lights......60-61

Interior - Exmoor Trim Defender Seats.......62-65

Interior - Seat Belts, Buckles, Harnesses,......66-67

Boots, Cup Holders......68-69

Shift Knobs, Alloy Interior Parts70-71

Suspension Parts - Shocks, Springs, Kits......72-73

Stainless Steel Hardware Sets.....74-75

Door Seals, Kits, Hinges, Door Shells76-77

Clutch, Master Cylinder, Drum Brakes78-79

Disc Brakes, Calipers, Lines, Pads, Fluid80-82

Scale Models, Shirts, Hats, Gear & More......89-92

Exterior - Defender Eyebrows, Skid Plates,

Mantec Spare Wheel Carrier93

Load Lugga, Front Runner Wolf Packs96

Roof Racks, Rear Access Ladders97

Towing Accessories, Wiring, Plugs, Mantec

Fuel Tank, Diff Guards, Discovery II Trim,

Wooden Semi-

Scale Models

Wiper Blades, Defender Air Conditioning83

Maintenance Parts....

Holiday Gifts -

Interior - Defender, Series Front Door panels

4	- 10 FC
15	0 56
6-47	State of the state
8-49	
0-51	

Columns

Fabulously British 2
Behind the Steering Wheel 40
Letters to the Editor 42
Sightings 94



Every Breath You Take

Story and Photography: David Short, James Short





Mellow Yellow

By Joey Boerner Photography: Nick Dimbleby

16



Jambo! From Tanzania

Story and Photography.
Matt Davidson

24



Built For Speed Story by Jeffrey Aronson

32



Go South, Young Woman

Story and photography by Steph Dyson

36

Limited Edition Land Rover Discovery I XD tackling the mud, story starts on page 16. Background photography: Nick Dimbleby











L-R: Father and son James and David Short



The long 425 miles of Kansas

This past July, two of us took the bait and decided to join him out in Colorado for the 2017 National Rally. Bob Steele started his trip in Richmond, VA. He loaded up his '95 Range Rover Classic on a trailer and headed west. His plan was to meet family and friends in Denver and bring them along to the rally. My trip started in Sterling, VA, just outside of Washington, DC. I specialize in complicating life, so my trip began with borrowing a car trailer from a friend and then towing the empty trailer behind my '80 Series III 109" V8 Stage One 230 miles to Roanoke to meet my dad and his full-size pickup truck. Together, we would leave from Roanoke with my Land Rover now on the trailer – about one half day behind Bob - and begin our 1,700-mile journey to Leadville, CO, the site of this year's National Rally.

We arrived three days and 425 miles of Kansas driving later. Mike Boggs had already enjoyed the high mountain back roads on his journey from Ouray to Leadville. Mike's 1993 Defender 110 completed our three-Land Rover caravan and we all headed to the registration site at Colorado Mountain College.



L-R Land Rovers: Bob Steele's Range Rover Classic, David Short's Series III Stage One V8 and Mike Boggs' Defender 110 NAS in their elements — off-road. L-R Enthusiasts: Bob Steele, Cindy and Mike Boggs.

The Land Rover National Rally started in 1989, the brainchild of Bill Davis, Salt Lake City, UT. The event consisted of two Rovers and two attendees. From this modest beginning, the event grew quickly and reached 70 Land Rovers in 1990.

That year, Rovers
North started its long sponsorship of this event; Mark Letorney
remembers bringing his family,
three employees and two Land
Rovers from Vermont to enjoy
the event.

In 1992, Bill Davis turned over the management of the Rally to the Solihull Society to coincide with the introduction of the NAS Defender 110 to the North American market. This first Solihull Society National



Above: September 1990, Rovers North team at the National Rally

Land Rover Rally was held in Ouray and Telluride, CO; since then, the rally location has alternated between Moab, UT and various locations in CO, such as Breckenridge, Montrose and Grand Junction.

The attendees reinforced the "national" nature of a National Rally. The 106 enthusiasts registered included states as far-flung as California and Alabama, Washington to North Carolina (even from

the UK!) Diehards drove their Series Land Rovers and 1 enjoyed the nice turnout of Defender 90s and 110s. Discovery 1's - LR4's predominated and a handful of Range Rovers tackled the trails.

This year's venue of Leadville, CO felt ideal, especially for those of us that live a lot closer to sea level. The high mountain vistas and cool weather provided a refreshing change from the sweltering heat of midsummer in Virginia. I would say it was a "breath of fresh air" — but it wasn't enough.

The thin air, starting at 10,000 feet, required a few days of acclimation for us sea-level folks, as well as some of our Land Rovers. Modern Land Rovers, with their computer-controlled fuel injection, complained a bit, but not as much as my Stone Age 3.5 liter V8, with its 4 barrel Edelbrock carburetor. I came prepared though and brought every carburetor tool, jet, and needle I could scrounge from my garage. In the end, I decided not to make any adjustments. Even though my truck started a little harder and was significantly down on power, I was still able to drive everywhere that everyone else did. Ah, the places we would drive...

Most of the trails associated with the Leadville venue started as old mining roads that crisscross the mountainous landscape. Many started off as dirt or gravel roads, but deteriorated to narrow tracks as they progressed higher up in the mountain. The greater elevations also brought large rocks, tight switch backs, and even patches of snow, but they rewarded me with some of the most dramatic views I have seen.



I came prepared though and brought every carburetor tool, jet, and needle I could scrounge from my garage.



Above: Rocky road at tree line



"Sign, Sign Everywhere a Sign"



Imagine working here

Playing in the snow in late July is an amusing marvel unto itself, but the snow we found presented us with a serious challenge. On Mosquito Pass, just over the 13,000-foot peak, lay a lazy switchback nestled up in a shady nook of the mountain. The winter snows had still not retreated, leaving a two-hundred-foot section of trail blocked by a few feet of snow — with the added gulp-factor of a significant downslope camber.

Our group of rally participants decided we would all pitch in to shovel a track through this patch of snow and open the road back up. I had shoveled enough snow from winter storms in Virginia to recognize the potential amount of work. When added in the lack of oxygen at this altitude, the struggle turned almost

Our trail leader was the first to attempt the pass. His truck was an ex-MoD Australian Perentie 6x6. Not surprisingly, he made it through without much trouble at all. The next few trucks, Range Rovers and Defenders stayed in the tracks through driving skill, inherent vehicle capabilities and careful spotting. Bored with things going

Despite our pathetic labors, we did manage to clear a set of tracks.

from one of the tourist shops in town and quickly drained it.

so well, I stepped up and had my turn.

My Stage One has similar axles to the Series Land Rover. That means that they track a little bit narrower than the newer coil sprung models. As such, I could get one tire down low in the track while the







Summer snow is S'no problem



Months in the second se


My 109" also has the benefit of a Detroit locking differential in the rear. The slope of my Rover half in the cleared track and half out, the slope of the trail, and the bit of side-slip that a locked rear end gives you on off camber snow really elevated the excitement level.

This little adventure differed from most of my experiences running trails in the thick forests and brush of Virginia. There, if I encounter a traction problem, a stalwart tree will surely put a stop to any runaway truck. Here, high above the tree line at the top of Mosquito Pass, there was not anything higher or stronger than a blade of grass. Added to that were the spectacular views provided by dramatic nearly thousand-foot drops. The more my little Rover sideslipped toward the edge of the trail, the more I knew this was about to get more serious than I bargained for. It was time to get a rope.

Our recovery setup involved a Pull-Pal buried in the snow, snatch block and another truck with a winch firmly chocked in place, with rocks around the tires. I could slowly make my way across the snowy patch as the winch rope steadily captured my progress. It took a few minutes, but it worked out well in the end and all our trucks were back to trails in no time.

As a small footnote to this recovery, we were met by a lone traveler who happened upon our stalled party at the snowy pass. He was in a modified Jeep. He made his attempt to pass through the snow immediately after I did and he too found himself in need of a little help from our rope. It is always nice for a Rover to recover a Jeep and I did not feel so bad about my truck after that, either.

Our recovery setup involved a Pull-Pal buried in the snow, a snatch block and another truck with a winch firmly chocked in place with rocks around the tires.








Pull-Pal in action, Land Rover to the rescue





Just getting to the summit required significant off-roading and switchbacks





Mellow Yellow

By Joey Boerner
Photography: Nick Dimbleby



riving around in a 1997 Discovery XD, I'm used to getting all kinds of comments about its unique appearance. Some love it; some aren't certain what to make of it.

"Are you entering some kind of off-road race?" *Maybe, someday...* "That's a lot of stickers!" *Yes, I know.*

"Your American flag is backwards." I noticed that too, but I'm not sure why...

"You should be getting sponsorship money from Land Rover!" *I wish...*

I appreciate my AA Yellow XD beyond its kit and color scheme. Over the past six years of

ownership I've researched the history of this limited edition [one of many created by Land Rover over the decades -ed.], collecting images, videos, articles and dealer literature. Most factory publicity from 1997 excludes the XD as a trim package.

2017 marks the 20th anniversary of the XD. To celebrate, I contacted Bob Burns, Special Events Manager for Land Rover North America, Nick Dimbleby, photographer and author for Land Rover UK, and Moses Ludel, off-road instructor, all part of the original launch of the XD.

Bashful people should not drive a bright yellow vehicle. A few years ago, my father and I drove my XD to retrieve a parts Land Rover and stopped to help a stranded driver. His pickup had run out of gas.



He jumped in to the Disco and asked, "Are you from roadside assistance or something?" Good question! Land Rover took the color scheme long used by the UK's Automobile Association's roadside assistance Series 1's for the then-new '94 NAS Defender.



[Joey Boerner, Forest Grove, OR, works in technology, but remains a musician at heart. With his wife and four children, they enjoy life with their '97 Discovery XD. We enjoyed his article a decade ago on their Range Rover Classic — here's his appreciation of this special edition Discovery -ed.]









Land Rover North America never had the media budget of larger manufacturers to promote their vehicles, but they gave free reign to very inventive staffers to create special events to draw attention to the marque and expand their US market share. The worldwide Camel Trophy events began their decline as environmental concerns diminished their popularity. LRNA created the "Trek '96," which called upon dealer-sponsored teams to, as Bob Burns remembered. "Test employees' mettle, ability to work as part of a team, and Land Rover vehicle knowledge." LRNA sent a video to each dealership with instructions for applying to compete in TReK '96, as well as winching tips and an overview of the Defender 90 curiously, not of a Discovery.

Burns, who at the time ran the Land Rover University near LRNA's Lanham, MD, headquarters, ordered 10 base model Discovery SD's in AA Yellow with the R380 manual transmission, manual cloth seats, no sunroof and Freestyle alloy wheels. Upon arrival, the vehicle kit added included a Safety Devices roof rack with Hella 1000

and 550 lamps, a new Warn XD9000i winch, genuine brush bar, steering skid plate, tail light guards, waterproof seat covers with XD logos and yellow stripes, Discovery-branded floor mats, Land Rover-branded winch bags and fire extinguishers. Throughout the outfitting process these Discoverys appeared in promotional shots to showcase the accessories.



"I pushed hard for the XD name as we were launching what is widely now known as 'Wolf' military-spec Defender at that time and the production name for Wolf vehicles was actually 'XD'. I wanted a parallel to the Defender on these Discoverys."

- Bob Burns, JLRNA

What's in a name? Bob Burns recalls, "I pushed hard for the XD name as we were launching what is widely now known as a 'Wolf' military-spec Defender at that time and the production name for Wolf vehicles was actually 'XD'. I wanted a parallel to the Defender on these Discoverys." What does XD stand for? Extra Duty or Extreme Duty? "Sure," Burns wrote me, "whatever you like. I've heard both as well. I think it's more likely that they are two letters that sound cool together much like LSE or HSE. Who doesn't want a car with an X in the name?" It was the '90s after all.

In September 1996, five dealership teams, representing each sales region, and six teams from the automotive media met in Atlanta, GA, on private property specially prepared for the event. It also served as a media event to promote the Land Rover brand, including a special on ESPN2. Land Rover North Point [GA], in Discovery #4, won the dealership contest, and FOUR WHEELER, in Discovery #6, took top honors in the media competition. Nick Dimbleby and Moses Ludel formed one US/UK media team. Moses

fondly remembers the event as both a great off-road challenge and bonding experience between participants, and he still proudly displays his third-place trophy in his office.

After TReK, several of the trucks served as Camel Trophy training rigs. Camel Trophy logos replaced the TReK '96 logos, contributing to the confusion among Land Rover enthusiasts, but adding to the cool



factor of these trucks, as well as a great window into the world of Land Rover in the late 1990s.

In February 1997, the Discovery Channel covered the "Eco-Challenge Ad-

venture Race." Land Rover provided 28 pre-production XDs for the event that took place in British Columbia from August 24-September 1, 1996. These versions of the XD differ slightly from the production vehicles, as they still had the standard roof bars, high SD roof rack, and no badge in the engine bay. From the press release, "The four-wheel drive vehicles shadowed the teams as they ran, canoed, mountaineered and bicycled the incredible coastal mountains, ice fields and rivers of British Columbia. Often, the rugged Land Rovers recovered teams too exhausted to continue." These trucks usually feature the Eco-Challenge logo on the hood and doors, but it's often faded due to age. These are great additions to the XD history, and are very hard to track down. Charles R. Hughes, then President of Land Rover North America, said, "The XD used to support the Eco-Challenge embodies the true spirit and heritage of Land Rover as being the most capable in virtually any off-road situation. Their abilities have been proven time and again in sagas of exploration and humanitarian efforts."

While the event made for great television, thanks to typical reality show editing, it left a poor taste in some participants' mouths. Vivian Lougheed, a photographer for the Team, detested the disregard for environmental concerns and the contrived "reality" narrative and confronted the producers — resulting in her ejection from the event.

continued on page 23















Above top clockwise: Enthusiasts choose yellow — Jack Nelson in his '96 XD Eco-Challenge at this years Sand Rover Rally in Florida; Mike Ford's lifted XD; Jay Stahl's XD in a dry creek bed.

Chuck Prowse, Bothell, WA, is another Keeper of the Faith where Discovery XD's are concerned. "I wanted an XD for the color, the off-road kit, the basic nature of it."

"My draw to the Discovery 1 in general is its simplicity and honest design, a no-compromise utility truck with a mod-

icum of comfort. The Discovery 1 does anything I want it to do. It still goes off-road better than any SUV out there. I like the design and its appearance. It's also a great handler on the street-LR did the best




engineering with solid axles. I have 300,000 on my '98 SE, a one owner truck from a service advisor friend." "I own Trek #6, a 5-speed ordered for the TReK event.

It was well maintained and it drives great. The body was tired, however, so I embarked on a 5-year refurbishment of

the vehicle." "I've driven Series Land Rovers and Defenders, and my wife drives an LR4-it's

quite removed from the Discovery 1, which remains my favorite."





DISCOVERY XD SPECIFICATIONS + FEATURES

BODY/CHASSIS CONSTRUCTION

ENGINE

90-degree OHV V8.
Cast aluminum alloy cylinder head and block; dry steel cylinder liners; cross-bolted main bearings. 4.0 liters [241 cu. in.] 3.70 x 2.80 in.

Displacement Bore x stroke [94 x 71 mm] 182 bhp @ 4,750 rpm 233 lbft @ 3,000 rpm

DRIVETRAIN

Permanent 4-wheel drive. 2-speed transfer gearbox with manually locking center differential. High: 1.21 Low: 3.32 Final-drive ratio 4-speed automatic with locking

torque converter. Spiral bevel differential, enci-constant velocity joints, fully floating hubs.
Spiral bevel differential, fully
floating hubs.

- FRONT SUSPENSION

 It I radius arms, Panhard rod, coil
- springs, sway bar.

 8 inches (203 mm) of vertical wheel travel.

REAR SUSPENSION

coil springs, sway bar. • 11 inches (279 mm) of vertical wheel travel. STEERING

Power-assisted worm-and-roller 19.3:1 on center, 14.3:1 on full lock. 3.3 turns 39.4 ft. (12 m)

BRAKES

Type Ratio

- Power-assisted 4-wheel disc prakes.
 4-piston front calipers, 2-piston rear calipers.
 4-channel, all terrain Anti-lock Braking System.
 Parking brake on transfer box rear output shaft.

Parking surveilles
Wheels 16 x 7. Oinch aluminum alloy with block trim.
Tire size 235/70R16 mud+snow radias.
Full-size spare wheel and tire.

PAYLOAD AND CAPACITIES

WARRANTIES

Curb weight 4.465 lb. (2,025 kg)
GVWR 6,019 lb. (2,730 kg)
Max. poyload 1,554 lb. (705 kg)
Max. roof rack load 110 lb. (50 kg)
Integral Class III trailer lowing hitch reco

VARRANTIES
3-year/42,000-mile [70,000 km in Canada]
newvehicle limited warranty.
6-year/unlimited mileage corrosion perforatio
limited warranty.
Land Rover 24-hour Road Recovery™ service.

SPECIAL XD EQUIPMENT

AA Yallow exterior with black hood and black exterior with.

Black *Castor* alloy wheels.

Scharin roof rack.

Wrapa around brush bors.

Lond Rover driving lights.

Engine protection plate.

Roy drow black of the scharing protection plate.

Roy drow black of the scharing protection plate.

Roy drow black of the scharing protection plate.

Roy drow black or cover.

Roy drow black or cover.

Roy drow black or cover.

Robber floor made or covers.

XD nonencloture and graphics.

Event ducing loopings evaluable. Please cory your lond Rover Ratallar.

LAND ROVER NORTH AMERICA, INC.
LAND ROVER CANADA INC.

AA YELLOW WITH

BLACK EXTERIOR

TRIM. ONLY 250

DISCOVERY XDS

WILL BE BUILT.

AND AUTHENTICIT OF LAND ROVER

LAND ROVER

THE STANDARD FOR ADVENTURE

E LAND ROVER DISCOVERY HAS AMASSED AN ENVIABLE REPUTATION IN OFF-ROAD COMPETI-IONS AND ON EXPEDITIONS WORLDWIDE. TO COMMEMORATE THESE ACHIEVEMENTS, A SPECIALLY PREPARED, LIMITED-EDITION DISCOVERY HAS BEEN CREATED FOR AVID U.S. OFF-ROAD ENTHUSIASTS. . THE DISCOVERY XD IS EQUIPPED WITH RUGGED VEHICLE KIT TO ENHANCE ITS ALREADY FORMIDABLE CAPABILITIES FOR CARRYING PEOPLE AND EQUIPMENT INTO THE MOST REMOTE ENVIRONMENTS. THIS SPECIAL VEHICLE FEATURES AN EXPEDITION-PROVEN SAFARI ROOF RACK, BRUSH BAR AND LIGHT GUARDS, DRIVING LIGHTS, SKID PLATE, AND BLACK ALLOY WHEELS WITH



MUD + SNOW TIRES. THE DURABLE, COMFORTABLE CLOTH INTERIOR IS PROTECTED FROM MUD AND DEBRIS BY WEATHER-PROOF SEAT COVERS AND RUBBER FLOOR MATS. . LIKE ALL DISCOVERYS, THE SPECIAL-EDITION XD IS EQUIPPED WITH A 4.0-LITER ALUMINUM-ALLOY V8 ENGINE AND PERMANENT FOUR-WHEEL DRIVE WITH A DUAL-RANGE TRANSFER GEARBOX AND LOCKING CENTER DIFFERENTIAL. A RUGGED FOUR-SPEED AUTOMATIC TRANSMISSION PROVIDES SMOOTH AND RESPONSIVE POWER DELIVERY. OF COURSE A DUAL AIRBAG SRS IS STANDARD, AS ARE FOUR-CHANNEL ALL-TERRAIN ANTI-LOCK DISC BRAKES. AND DISCOVERY'S RIGID, BOXED-STEEL FRAME AND DURABLE STEEL-AND-ALUMINUM BODY STRUCTURE ARE DESIGNED TO HANDLE ADVENTURE TRAVEL UNDER THE MOST EXTREME CONDITIONS.





LAND = -ROVER STANDARD APPOINTMENTS AND FEATURES Manufacturer's Suggested Retail Price Including ALL Dealer Preparation Charges: HANDLING Model: Discovery XD POWER & PERFORMANCE 32,000.00 TIRES & WHEELS
235/70R16 M&S Radials
Cast Aluminum Alloy 7" x 16" Wheels
Full Size Spare Tire Year: 1997 XD Option Package Safan roof rack Wrap around beath bar Land Rover driving lignt Rear-bumper high guard-Unique description of alloy wheels Black bounded and special graphics (Rear door ladder Rear door ladder VIN: SALJY1248VA717517 Color: AA Yellow Trim: Bahama Beige BRAKES
Power-Assisted Four-Wheel Disc
Four-Charmel ABS (All Terrain Auti-Lock Brakes) Port of Entry: Baltimo Shipped To: SUSPENSION Long Travel Coil Spring Suspension Front & Rear Sway Bars COMFORT & CONVENIENCE SAFETY & SECURITY 36,125.00 TOTAL AMOUNT Compare this vehicle to others in the FREE GAS MILEAGE GUIDE available at the HIGHWAY MPG CITY MPG Gas Mileage TREAD LIGHTLY! 12 to 24 mpg city and 15 to 28 mpg highway This label has been affixed pursuant to Federal law which prohibits its removal or alter prior to delivery of this vehicle to the actual possession of the ultimate purchaser. and 17 mpg in the and between and 20 mpg on the highway. ed Annual Fuel Cost: \$1,401.00

Discovery I XD Enthusiasts



continued from page 20

For 1997, Land Rover North America ordered 250 Special Edition XD Discoverys from Special Vehicles Operations, specifically targeted for the "off-road enthusiast." These were based on the standard Discovery



SD, but influenced heavily by the TReK trucks; cloth interior, manual seats, no sunroofs, and the optional "Event Decal Package," which matched very closely with the TReK event truck's decals. There are a few tell-tale markers of the production XD; an automatic transmission, no factory roof bars, and most importantly, inside the engine bay, just to the left of the radiator is a riveted badge from LRSVO. Though many times the engraved number is thought to be an ID number (like the NAS Defenders), this is actually just an order number, and all XDs have the same number. The build date is unique, and they range from late 1996, to mid-1997.

In addition to the standard features for a 1997 Land Rover Discovery, there were several items that were considered "Special XD Equipment." From the hard-to-find dealer brochure:

- AA Yellow exterior with black hood and black exterior trim.
- Black "Castor" alloy wheels.
- Safari roof rack.
- Wrap-around brush bars.
- Land Rover driving lights.
- Rear light guards.
- Engine protection plate.
- Rear door ladder.
- Custom XD spare-tire cover.
- Beige cloth interior with customized XD waterproof seat covers.
- Rubber floor mats.
- XD nomenclature and graphic.
- Event decal package available. Please consult your Land Rover Retailer.

While it's almost impossible to know how many of the original 250 are left (sadly, 1 know at least one was lost to the "Cash-for-Clunkers" program a few years back), the ones that remain seem to be finding homes with enthusiasts who fit the description found in the





Above top L-R clockwise: Enthusiasts show their stripes — Randy Chisum's '97 XD and SVO badge; Jay Stahl's XD in the elements; Joey Boerner's XD and Mike Rupp's '97 XD.

original marketing brochure. Whether outfitted for off-roading or overlanding, you won't find two alike; heavy-duty bumpers, lift kits, snorkels, winches, and other aftermarket kit abound. There's a growing community of XD fans coming together to keep these trucks on (and off) the road.



Between the TReK '96 event, Eco-Challenge, and Special Edition XDs, it appears that fewer than there were less than 300 produced*, so if you want a yellow Disco you really only have a few options. Obviously, the production Special Edition XDs are the most common, but at 20 years old, they're becoming increasingly rare, especially in good condition. The ECO-Challenge trucks are out there, but often hard to distinguish from the production XDs (look for those roof bars!). The TReK Event trucks are, of course, the rarest of the bunch, and deserve to be treated as a spe-

cial part of Land Rover history.

To relive the TReK event, watch the video below on your mobile device.









Jambo! From Janzania

By Matt Davidson

[Matt Davidson was born in Fontana, CA, and through Boy Scouts, grew up to become an avid outdoorsman, eager traveler and overlander, and of course, a Land Rover enthusiast. Matt lives in Golden, CO, with his wife, Sarah, and their two-year old twins, Hailey and Anna. Here's their latest venture -ed.]

hen I reminisce about the formative movies from my childhood, I realize that many featured Land Rovers driven by the film's heroes [there were fewer heroines in film back then]. I've come to realize that the iconic vehicles on the screen not only inspired my passion for the vehicles, but for the spirit of adventure they embodied. For me, there's no greater adventure than the time-traveling effect of driving my Land Rover on "that road over there" that extends beyond the horizon.

My admiration for Land Rovers led me to open a specialty shop, Panoramic Restorations, in 2012. Working on my Land Rovers has provided me with technical knowledge as well as an understanding of the engineering behind these remarkable vehicles. Above all else, Land Rover



sent vehicles worldwide, which meant that service needed to be field or locally based. My wife, Sarah, and I wanted to experience more of the world, especially the 54-nation continent of Africa. Tanzania appealed to us as it devoted 25% of its land to national parks and game preserves. Last year – subliminally influenced by childhood movies – we decided to open an expedition, mountaineering and safari company with an



experienced Tanzanian partner, Paul Msery. We specialize in creating everything from guided trips enjoyed from the passenger seats, to self-drive, potentially transformative overlanding expeditions that will inspire a family through memories and experiences for generations.

Land Rover, like all UK manufacturers, once offered an "overseas delivery plan" — buy your Land Rover in the UK, use it for your travel, and then ship it home. A version of that model formed the basis for our "import package;" if clients appreciated what their Land Rover made possible for them in Tanzania, they can purchase a Tanzanian Defender for their safari and then let us ship it back to the states as-is [but meeting all DOT/Customs regulations] or for LHD conversion and refurbishment in our shop. In any event, the connection between these endeavors is very simple. Whether speaking about the

projects in our shop or the

sunrise over the Serengeti, we use the same definition: both are elegant, experiential, simple, beautiful, and rugged — quintessentially African and Land Rover.

Given our experiences, we're partial to Tanzania for life-changing experiences, especially the northeast region of the country. It offers boundless photo and driving opportunities. This "Northern-Circuit" will have you exploring lands and creating a personal story on par with a Hemingway novel. Arusha, the region's major city, offers self-drive rental services that will not break your bank account. Our company has connections with most of them and we fill in the blanks on helping to coordinate blended trips with full, little, or no tour guide presence. There is no wrong way to take a safari or overland trek; any itinerary and service level will suffice, but any option should account for your personal definitions of "comfort" and "security."





Photographing Land Rovers and wildlife in their native habitat

You will want to think about potential encounters with wildlife, the indigenous Maasai, traffic stops, driving on "the wrong side of the road," national park gates, and GPS operation. There are many lodging options with different levels of bedding, meals, cocktails, and service, indicated by rating "stars," but we've come to prefer celestial stars over the man-made determinations.

What has brought us back over the years is the richness of Tanzanian culture, and thus, we recommend you consider traveling off the beaten path, travel like a local or just wander from point A to Z. On my last trip last June, I travelled light, picked up a Defender from our partner Paul in Arusha, and the two of us took off. We stopped for gas in tiny villages where our bill was calculated based on the number of liter bottles it took to top off our tank, and always found a local store that was willing to exchange dollars for local currency each day. We worked out agreements with rangers to leave the park and reenter at night and other than our arrival and departure dates, never had a reservation. Prior trips had always been scheduled and reserved to their fullest, so this trip delighted me as it proved you can create a Tanzanian experience on the fly. All we needed was a Land Rover and a gravel road. I speak little Swahili, so travelling with a guide definitely paid dividends; Paul, serving as a guide, accomplished much for us. It enabled us to be spontaneous, deciding what to do each day after breakfast, and letting the day fill in around our rough ideas.



Tanzanian pit stop





Our route took us out the lesser used north-eastern Serengeti gate and included capturing photography and GPS tracks for a planned 2018 trek to explore the expanses of Maasai and tribal lands between the Serengeti, Kenya, Kilimanjaro, and Tarangire. Along this route we found an incredible array of wildlife; co-existing with the local herdsman. We passed through tribal villages with elders, clothed in Maasai boma patterns, sitting under the largest acacia trees conducting their morning meetings. The majestic, rolling landscape featured certain stretches of the road likely impassable in the rainy season between March and June. If we pass a villager asking for a ride, we now stop to enjoy their company; something l'll admit l was reluctant to do on my first trips.

Tanzania mixes technology with tradition; no matter how often I've seen it, I still marvel at the number of cellphones tucked under traditional robes. Our passengers waited patiently while we made many photography stops and replaced a blown-out tire. At the foot of the soon-to-erupt Ol Doinyo Lengai volcano, we stopped in Engare Sero to dine on freshly grilled goat and Kilimanjaro brand beer inside a thatched hut. At the end of our table, Maasi women trimmed another goat preparing it for the open-pit BBQ. Paul and I camped on the ground each night (a fire helped keep the wildlife at bay)







Above clockwise: Tanzanian Zebra crossing; Digital meets traditional; Farm to table with a local brew





Not a laughing moment

but one night, we indulged ourselves with a generous meal and friendly service at the Lengai Lodge. It sits above the amazing colors of Lake Natron, whose alkaline waters create amazing colors. The sights are incredible, ranging from close-ups of village life, wildlife and the myriad of derelict and daily driver Land Rovers. Take your pictures in black and white, don a safari hat and khaki shirt, and you're living in a vintage safari photograph with every tick of the odometer.

While there are so many ways to experience Tanzania, our passion resides in seeing it from the driver's seat of a Land Rover. We point our trusty 110 where we want to go, on the very roads it was seemingly built to traverse. From the unimproved roads of Serengeti, Tarangire, Lake Manyara, Arusha and Kilimanjaro Parks to the tribal lands and densely frenetic streets of Arusha and Moshi, we've found the drive addictive; it calls the Land Rover aficionado to bump along the curves and find out what's hidden behind every hill. Whether we stop to walk a few miles in the bush with a ranger, curl up inside a sleeping bag on the ground or roof top tent, or clink wine glasses



and sit by the fire, under the colors of the Milky Way, to recount the day's raw adventure, the experience fills our senses through the spirit of adventure, defined by the silhouette of the Land Rover parked at our camp each night.

[For more information visit www.panoramicadventure.com]



Welcome to Lengai Lodge



While there are so many ways to experience Tanzania, our passion resides in seeing it from the driver's seat of a Land Rover.













BUILTFOR





By Jeffrey Aronson

and Rover enthusiasts mourn the loss of the Defender, the spiritual heir of the Series I–III and the Land Rover 90/110 and its variants. The lack of required safety features forced its exit from the US market with the '97 models, and more recently, stricter emissions and safety standards did the same in the UK and Europe. The "new" Defender will have to meet not only safety and emissions regulations and statutes, but also changing driver expectations.

Driving the last NAS version of a Defender reminds you that a vehicle designed in the 1940s and "updated" in the 1980s might not be ready for prime time in the 21st century. Even the cheapest grocery-getter incorporates modern communication technology. The now-standard back up cameras, lane detection systems, adaptive cruise control, fascia screens, connectivity and entertainment systems — all these features of contemporary vehicles must be weatherproof and off-road proof on a Defender.

As is often the case, the way forward is being led by enthusiasts; in this case, an anonymous owner and Steve Valenti of Valenti Classics, Franklin, WI. His quarter-century of classic car experience finally included a Defender when the owner challenged Steve and his team to upgrade his '97 NAS Defender.

The customer agreed to a phone interview.
Born and raised in Wisconsin (a devoted Green Bay Packers fan), he and his wife enjoyed raising three children and now, enjoy time with their grandchildren [who will undoubtedly fight over this Defender -ed.] He's a car guy, familiar with Land Rovers through his ownership of multiple Range Rovers, and also a Porsche and Audi fan. "The Defender is the only off-road vehicle I own," he told me. "I really appreciate the technology inherent in contemporary cars and wondered as to whether it could be incorporated into my Defender."

Why a Defender?
"The true answer is
because I already owned
it. I bought it in 2008,
after looking at ICON
4x4s and classic Ford
Broncos, as I wanted a
vehicle with a special
look. As a Range Rover
enthusiast, I appreciated



Land Rovers. The Defender came stock with the 4.0L engine and the automatic transmission. I removed the hardtop and purchased a Bimini top, but I found it slow for highway driving and wondered about whether it could be engineered for contemporary driving."

"I've bought enough new cars to really enjoy the modern conveniences — entertainment, connectivity, GPS, navigation. The '97 was basic; I wanted something safer and more comfortable, with a better ride, upgraded heat and air conditioning — and no leaks! I wanted the interior to resemble an airplane cockpit. The engine didn't have the punch I wanted for highway driving. I liked the idea of these upgrades, but I wanted the end result to look like it came that way from the factory."

"Valenti Classics was referred to me by a friend. They had a great reputation of modifying cars for speed and handling, which is what I wanted for the Defender. I also preferred to be able to see the car, so I chose a more local shop."

Steve Valenti accepted the challenge, which between engineering, execution and builds, took about one and a half years. His company employs 14 people, and nearly everyone had a hand, but he credits Matt White, Falcon Castel (electronics) and Jeremy Aiken (fabrication) with key skills. "We lucked out in that the body and

frame were in great shape. We could concentrate on engineering and designing the custom work so it would look like a factory build."

Out came the original engine, replaced by a 480 hp LS3 Corvette engine, a GM Performance "Connect and Cruise" package. They mated it to a GM 6L80E 6-speed automatic transmission, with Zero Gravity



Watch a unique video of the Defender 90 in action on your mobile device

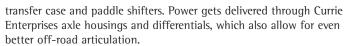












Handling that much power safely demanded a custom four-link rear suspension and the use of Super Shop adjustable coil-over shocks and front/rear torsion bar sway bars. Equally importantly, stopping the Defender called for larger brakes, in this case Wilwood disc brakes all around. It rides on 18-inch wheels with Nitto Ridge Grappler tires.

The interior received numerous upgrades, requiring a custom wiring harness. Features include a kill switch, push button start, LED lighting inside and high intensity headlights outside, a custom entertainment setup with Bluetooth integration, and a full security system. A Sparco steering wheel adds a flourish and a modern climate control system will make it more comfortable. The top grain leather interior incorporates a one-off dash with avionic instrumentation, console, custom door panels, reupholstered seats that once graced a BMW — even power operated cowl vents!





Steve noted, "We built to appear as though it was a factory build. Hand-building this Defender allowed us to fine-tune it. Once it was completed, 1 got to test everything out. We were tweaking as we went, and 1 got to road test everything. 1 really enjoyed the behind the wheel time."

The owner sounded equally pleased with the experience. "The staff Steve had working at his shop were brilliant in explaining the basis for the engineering decisions to me. I'm not a mechanical guy, but they made certain I understood all their design work. I am very excited with the result and look forward to enjoying driving it for many years to come!"

Go South, Young Woman: A Road Trip To The Ends Of The Americas



Story and photography by Steph Dyson

any places can be considered the "end of the road," but the final stretch of gravel at the southernmost point of mainland South America – well, the entire Americas – constitutes a genuine end-point.

Thirteen-hundred sixty miles (3,022 km) from the capital of Santiago lies Punta Arenas, the largest city in southern Chile. A growing number of tourists arrive in Punta Arenas to hike the now trodden path around Torres del Paine National Park, but we sought a more unusual adventure.

For my dad, Tony Dyson, brother Ralph and our family friend Betsy Digger, who had flown out to join me in Patagonia last March, this became their first trip to Chile – a place that I've called home for the past year. Our plan was to visit rarely-trod territory. First explored

by the Portuguese in 1520, and settled by the Spanish towards the end of the century, for most modern tourists the sweeping coastlines along the north and south shores of the Strait of Magellan barely rate a footnote in their itineraries.

In Punta Arenas, we rented a 2002 Discovery II Td5 from a local company, packing the boot with enough provisions to last us five days - there wouldn't be any shops en route. But more than the large storage space, we wanted a Land Rover for its four-wheel drive, high ground-clearance and off-road oriented suspension. They would prove essential for a trip along gravel, dirt and poorly-maintained roads.

As we navigated out of the city, the undulating glimmer of the ocean stretched out to the south and gave promise of the unknown awaiting us ahead. We headed off to drive to the ends of the Americas.

Our first destination was Cabo Froward, the southernmost point of the continental Americas. Marked by the Cruz de los Mares, a stunning sculpture created to honor Pope John's visit 30 years ago, Cabo Froward overlooks the Strait of Magellan. We stared in awe at the Isla

> Dawson, an island made up of the final jagged peaks of the Andes Mountains, before they plunge into the sea.

> Unfortunately, the cape is only accessible by a grueling, five-day, 32-km hike from the road's ends.

[A Brit by birth but a Chilean at heart, the former English teacher has spent the past three years exploring South America. A freelance travel writer, blogger and quidebook author, Steph can be found on long road trips in everything from Land Rovers to tiny Chevrolets and camping beneath the stars in the Chilean wilderness -ed.]









With only a few short days for our trip, visiting that remote point would have to wait for another time. Instead, after an hour's drive from the city, we pulled up at the green metal signs proclaiming the "Fin del Camino" (End of the Road) in thick, white letters. We viewed a dense forest of Magellanic beech trees on one side and the crashing waves of the ocean on the other. The sky looked thick with clouds and a strong wind blew; it felt like we'd travelled a long way from civilization.

Leaving the Land Rover parked overlooking the water, we hiked a short distance around the coast to get as close to the edge of the continent as possible. Jet black rock jutted out of the beach and lines of gleaming white clam shells, emptied by gulls and petrels, decorated the sand in rows.

Further along the shoreline, the red and white buildings of the San Isidro Lighthouse — built in 1904, to help ships navigate the Strait — seemed to grow out of a narrow headland, just about visible through the rapidly darkening clouds. Stripping off our shoes and socks, we walked into the sea, realizing that the freezing water licking our toes had travelled all the way around the globe — here, at the southernmost edge of South America, is where the Pacific and the Atlantic Oceans finally meet.

The chance to camp in the wilderness formed the main attraction of our road trip in Chilean Patagonia and we ended up doing just that on our first night. Heading back along the gravel road towards Punta Arenas, we discovered a tiny campsite, a stone's throw from the beach, to pitch up in for the night. Turning off the road and into the gateway of the campground, we were more than thankful to have four-wheel drive to help us push through the thick mud that squelched and skidded beneath the Discovery.

As night fell over our little stretch of paradise, we started a small camp fire and enjoyed a few glasses of delicious Chilean red wine.

The next morning was an early start; we had lots of ground to cover as we sought to cross over onto Tierra del Fuego, the archipelago that completes the South American continent and is a territory that belongs half and half to Argentina and Chile. It was a short drive back the way we'd come, passing monuments to some of the region's earliest visitors, including the naturalist Charles Darwin and the Spanish settlers who first attempted to colonize the region, but died from exposure and starvation. That would explain its name, Puerto del Hambre (Port Famine).

By the early afternoon, we had crossed the Strait of Magellan on a car ferry, watching from the top deck as the yellowed grasses and









cloudy mountains of Tierra del Fuego came ever closer. The road headed due south, passing through the sweeping pampas plains, where small herds of guanaco — the wild ancestor of the llama — grazed every few hundred feet. As sunshine broke through the overcast sky, the shimmer off distant lakes caught our attention and we pulled over often then for a glimpse of flamingos feeding in the shallows.

Although the sparsely populated region proved historically hostile to human life, we marveled at the biodiversity of wildlife that found its home here. Soon, we were ticking off different types of geese and birds of prey, all sighted from the windows of the car.

A unique colony of king penguins, the only one in the whole of the Americas, imposed its magical spell on this trip to Tierra del Fuego. In 2010, eight birds had arrived at a small bay called Bahía Inútil, settling as a colony. That had since grown in number to ninety and, for a small fee, visitors could enter the private reserve to observe the penguins. From the viewing point, we spent an hour watching as some shuffled between the main group of birds and the beach while others passed the entire time preening themselves and singing. It was beyond surreal to admire these elegant king penguins away from the icy lands of Antarctica where they normally live.

In the early evening, we piled back into the Land Rover and continued along what was now but a dusty track, carefully avoiding the thick furrows that had been carved out by other vehicles when the road had turned to mud over winter. Our plan was to spend the night on the edges of Lago Blanco, one of the largest lakes in Chilean Tierra

del Fuego at Hosteleria Las Lengas, where we rented a cabin and enjoyed a BBQ beneath a brilliant ceiling of stars. The next morning, leaving the cabin to re-pack the car, vivid green Austral parrots chattered in the trees above and two Magellanic woodpeckers, both jet black except for the exquisite red feathers of the male's head, pecked rhythmically at a nearby fallen tree trunk.

The next few days saw us head deeper into the south of the island, climbing up into the mountains of the Cordillera Darwin and dropping into vast valleys of peat bog and picturesque lakes. Despite the unevenness of the roads, the Discovery was steady and controlled, allowing us to venture where we pleased. We stopped in a tiny, rustic cabin on the shores of Lago Fagnano, a huge lake that straddles the border between Chile and Argentina, and wild camped in places so untouched by tourism that it genuinely felt like we'd arrived at the very ends of the earth.

On the last day, we returned north to the ferry, crossing back onto mainland Chile and being surprised by how smooth the drive was again, now that we were back on paved roads. The prospect of returning to civilization hit us with mixed emotions. The idea of a delicious plate of Chilean steak and a bed in a warm hotel appealed, but leaving the Patagonian wilderness that had been our home for the past five days — where we'd ventured to the very extremes of the Americas — was a sadder prospect. We vowed that someday, sometime in the future, we'd be back again.

[Follow Steph Dyson at http://www.worldlyadventurer.com]



or the past 27 years, the ski resort town of Stowe, VT, has opened its doors in early foliage season to 500-600 British cars for the British Invasion, an event that celebrates brilliant engineering and design, "Bob's Your Uncle" manufacturing, dodgy wiring, leaky gaskets, bangers and mash and beers that do not require a lime to make them palatable.



Glenn Parent, creator of the Centre Steer Prototype

For Land Rover enthusiasts, the vehicles present matched the splendor of the early foliage colors. One silver entrant caught everyone's attention — the Centre Steer prototype re-creation from the High Meadow Farm collection. Owner Jim Macri and master mechanic Glenn Parent showed off the rolling chassis two years ago, and working with auto craftsmen throughout New England, created the running example on display this year. Working from drawings, photographs, interviews with UK experts and Land Rover historians, they brought back 1947 all over again. WWII Jeep frame and rear tub? Available Rover car engine? Unique shift and free-wheel levers? Hand-shaped body panels? Checked all boxes. Listening to the engine provided the ultimate joy. It joined the other spectacular restorations of Series I-III examples and an NAS Defender in their terrific display area.

Rarer Land Rover models filled the field this year. Bill and Patty Cooper, Blairstown, NJ, brought their kitted-out "Pink Panther" military. Chris Velardi, Hamden, CT, brought his storied FC 101.

Derek Chace, Richmond, VT, led the charge in military kit with a Saracen 6-wheel and a Marshall ambulance. Rare sports contributed to the event, as Rovers North's Les Parker set up a cricket pitch to teach the uninitiated how to play the strange game.

Bill Marinaro, Manchester, VT, drove his handsome '91 Range Rover Classic, one



Rovers North's Gene Schubert (L), Bill Marinaro (R)

previously owned by JLR off-road event specialist Bob Burns. Michel Bertrand, Kinsey Falls, Quebec, found his '91 Defender 110 in Belgium while working in France. With 265,000 km on it, the 200 Tdi has finally been broken in. Sheila Harley, Oberlin, OH, put the top down on her Evoque for her trip east. How many times do you see Series pickups? Colby Morris, Shelburne, VT, brought his patinaed '59 Series II. Mike Capozza, Portland, ME, found his multi-colored Series II-A pickup in the Great North Woods town of Patten, ME. Pat Thibodeau, Leeds, ME, and Mike took "People's Choice" honors for the Series class, too.



People's choice winners; Mike Capozza (L), Pat Thibodeau (R)

The real fun at a field event comes with the connection to Land Rover enthusiasts. I know that Rovers North's Mark Letorney, Les Parker, Steven Herr and Dillon Bonk had an equally great time with the *Solihullistas* present that weekend.

Friends with old dogs often succumb to the belief that their faithful rover secretly desires a playmate, an eager, energetic puppy. Much depends on whether an old dog wishes to learn new tricks, whether the elder canine cares to mentor a younger one.

1 thought of this scenario as I brought home my '97 Discovery I SE last April to join my 51-year-old Series II-A. Would the two Rovers get along?

For a few months, the two Land Rovers co-existed peacefully. The QE I, the II-A, continued its role as the work vehicle, towing landscaping gear, boats and utility trailers across this island. The Discovery largely sat, waiting for me to clean up enough to enter it as well as getting all the lamps working prior to qualifying for a state inspection sticker. The two Land Rovers would rest each night in proximity of each other.

Proving that an old dog can teach a new dog new tricks, the D1 developed a starting problem. Turning the key would result in the most mournful sound, like a sad hound dog, and very little starter action. On more than one occasion the smell of electrical wiring simmering permeated the interior. Assuming the worst, I ordered a replacement starter from Rovers North and pondered the next step.

A few years ago, I had replaced a starter on a friend's Range Rover Classic. That required a vivid imagination *[you can't see the starter bolts from above]*, the use of every socket extension I owned, the purchase of unique Allen wrench sockets, long bouts of leaning over the right-side fender, a stiff drink and an appointment with a massage therapist.

As painful memories flooded my soul, I called a local garage to beg time on their lift. Surely the starter would be easier to reach from underneath than above — errr, not really. As the mechanic sought to remove the one bolt that held the ground strap in place, he called out to me, "It's loose!" Huh? A new starter had been

installed only a couple of months earlier — how could it loosen so quickly?

With the starter removed, he tried to screw the bolt back in, but it became bound up about three-quarters of the way. A tap of the threads enabled the replacement bolt (with a standard hex head, a gift from reader Mark Nichols), to tighten up completely — and the current starter



to operate perfectly. Clearly the last starter replacement had been done by feel from above, and a slight cross-thread resulted from it.

Those symptoms and the simple solution are built into today's more complex vehicles; they could only have come from a Series II-A. The QE I lowered its headlights and pleaded the Fifth. Little did I know what schemes it had hatched in retribution.

Over the July 4th weekend, the QE I decided, "Enough!", and went all *The Sopranos* on me. While towing a trailer filled with landscaping gear, it stymied an effort to shift from 2nd to 3rd gear. The "bang-bang" sound startled me and I quickly double-clutched and returned it to second. Trying the shift again only resulted in resistance, so I limped home, emptied the trailer, and parked the Land Rover. With the motor off, I found the shift lever would move within the Il-A's generous H-pattern. However, with the Rover parked on a slight hill, the car would also just roll backwards when in 3rd or 4th gear. Not good!

Nearly two decades ago, the QE I's transmission had required a rebuild. The gear teeth looked thoroughly chewed up and the 3-4 synchro rings had dissolved into the gear oil. While I was in there, it seemed like a good time to replace all the bearings, washers and clutch plates. I'm sure I spent more time cleaning every part in kerosene than I did actually assembling anything, but the end result was a smooth shifting, functional transmission. I pondered tackling the job one more time until Rovers North said they had a rebuilt II-A transmission ready for shipping. I decided to take the easy route out; as we go to press, it's on its way and ready for installation.

Good thing, as it's time for the QE I to get back to work!



Letters to the Editor

Dear Rovers North,

I spotted this Range Rover today while wading through flood waters in Houston. It's one block off Buffalo Bayou. I believe the water did not get up to the doors so I expect it will start right up!

Our house made it by 8 inches, but we were stranded by the water for 8 days before we decided to get out, and all's fine now. Our Discovery II with its 2-inch lift was in our driveway, just above the high-water line, and the nearby Range Rover survived, too.

Mark Rummell Houston, TX

[Mark, thank you for the update. All of us at Rovers North send our best wishes to everyone affected by the hurricanes and attendant flooding -ed.]



Dear Rovers North,

Mr. Winnie, our faithful '66 Series 11-A is still alive and kicking on our farm. If it is not out and about by May, people say. "Hey, where is 'Mr. Winnie' this year?" Rovers North has supplied bits and pieces for many years to keep him up and running.

Walter Cartwright Williamstown, ON

[Walter, we're delighted to be a part of your Land Rover experience with Mr. Winnie. We wish him many more years of farm work -ed.]



Dear Rovers North,

Steven Hyatt, a photographer here in Charleston, SC shot this photo on the street just because...well, because he has a great eye and it is an excellent picture. He then posted it all on Facebook to try to find out more about the Land Rover and its owner. "I parked downtown in Charleston to walk around and take some pictures. and when I rounded the corner, this old Land Rover was sitting parked on King Street. The two Vizslas inside were eagerly running from window to window, soaking up all the attention they were getting as people passed by."

Michael Carnell Charleston, SC

[Michael, great shot indeed! Thanks for sharing it with us -ed.]



Dear Rovers North, Greetings from Columbia. Here's our 1970 Series Il-A.

Miguel Morales Club Clasicos Cali, Columbia

[That's a lovely Land Rover with a very happy boy on the bonnet! - ed.]




Dear Rovers North,

There is a "magic hour" in Los Angeles traffic, usually between 9:15–10:15 am, when everyone drives 35–50 mph, or Series Land Rover speed. I actually overtake people in my Series III.

Pawel Litwinski Los Angeles, CA

[Thompson Smith, Rovers North's Creative Director and a SoCal ex-pat said, "Beautiful photograph (below), now I remember why I left! -ed.] Dear Rovers North, Having just read your most recent publication on a beautiful Indiana day, I'm prompted to write. Firstly, I always enjoy seeing the magazine in the mail, and usually drop everything to do a quick read.



Keep up the good work. Also, prior to my trusty D90 "Nigel" with 374K miles (multiple trips throughout Central, Meso and North America) going in for a chassis-up renovation in December, I wanted to swing thru the Maritime Provinces to visit some archaeological sites and get as far Northeast on the continent as possible. Also, I am planning on stopping by Rovers North for a "tour" and check out the Puma chassis, and find out where all my money has been going since 1994.

Jon R. Haskell Carmel, IN

[Jon, thanks for the compliments and please accept our admiration for your life with your Defender 90! We hope you can stop by Rovers North -ed.]




Series, Defender Rubber Floor Mats





Caria a Land Davis Dubban Flags Mata		E	KT009-1
Series Land Rover Rubber Floor Mats		22	
Series II, III Floor Mat Set, Front Pair, Exmoor	EXT017-1	\$	69.99
Series IIA, III Floor Mat, 109" SW Middle, Genuine	RNB791	\$	130.62
Series IIA, III Floor Mat, 109" SW Middle, ProLine	PLB791	\$	32.50
Series 88" Floor Mat Rear, 47" x 36"-1/16", ProLine	PLB786	\$	46.99
Series Middle Row, Moulded Floor Mats, Exmoor	EXT017-3	\$	69.12
Acoustic Mat, Series, Loadspace, Exmoor	EXT009-1	\$	129.95
Floor Mat 109 Regular Rear	PLB792R	\$	58.99
Floor Mat 109 Rear Station Wagon	PLB792	\$	48.95
Series 109, Loadspace Mat, Exmoor			







Defender Rubber Floor Mats

	Defender Rubber 1 tool Mats			
	Rubber Mat Set Front, Pre 2007, Genuine	.RNN213	\$	98.95
	Rubber Mat Set Front, LT77 & R380 up to 2007, Exmoor	EXT017-2	\$	69.12
	Rubber Mat Set Front Pair, 2007+, Genuine		\$	149.00
	Rubber Mat Set Front Pair, 2012+, Genuine		\$	150.34
	Rubber Mat Set Front Footwell, up to 1998, Genuine	.RNI067	\$	121.92
	RH Front Mat Heavy Duty Insulated, R380, ProLine	.PLF480	\$	74.98
	LH Front Mat Heavy Duty Insulated, R380, ProLine	.PLF481	\$	74.98
	RH Front Mat Heavy Duty Insulated, LT77, ProLine	.PLS830	\$	89.95
	LH Front Mat Heavy Duty Insulated, LT77, ProLine		\$	89.95
	110 SW, Rubber Middle Footwell, Tire Tread Pattern, Genuine		\$	118.88
	110 SW, Rubber Middle Footwell (shown above), Genuine	.RNQ689	\$	90.06
	110 SW, Rubber Middle Footwell (shown above), Genuine	.RNX158	\$	159.00
	Moulded Floor Mat Set, Middle Row, Exmoor	.EXT017-3	\$	69.12
	90 Rear Loadspace Mat, Genuine	.RNF468	\$	234.24
	90 NAS Rear Loadspace Mat, Genuine	.RN1075	\$	269.00
	90 SW non-NAS, Loadspace Mat, Genuine	.RNI061	\$	349.95
	110 SW Loadspace Mat, Genuine	.RND268	\$	271.72
	110 5-Door Hard Top, Loadspace Mat, 2007+, Genuine	.RNQ688	\$	217.54
	110 SW Loadspace Mat, 2007+, Genuine	.RNQ777	\$	219.36
	110 Regular, Loadspace Mat, Exmoor	.EXT009-10	\$	129.00
	Front Insulated One-Piece Molded Floor Mat, V8,			
	300Tdi, & TD5, Black Rubber, Genuine	.RNN717	\$	255.72
	110, Loadspace Protector, Rigid, Genuine	.RNQ691	\$	245.61





Defender RoW Full Length Soft Tops

Designed to fit over standard galvanized hoop sets







Early Style

RNF800

Late NAS Style



Defender 90

EARLY Style Header, 90 Full length w/ side windows

SandEX	KT202-11SAC	\$ 599.95
Black	KT202-14BKC	\$ 649.48
Khaki Green	KT202-9KHC	\$ 599.95
LATE Style Header, 90 Full length w/ side windows		
SandE	KT202-12SAC	\$ 588.79
Black	KT202-15BKC	\$ 649.48
Khaki Green	KT202-10KHC	\$ 588.79

Defender 110			
EARLY Style Header, 110 Full Length w/o side Windows Sand	EXT211-3SAC	Ś	703.50
Black		Š	729.36
Khaki Green		Ś	703.50
LATE Style Header, 110 Full length w/o side windows		_	
Sand	EXT211-4SAC	\$	703.50
Black	EXT211-7BKC	\$	729.36
Khaki Green	EXT211-2KHC	\$	703.50
EARLY Style Header, 110 Full length w/ side windows			
Sand	EXT211-12SAC	\$	729.00
Black	EXT211-15BKC	\$	699.00
Khaki Green	EXT211-10KHC	\$	699.00
LATE Style Header, 110 Full length w/ side windows			
Sand		_	729.00
Black	EXT211-16BKC	\$	699.00
Khaki Green	EXT211-11KHC	\$	699.00
Early Style Header Rail For Canvas Top-Windscreen RoW	RNF799	\$	298.95
Late Style Header Rail For Canvas Top-Windscreen RoW	RNF800	\$	229.00

NAS Style Roll Cage for Early 90s

Turn your RoW Defender into a NAS 90 look alike



Full External Defender 90 RoW Soft Top Roll Cage

Safety Devices 8 point multi-point external/internal bolt-in roll cage is designed for front occupant roll over protection. Existing soft top will require modification where the bar over the front door top connected to the roll bar behind the front seat. This connection needs to pass through the soft top similar to NAS. Supplied as a complete kit with hardware. Finished with Satin black powder coat, unless specified otherwise. FITS: Defender 90 Soft Top RoW (1984-2016). Not designed for NAS soft top. Designed for normal RoW canvas tops, please en-



quire. NOTE: We strongly recommend using black padding RBPUPADC16MMBLK on bars near occupant head areas. Padding lengths can be covered with PREM202 Exmoor Trim padding cover kit. Built to special order by Safety Devices UK. RBL1887SSS \$ 2895.95

-	_000.00
\$	1249.95
\$	1598.00
\$	49.67
\$	49.67
\$	45.90
\$	45.95
	\$ \$ \$ \$

Defender 90 RoW Soft Top 90 Full Soft Top w/ side and rear windows, black

Designed to fit Safety Devices









Bimini Black Canvas	EXT206-6BKC	\$ 208.32
Bimini Sand Canvas	EXT206-3SAC	\$ 208.32





Defender 90 RoW Bimini Tops



Defender RoW Front Hoop Set for Bimini or Canvas Cab Tops

Soft top frame kit for use with open bimini, or canvas cab top that cover the front seat area. Hot dipped galvanized finish. Does not include door seals. Will accept one piece, or sectioned door seals. Made in the UK by Exmoor Trim.

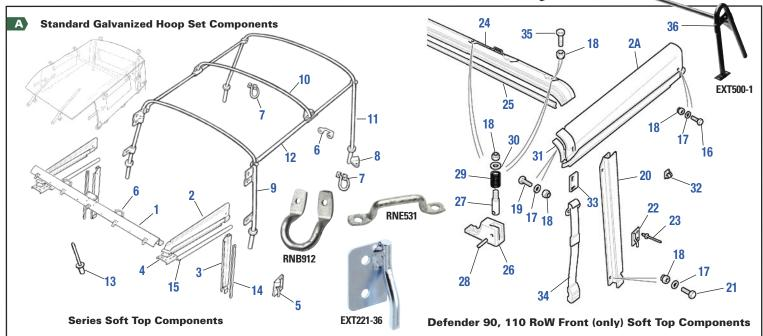


EXT220-13

FITS: Defender 90 and 110 RoW models except 110 Crew Cab and 110 Station Wagon. NOTE: For one piece doors seals use RNI444 and RNI445, or PLI444 and PLI445. For sectioned door seals use Top seal PLC120. Door top front seal PLC119 and Door top back seal PLC121. For seal Rivet use RNC690 or PLC690.

Exmoor Hoop Set Bimini Top DefenderEXT220-12	\$ 459.00
Front Hoop Set Defender Bimini or Canvas CabEXT220-13	\$ 580.67

Series, Defender-Hoop Sets, Soft Tops



Δ	Series Standard Galvanized Hoop Set Cor	nponents	
	Windscreen Bracket, ProLine	-	139.00
	Drain Channel Door Top, Series, LH, ProLine		\$ 97.50
	Drain Channel Door Top, Series, RH, ProLine		\$ 97.50
2A.	Drain Channel Door Top, Defender, RH, Genuine		\$ 152.20
	Drain Channel Door Top, Defender, LH, Genuine		\$ 171.29
3.	Drain Channel Series, Door Post, RH, Genuine		\$ 44.10
	Drain Channel Series, Door Post, RH, ProLine	PLE327	\$ 33.90
	Drain Channel Series, Door Post, LH, Genuine	RNE328	\$ 44.10
	Drain Channel Series, Door Post, LH, ProLine	PLE328	\$ 34.49
4.	Corner Bracket, RH	PLB740	\$ 11.39
	Corner Bracket, LH	PLB741	\$ 11.39
5.	Corner Bracket, LH	RNB737	\$ 40.66
	Front Tie Down, RH, Exmoor	EXT221-36	\$ 6.99
	Front Tie Down, LH	RNB738	\$ 40.66
	Front Tie Down, LH, Exmoor	EXT221-35	\$ 6.99
6.	Tie Down Staple	RNE531	\$ 4.39
7.	Tie Down Rear	RNB912	\$ 4.91
8.	Tie Down Rear EXT221-36	RNB692	\$ 12.05
9.	Front Hoop, 88" & 109", Defender, Genuine	RNB732	\$ P0A
	Front Hoop, 88" & 109", Defender, ProLine	PLB732	\$ 94.50
10.	Middle Hoop, 88", Genuine	RNB734	\$ 87.52
	Middle Hoop, 88", ProLine	PLB734	\$ 72.75
11.	Rear Hoop, 88" & 109", Genuine	RNB733	\$ 167.06
	Rear Hoop, 88" & 109", ProLine	PLB733	\$ 79.99
12.	Tie Tube, 88", ProLine	PLB735	\$ 57.57
13.	Pop Rivet for Hoop Set, Genuine	RNC690	\$ 0.69
	Pop Rivet for Hoop Set, ProLine	PLC690	\$ 0.38
14.	Door Seal Top Back, Genuine	RNC121	\$ 17.32
	Door Seal Top Back, ProLine	PLC121	\$ 17.95
15.	Door Seal Top	RNC120	\$ 19.51
_		_	
	efender RoW Standard Galvanized Hoop Se		
	Bolt , M6 X 20mm		\$ 1.05
	Plain Washer		\$ 2.19
	Nyloc Nut	KNF731	\$ 1.59

Door Sear top back, I toline Lorzi	φ	17.33
15. Door Seal Top	\$	19.51
Defender RoW Standard Galvanized Hoop Set Comp	one	ents
16. Bolt , M6 X 20mm RND909	\$	1.05
17. Plain WasherRNS733	\$	2.19
18. Nyloc NutRNF731	\$	1.59
19. Bolt M6 X 16mm RNF533	\$	2.30
20. Drain Channel RH Side, GenuineRNE327	\$	44.10
Drain Channel RH Side, ProLinePLE327	\$	33.90
Drain Channel LH Side, GenuineRNE328	\$	44.10
Drain Channel LH Side, ProLinePLE328	\$	34.49
21. Bolt M6 X 16mmRNF533	\$	2.30

	DNDTOT		
22. Forward Tie Down RH, Genuine		\$ 40.66	
Forward Tie Down LH, Genuine	RNB738	\$ 40.66	
23. Pop Rivet, Genuine	RNC690	\$ 0.69	
Pop Rivet, ProLine	PLC690	\$ 0.38	
24. Header Rail Canvas Top, Early Style (V)AA224094	RNF799	\$ 298.95	
Header Rail Defender, Late NAS Style	RNF800	\$ 229.00	
25. Seal Windscreen/Header Canvas TopTop	RNF801	\$ 73.25	
26. Handle Windscreen Fixing Canvas Top	RNF802	\$ 17.18	
27. Spindle-Hood Ret	RNF803	\$ 7.94	
28. Spring Pin Canvas Header Rail	RNF804	\$ 0.66	
29. Spring Windscreen Header Rail Fixing	RNF805	\$ 2.45	
30. Plain Washer M6	RNF420	\$ 1.56	
31. Seal	RNF806	\$ 3.32	
32. Hook Cavas Top-Drain Channel	RNF807	\$ 2.61	
33. Seal Top Drain Channel to Hoodstick	RNF808	\$ 10.25	
34. Strap-Hood Khaki Green	RNF809	\$ 35.02	
Strap-Hood Matte Sand		\$ 79.80	
35. Screw M6 X 25mm	RNH284	\$ 0.51	
36. Soft Top Front Seatbelt Bar, Series, Defender	EXT500-1	\$ 256.28	3





Complete Standard Galvanized Hoop Sets

Complete Hoop Sets are galvanized and include all hardware, e.	kcludes doo	r s	eals.
Series 88" 3/4 Length Hoop Set	EXT262-3	\$	598.95
Series 88" Full Length Hoop Set	EXT262-1	\$	724.49
Series 109" 3/4 Length Hoop Set	EXT262-4	\$	666.66
Series 109" Full Length Hoop Set	EXT262-2	\$	789.37
Defender 90 3/4 Length Hoop Set, Cab Fit	EXT220-5	\$	589.00
Defender 90 3/4 Length Hoop Set, Body Fit	EXT220-6	\$	599.00
Defender 90 Full Length Hoop Set	EXT220-1	\$	798.67
Defender 90 Full Length Hoop Set, Td5/Td4	EXT220-2	\$	798.67
Defender 110 3/4 Length Hoop Set, Cab Fit	EXT220-7	\$	599.00
Defender 110 3/4 Length Hoop Set, Body Fit	EXT220-8	\$	689.00
Defender 110 Crew Cab Hoop Set	EXT220-9	\$	529.00
Defender 110 Full Length Hoop Set	EXT220-3	\$	815.84
Defender 110 Full Length Hoop Set, Td5/Td4	EXT220-4	\$	815.84
Defender 110 High Capacity Hoop Set	EXT220-10	\$	799.00
Defender 130 High Canacity Hoon Set	FXT220-11	\$	799 00

Series Land Rover Soft Tops





Series II, IIA, III Canvas Soft Tops **Exmoor Trim Deep Weave** Waterproofed Canvas Tops.

Our most popular cost effective replacement canvas top.

ropidodinone dunido top.	
Series II, IIA, III 88" Full Canvas	
88" Full Canvas with Side Windows, BlackPLB753	\$ 599.00
88" Full Canvas with Side Windows, SandPLB752	\$ 599.00
88" Full Canvas with Side Windows, Khaki GreenPLB754	\$ 579.00
88" Full Canvas without Side Windows, SandPLB748	\$ 579.00
88" Full Canvas without Side Windows, GreenPLB750	\$ 579.00
Series II, IIA, III 109" Full Canvas	
109" Full Canvas with Side Windows, SandPLB761	\$ 699.00
109" Full Canvas with Side Windows, Khaki GreenPLB763	\$ 689.00
109" Full Canvas without Side Windows, SandPLB756	\$ 695.17
109" Full Canvas without Side Windows, Khaki GreenPLB758	\$ 695.17
Load Curtain, Series and Defender, SandEX5265	\$ 164.50
Load Curtain, Series and Defender, Khaki GreenEX5264	\$ 164.50
Series II, IIA, III 88" 3/4 Canvas	
88" 3/4 Canvas with Side Windows. BlackEX3754	\$ 499.00
88" 3/4 Canvas with Side Windows, SandPLF579	\$ 579.00
88" 3/4 Canvas with Side Windows, Khaki GreenPLB781	\$ 579.00
88" 3/4 Canvas without Side Windows, SandPLB775	\$ 499.00
88" 3/4 Canvas without Side Windows, Khaki GreenPLB778	\$ 448.48
Series II, IIA, III 109" 3/4 Canvas	
109" 3/4 Canvas with Side Windows, SandPLB771	\$ 599.00
109" 3/4 Canvas with Side Windows, Khaki GreenPLB773	\$ 599.00
109" 3/4 Canvas without Side Windows, SandPLB767	\$ 590.00

109" 3/4 Canvas without Side Windows, Khaki GreenPLB769 \$ 568.00



EXT240-2SAC

Fume Load Curtain for Series & Defender

Installs behind front seats. It is also known as a fume curtain. Requires 2 tie-down loops/staples and 4 pop-rivets if your vehicle lacks these on the bulkhead; used to secure the tension straps. Made to order, we will email you with an ETA. Fits Full Canvas Tops Only.

Fume Load Curtain with Window, Series & Defender, SandEX5265	Ś	164.50
Load Curtain, Series and Defender, Khaki GreenEX5264	Ś	164.50
Tie Down Canvas Top Strap, GenuineRNE531	Š	4.39
Staple Rear Body and Windscreen, ExmoorEXT263-22	Ś	2.70



Bimini Hoods

88/109" Bimini Khaki Canvas ..EXT253-1KHC \$ 199.00 88/109" Bimini Sand Canvas ... EXT253-2SAC \$ 219.00 88/109" Bimini Black Canvas .. EXT253-4BKC \$ 199.00



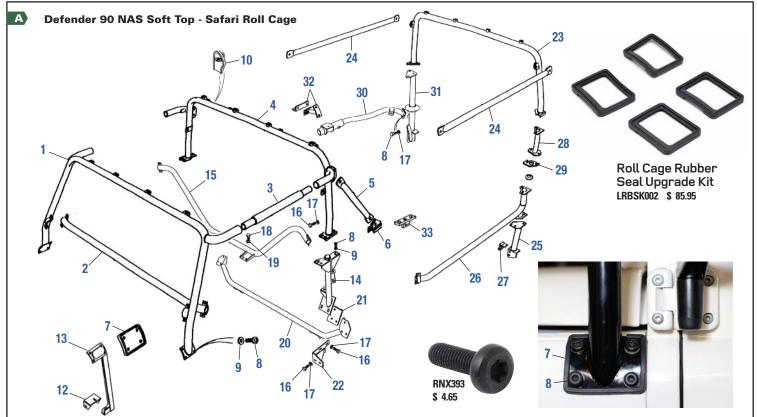






Bimini Hoop Set, 88, 109" EXT262-5 \$ 459.00

Defender 90 NAS roll cage parts, NAS 90 Soft Tops



			_	
A	Defender 90 NAS Soft Top - Safari Roll Cage	Parts		
1.	Hoop Windscreen, 90 NAS Soft Top, Genuine	RNQ522	\$	1842.86
	Hoop Windscreen, 90 NAS Soft Top, up to SA955971, ProLine	PLQ522	\$	789.95
	Hoop Windscreen, 90 NAS Soft Top, from SA955972, ProLine	PLQ523	\$	789.95
	Hoop Windscreen, 90 NAS SW, Genuine	RNQ623	\$2	2579.96
2.	Rail Windscreen Lower, 90 NAS Soft Top & SW, Genuine	RNQ624	\$	604.84
	Rail Windscreen Lower, 90 NAS Soft Top, ProLine	PLQ624	\$	239.95
3.	Rail Bar Longitudinal, 90 NAS Soft Top, ProLine	PLQ524	\$	169.95
	Rail Bar Longitudinal, RH, 90 NAS SW, Genuine	RNQ625	\$	647.01
	Rail Bar Longitudinal, RH, 90 NAS SW, ProLine	PLQ625	\$	259.95
	Rail Bar Longitudinal, LH, 90 NAS SW, Genuine	RNQ626	\$	647.01
	Rail Bar Longitudinal, LH, 90 NAS SW, ProLine	PLQ626	\$	259.95
4.	Hoop Intermediate, 90 NAS Station Wagon, Genuine	RNX388	\$	1855.00
5.	Tie-Bar, 90 NAS Soft Top, up to SA955971, Genuine	RNX389	\$	P0A
6.	Bracket, Capping, RH, 90 NAS Soft Top, up to SA955971, Genuine	.RNX390	\$	58.40
	Bracket, Capping, LH, 90 NAS Soft Top, up to SA955971, Genuine	RNX391	\$	POA
7.	Seal, Roll Cage Body, 90 NAS, Genuine	RNX392	\$	8.76
	Roll Cage Rubber Seal Upgrade Kit, 90 NAS (Includes: 2 x Front	t		
	Wing Seals-mount in between the front underwing mounting and	d		
	the lower part of the roll cage front leg, for Soft Top. 2 x Front Sea	als		
	- mount between the upper cantrail and roof skin, for SW)	LRBSK002	\$	85.95
8.	Torque Screw, M10 x 25mm, Genuine	RNX393	\$	4.65
9.	Fibre Washer, Genuine	RNX394	\$	P0A
10.	Plug, Blanking, RH, Genuine	RNX395	\$	224.01
	Plug, Blanking, LH, Genuine	RNX396	\$	187.02
11.	Bracket, RH, Windscreen to Rollcage, Genuine (not shown)	RNX397	\$	20.20
	Bracket, LH, Windscreen to Rollcage, Genuine (not shown)	RNX398	\$	P0A
12.	Bracket, Saddle, RH, ProLine	PLB338	\$	34.95
	Bracket, Saddle, LH, ProLine	PLB423	\$	34.95
13.	Bracket, Front Wing, RH, up to SA955971, ProLine	PLQ546	\$	99.50
	Bracket, Front Wing, LH up to SA955971, ProLine	PLQ545	\$	99.50
	Bracket, Front Wing, RH from SA955972, ProLine	PLQ547	\$	209.95
	Bracket, Front Wing, LH from SA955972, ProLine	PLQ548	\$	209.95
14.	Support Bracket	RNX399	\$	P0A
15.	Inner Cross Tube, 90 NAS Soft Top, Genuine	RNX403	\$	716.96
	Inner Cross Tube, 90 NAS SW, Genuine	RNX404	\$	808.66

	a 4.03			
16.	Screw, Cross Tube to Hoop	RNH059	\$	1.70
17.	Plain Washer, M10, Genuine	RNF416	\$	1.36
18.	Screw, Cross Tube to Floor, 90 NAS Soft Top, Genuine	RNX405	\$	P0A
19.	Plain Washer, Genuine	RNQ327	\$	1.59
20.	Underbody Cross Tube, 90 NAS, Genuine	RNQ659	\$	828.28
	Underbody Cross Tube, 90 NAS, ProLine	PLQ659	\$	359.95
	Seal, Roll Cage, Underbody Mount, Genuine		\$	5.42
22 .	Bracket Cross Tube RH, ProLine	PLQ649	\$	49.67
	Bracket Cross Tube LH, ProLine	PLQ648	\$	49.67
	Bracket Cross Tube RH, Galvanized to fit Rovers North RNS365	RNS355		
	Galvanized Chassis, ProLine	PLQ649A	\$	45.90
	Bracket Cross Tube LH, Galvanized to fit Rovers North RNS365,	RNS355		
	Galvanized Chassis, ProLine	PLQ648A	\$	45.95
23.	Rear Hoop, 90 NAS Soft Top, Genuine	RNX407	\$	POA
	Cantrail, Rear-Middle, ProLine		\$	POA
25.	Support, RH Lower Corner, up to RA938867, ProLine		\$	259.95
	Support, LH Lower Corner, up to RA938867, ProLine		-	259.95
	Support, RH Lower Corner, from RA938868, ProLine			249.95
	Support, LH Lower Corner, from RA938868, ProLine	PLQ521	\$	249.95
26.	Rail, Side Seatbelt, RH, up to RA938689, Genuine		\$	969.37
	Rail, Side Seatbelt, LH, up to RA938689, Genuine		_	969.37
	Spacer Twin Tube Rear, Genuine			129.46
28.	Support Assembly, RH Wheel Arch Capping, ProLine		-	269.95
	Support Assembly, LH Wheel Arch Capping, ProLine	PLB452	_	269.95
29.	Shim , 1mm		\$	
	Shim, 2mm		\$	
	Shim, 8mm		\$	
30.	Siderail, RH Rear Roll Cage SW, GenuineSiderail, LH Rear Roll Cage SW, Genuine	PLX415	_	169.95
	Siderail, LH Rear Roll Cage SW, Genuine	RNX416	_	531.05
	Siderail, LH Rear Roll Cage SW, ProLine	PLX416	\$	169.95
31.	Vertical Support RH Rear, 90 NAS SW, Genuine	PLX417	_	139.95
	Vertical Support LH Rear, 90 NAS SW, Genuine	RNX418	\$	168.73
	Bracket Interior Roll Cage, 90 NAS SW, Genuine		_	309.12
33.	Bracket Capping RH, 90 NAS SW, Genuine	RNX420	_	27.13
	Bracket Capping LH, 90 NAS SW, Genuine	RNX421	_	168.97
	Roll Cage Padding, Safety Devices RBPUPADC1	6MMBLK	\$	49.95

Defender 90 NAS Soft Tops NAS-North American Specification





Constructed with superior quality fabric that will not fade, shrink or crack like the original. Year after year this top will look as good as the day you first put it on. Superior features include: weather secure door seals, heavy duty zippers & large HD Permaclear windows for improved visibility. An awesome fit on your existing belt rail system, this top ends the headaches of stretching and prying and keeps you dry and happy when the weather is foul. Includes three zip out windows, protective carrying pack and instructions. Made in the USA. To determine your current style, visit our website.

1994 - '97 Defender 90 Soft Top, Non-Sleeved Style, Black	RNA90ST01 \$	2299.00
1994 - '97 Defender 90 Soft Top, Non-Sleeved Style, Sand	RNA90ST01S \$	2299.00
1994 - '97 Defender 90 Soft Top, Sleeved Style, Black	RNA90ST02 \$	2299.00
1994 - '97 Defender 90 Soft Top, Sleeved Style, Sand	RNA90ST02S \$	2299.00
1994 Defender 90 Belt Rail Kit*	RNE245 \$	169.00
1994 Defender 90 Tailgate Bar Kit*	RNE246 \$	98.50

^{*} The 1994 Defender 90 Soft Top is equipped from the factory with snaps and requires a belt rail and tailgate bar kit to be installed to use this top. 1995 and 1997 Defender 90 Soft top models do not require this kit.

Defender 90 NAS Bimini Top



Defender 90 NAS Surrey Top



Defender 90 NAS Soft Top - Bimini Half Style, Genuine..... \$ 149.00 Defender 90 NAS Soft Top - Surrey Style..... \$ 349.00





Defender 90 NAS roll bar cover vehicle kit

New padded foam covers for your NAS roll bar. Easily installed and easily cleaned. Adds an extra layer of comfort and looks great too. EXTPREM202-12 \$ 299.00





Kahn 20x9" Mondial

20" x 9", finished in volcanic black, direct fit original nuts. Fits: Defender 2003 on, uses 47mm hubcaps, see page 51.

20" Volcanic Black COS20712 \$ 639.00



Kahn 18x8" Defend 1983

18" x 8", finished in silver and matte black, 265/65R18 Tires, direct fit original nuts. Fits: Defender, uses 47mm hubcaps, see page 51. 18" Matte Black COS18712 \$ 579.00



Kahn 16x8" Defend 1948

16" x 8", finished in matte black. 265/75/R16 tires,



16" x 9", finished in matte black, steel deep dish. Fits Defender MY2000 on. COS16715 \$ 324.99

direct fit original nuts. Fits: Defender, uses 47mm hubcaps, see page 51. 16" Satin Black COS16712 \$ 479.00



Michelin XZL 7.50 x 16 Tires


Tougher than nails and Afghanistan shale, these classic off-roaders are the tire of choice serving on British Military Land Rovers in the most arduous terrain known. Many experts consider the XZL one of the strongest off-road and desert tires available today. Featuring tough steel belted side walls with multiple steel belted tread that still deliver Michelin quality ride and handling, even while fully laden. Our direct access allows us to offer these tires at prices no one can beat. Released in limited quantities by Michelin, this Land Rover tire is truly designed to handle the worst roads in the world. Fits: Series II-III, Defender. Note: For improved performance and tire life while unladen run 28-32 psi in short wheel base models (88,90) and 32 -35 psi in long wheel base models (109,110,127,130).



















70mm diameter

Genuine Land Rover Hub Caps



٠.	Cap wheel Center Discovery IIIIIV/03	Ģ	03.33
2.	Centre Cap, Alloy Wheel Bright Black		
	'99-04 Discovery II, Freelander, '95 on RR P38A, '05-09 LR3		
	2010 on LR4, 2006 on RR Sport, Evoque RNQ170	\$	19.37
3.	Cap Wheel Center Jeweled for 18" Wheel Discovery II,		
	Range Rover P38A, LR2, LR3, L320 & L322RNH669	\$	11.95
4.	Cap, Wheel Center Pewter Discovery I & Tomb Raider		
	Edition DefenderRNH675	\$	10.95
5.	Cap, Quick Silver RRC, Disco I & DefenderRNH673	\$	10.42
6.	Cap, Silver Sparkle Defender & Discovery IRNC875	\$	12.69

	Cap, Polished Green/Silver, Defender, LR4, '07 on .RNS865	
3.	Cap, Polished Green/GoldRNS864	\$ 19.95
9.	Cap, Satin Aluminum, DefenderRNX227	\$ 14.90
10.	Cap, Range Rover ClassicRND702	\$ 14.50

ioi oup, iiiiigo iioroi oiuo	•••			,	
Hub Caps for		PLASES	DI Voca	PAIVO24	PLEAGE
Steel Wheels		PLA953	PLX021	RNX021	PLE186
GenuineRNX021	\$	6.95			
ProLinePLX021	\$	1.95 Def	ender, ProL	inePLE186	5 \$ 2.95
Defender Convinc DNE196	¢	9.05 Ser	ies II IIA II	Ι ΡΙΔ95	3 \$ 259

Lug Nuts for Alloy Wheels PLX043B

Defender, Discovery I,		
RRC Stainless, Genuine	RNX043	\$ 21.14
Defender, Discovery I, RRC, Stainless, ProLine	PLX043	\$ 9.50
Defender, Discovery I, RRC, Black, ProLine	PLX043B	\$ 13.95
Locking Wheel Nuts, Alloy Wheels, Genuine	RNW219	\$ 201.28
Cover, Locking Wheel Nuts, Genuine	RND706	\$ 4.99
Discovery II, RRP38A Stainless capped wheel nut, Genuine	RNH565	\$ 12.95
Discovery II, RRP38A Stainless capped wheel nut, ProLine	PLH565	\$ 5.00
LR4 Lug Nut Alloy Wheel 2008 on, Genuine	RNQ526	\$ 12.98
LR4 Lug Nut Alloy Wheel 2008 on, ProLine	PLQ526	\$ 6.99

Lug Nuts for Steel Wheels

Series III, Defender, Discovery I,



Steel Wheels



Vented Steel Wheel 16" x 6.5", 2-3/4" offset, Black. Fits: Defender, Discovery I, RRC Genuine RNW216 \$ 147.50 ea ProLine PLW216 \$ 99.50 ea



Vented Steel Wheel 16" x 6.5", 2-3/4" offset, White. Fits: Defender, Discovery I, RRC **ProLine White** PLW216W \$ 109.50 ea



Modular HD Steel Wheel Black, fits 16" tubeless tires up to 285/75. Fits: Defender, Discovery I, RRC 16" x 7" RNA5003 \$ 89.99 ea 16" x 8" RNA5008 \$ 99.95 ea



Vented HD Steel Wheel Satin black, fits 16" tubless tires up to 285/75. Includes 5 steel lug nuts. Fits: Discovery II, Range Rover P38A 16" x 8" RNA5004 \$ 98.00 ea



Series Wheel 16" x 5.5" 1-7/8" offset, black. Fits: Series II, IIA, III Genuine RNC880 \$ 144.08 ea ProLine PLC880 \$ 98.95 ea



L	retender Alloy Wheels		
1.	Tornado Road Wheel Sparkle Silver	RNW211	\$ 461.94
2.	Dual Finish Five-Spoke Alloy, 7Jx16, Set of 4		
	(does not include center caps)	RNS863-4	\$ 1499.95
	Dual Finish Five-Spoke Alloy, 7Jx16, Set of 5		
	(does not include center caps)	RNS863-5	\$ 1899.95
	Centre Cap, Green & Gold Logo	RNS864	\$ 19.95
	Centre Cap, Green & Silver Logo	RNS865	\$ 19.55






3.	Boost 5-Spoke Alloy , 7Jx16, Set of 4 (includes center caps) Boost, 5-Spoke Alloy, 7Jx16, Set of 5 (includes center caps) Centre Cap, Silver Sparkle Logo, Defender, Discovery I	RNS862-5	
4.	Sawtooth Style Alloy Wheel, Black, 7Jx16, Set of 4	PLS842-4	\$ 869.00
	Sawtooth Style Alloy Wheel, Black, 7Jx16, Set of 5	PLS842-5	\$ 1089.00
	Sawtooth Style Alloy Wheel, Black, 7Jx16 each, ProLine	PLS842	\$ 238.99
	Sawtooth Style Alloy Wheel, Black, 7Jx18, each, ProLine	PLS842-18	\$ 299.00







Lamp Guard Set Rear NAS Defender

ProLine NAS rear right and left lamp guard set feature .876 mm thick solid steel bars that are hot dipped galvanized and powder coated Satin black for a durable corrosion free life protecting your tail lamps. Suitable for both square and round style NAS lamp assemblies. Includes stainless steel mounting hardware. Made in the UK. PLF305 \$ 179.00



Camel Trophy Brush Bar

1. Camel Trophy Brush Bar includes fixed mesh lamp guards, limb riser brackets, 2 top bar lamp mounts and winch protection bar. Black nylon coated. Compatible with RNA110 and RNA2109.....RNA011 \$ 789.95

Rovers North Camel Trophy Style Winch Bumper

2. This heavy duty winch bumper is built for Superwinch Husky 8,500 or 10,000 lb winches. Each bumper is hot dipped galvanized then powder coated in matte black to ensure a corrosion resistant life in the most abusive conditions. Features 2 top mounted recovery loops, 2 bottom mounted jack receivers and includes two mounting points for Tow Jaw (RNF408). Compatible with Rovers North skid plates.....RNA110 \$ 1139.00

Winch Bumper for Warn XD9000 by Mantec for Defender with and w/o AC

- 3. **Defender 90/110 NAS**, 90/110 with or w/o AC......RNA7403
- 4. Front Bumper End Cap Fits Defender front bumper all models \$ 30.76 and HD winch bumpers (RNA110, RNA7403.....RNS523 Fastener Bumper End Cap DefenderRNS524 2.01 End Cap Kit incl. 2 w/fasteners, Genuine.....RNK8621 89.95



Tubular Winch Bumper

6. Tubular Winch Bumper mounts higher and tighter for improved approach angle. Built from tubular powder coated steel for superior strength without excessive weight. Designed for Warn XD9000 low profile winch, features built-in jack points and light mounts. Requires grille modification on Defenders with stick-out

Rovers North Winch Bumper w/LED Lights

7. Rovers North Winch Bumper w/LED Lights is constructed for demanding off-road use. Features easy winch access, dual recovery ports for either jack adaptor, or swivel shackle (RNASRP), compatible with Rovers North skid plates. Designed for wide range of winches using the common Warn 9 bolt pattern. Each bumper is hot dip galvanized then powder coated in a satin black finish. 2 adjustable LED running lights are included with bumper RNA2109 \$ 499.00





Hella 500 Light Kit

The rigid construction of the Hella 500 provides durability for encounters with even the most rugged terrain and provides excellent visibility on and off-road. Two lights in a kit, includes wiring. Recommended use: above the bumper. 6 3/8" dia.

		,	
Hella 500 Driving Lamp Kit	RNC681	\$	72.89
Hella 500 Clear Fog Lamp Kit	RNC682	\$	84.59
Hella Rallye 500 Black Magic Kit.	RNA5805	\$	129.95
Hella 500 Stone Sheild	RNC699	\$	9.50
Hella 500 Clear Cover	RNC701	\$	19.95





RNC680

Hella 700FF Driving Light Kit

These driving lights are ideal for rural, night and off-road driving. Light-weight design with impact-resistant reinforced ABS Housing. Hella 700FF driving light kit offers brilliant and bright H3 12 volt 55 watt bulbs and aluminum vapor-coated reflector for a long range optimum driving experience. The 7.25" light is ideal for off-road activity or rural/night driving. 13% larger than the Hella 500 Series lamps. Kit Includes: 2 Halogen Driving Beam Lamps, 2 Stone Shields, 2 H3 12V/55W Bulbs, Complete Plug and Play Wiring Harness, Illuminated Switch, Relay, and Step-by-Step Mounting Instructions. 010032801 \$ 74.95

Hella Rallye 1000 Black Magic Light Kit

New black optics technology creates a wild, all black look. All black when "off" — a brilliant, enhanced-focus beam when "on". Includes wiring harness. Recommended use: above the bumper, brush guards and roof racks. 7 3/8" dia. Off-road use only.



Hella Rallye 1000 Black Magic Kit...RNC680 \$ 269.95 Hella Rallye 1000 Stone Shield.....RNC705 \$ 19.95

Hella Rallye 1000 Clear Cover..... ..RNC698 \$ 21.95 Replacement Hella Bulb H2 55w.....RND266 \$ Replacement Hella Bulb H2 100w (off-road,

relay required)*RNH334 \$ 7.30



Hella Rallye 4000 Driving Kit



RNK4807 \$ 309.95



Hella Vision Plus High Performance Headlamp

RNC673 \$ 46.99

357105012 Hella LED Worklamps

Hella ValueFit LED Worklamps offer compact design, 14 to 16 LEDs, Color Temp 6500k, Voltage 9-33VDC, Current draw: 2.08A @ 12V, and Luminous Flux: 2000lm. Sold Each.

357106002

Round 14 LED, Close Range357105002 \$ 39.95 ea Round 14 LED, Long Range357105012 \$ 39.95 ea Round 9 LED, ValueFit......357101002 \$ 28.50 ea Square 16 LED, Long Range357106002 \$ 39.95 ea









Years of driving overland have taught us the best winch bumpers are strong yet compact, with practical features that allow for safe and efficient winch recovery in the most arduous conditions. This is our favorite winch bumper for Discovery II.

Wrap around construction for demanding off-road use without being too heavy.

Offers excellent protection, but will still bend before your chassis. An important feature often overlooked in the all too over weight bumper scene. Features improved approach angle, easy winch access, dual recovery ports for either jack adaptor, or swivel shackle (RNASRP).

Includes cut-outs for headlamp washers. Designed for a wide range of winches using the common Warn 9 bolt pattern. To ensure it stays good looking year after year without any rust, each bumper is first etched, then hot dipped galvanized before its final satin black powder coat finish is applied. 2 adjustable LED lights are included with bumper. Made in the UK for Rovers North. Discovery II Winch Bumper w/LED lights by Rovers North RNA2106 \$ 599.00

Rovers North Expedition Shovel This off-road shovel is best used for digging and excavating

small trenches. Built with a pointed blade at a shallow angle for better penetration and easier digging underneath stuck vehicles. Best for loose earth, mud, sand, gravel, and packed snow. These shovels are hot-pressed from pre-cut sheets of hot rolled heavy gauge Carbon Steel. Integrated foot treads provide better grip, increased comfort and protection to the user's feet. Color may vary. RNA691 \$ 48.50

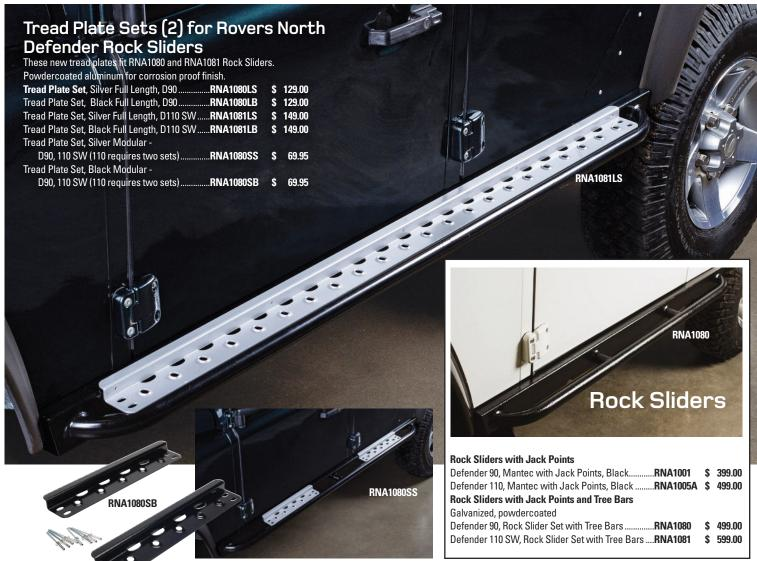
Wing Top Shovel Mount Kit for Defender, Series

Everything needed to mount your Expedition shovel to the wing-top of your Series or Defender Land Rover. Kit includes all brackets, pads, straps and hardware. Does not require wing top protectors. Kit does not include shovel. **RNA691MK \$ 54.50**











Defender Side Runners

Defender 90 Tubular Side Step, Pair, Black, GenuineRNB066	\$ 627.80
Defender 90 Tubular Side Step Pair, Black, ProLinePLB066	\$ 359.00
Defender 110 Station Wagon, Side Step, Pair BlackRNB069	\$ 739.57
Plastic End Caps for RNB066, RNB069, pairRNA066	\$ 10.95





Defender Folding Rear Step

Rear Folding Step Kit, Defender, GenuineRNF368	\$ 189.95
Rear Folding Step Kit, Defender, ProLinePLF368	\$ 69.95
Rubber Mat For Rear Folding Step, Defender, GenuineRNE302	\$ 41.70



Will work with any vehicle with a class III receiver.

Requires RNA082 for installation.......RNA138 \$ 29.9

Receiver Hitch Adaptor for Tow Jaw





Defender Folding Side Steps

Side Folding Step Kit, Defender, Genuine	RNF367	\$ 189.95
Side Folding Step Kit, Defender, ProLine	PLF367	\$ 79.95
Side Folding Step Defender 2007+, Genuine	RNJ846	\$ 252.72
Replacement Rubber Pad For Side Step ('07+ as well), Genuine	RNE300	\$ 39.95





Red right hand and left hand rear side marker lamp set. Does not include bulbs or bulb holders. Fits: Defender 90 NAS 1995 & '97, RH & LH Rear

Discovery I 1994-'99, RH & LH Rear, Genuine	\$ 129.16
Bulb All Models 90, 110, GenuineRNE672	\$ 3.01
Bulb 12V 3W Side Marker, GenuineRNI222	\$ 1.52

Rear Side Marker Lamp NAS Defender 90 1995 & '97

Red Rear Side Marker Lamp, LH Rear, ProLine, eachPLE757 Red Rear Side Marker Lamp, RH Rear, ProLine, each. .PLE773 \$

PLE757

Front Side Marker Lamps, Discovery/

Defender 90 NAS 1995 & '97, LH front, Discovery I 1994-'99 RH front, Amber Side Marker Lamp, ProLine.......

.RNE672 \$.RNI222 \$



1993-'94

These new LEDs side marker lights are rated 12V with 3 diodes, weatherproof and FMVSS 108, CMVSS108, DOT SAE J592e standards compliant. Super upgrade that draws

less current, allowing more power for other vehicle requirements.

LED Lamp Assy. Amber Side Marker Front, Defender '93, 94PLC848LED \$ 27.95 LED Lamp Assy. Red Side Marker Rear, Defender '93, 94PLC849LED \$ 27.95

PLE763 NAS Defender 90 1995 & '97 .PLE763 9 95 .PLE754 LH front, Amber Side Marker Lamp, ProLine \$ 12.95 Bulb All Models 90, 110, Genuine 3.01 Bulb 12V 3W Side Marker, Genuine





Rear Lamp Assembly Parts NAS Defender 90/110 '93-94 LH Rear Tail Lamp Assembly, Stop/Tail,

Indicator and Reverse. Aftermarket harness is NOT a direct plug and play. Fits: 1993 NAS

Defender 110, 1994 NAS Defender 90, ProLine.. Lens, Stop / Tail Defender '93-94 NAS Square Type, ProLinePLF392 Lens, Rear Directional Defender '93-94 NAS Square Typ, ProLine..PLF393 Lens, Reverse Clear, Defender '93-94 NAS Square Type, ProLine....PLF394

PLF394

189.95 12.99 10 99 10.99

Defender '93-94 NAS, ProLine PLC852 \$ 26.24

NAS DEFENDER Style LED Clear and Color Vehicle Lamp Kits

- 100% Waterproof Easy to Install Super Bright for Increased Visibility
- Low Energy Consumption, Long 100,000+ Hour Life





Kits PLK290, PLK292 include: 2 parking lamps, 2.75" dia., 4 directional lamp 4" dia., 2 Stop / tail lamp 4" dia., 1 Reverse lamp 4" dia., 1 Plate lamp, 7 NAS plinths and 1 Smart load set. FITS: Defender 1984 - 2015 all models. Kits PLK291, PLK293 include: fog guard, 4" dia. lamp and plinth.

January . And the control of the con	
NAS LED Clear Lamp Kit w/o Rear Fog GuardPLK290	\$ 399.99
NAS LED Clear Lamp Kit with Rear Fog GuardPLK291	\$ 439.00
NAS LED Color Lamp Kit w/o Rear Fog GuardPLK292	\$ 399.99
NAS LED Color Lamp Kit with Rear Fog Guard	\$ 439.00



LED Lamps for Series & DEFENDER

Standard size 2.75" lamps as fitted to Series and Defender.

- 100% Waterproof Easy to Install Super Bright for Increased Visibility
- Low Energy Consumption, Long 100,000+ Hour Life

Lamp Assembly Front Parking LED ClearLED6085	\$	29.95
Lamp Assembly Front Directional LED Clear/AmberLED6489	\$	29.95
Lamp Assembly Rear Directional LED Clear/AmberLED6186	\$	29.99
Lamp Assembly Directional LED AmberLED6287	\$	29.95
Lamp Assembly Rear Stop/Tail RedLED6388	\$	29.95
Lamp Assembly Rear Stop/Tail LED Clear/RedLED6590	\$	29.95
LED Lamp Kit - European Style Series, DefenderPLK188L	ED \$	419.95

Individual **NAS Style LED Lamps** for Defender & Series

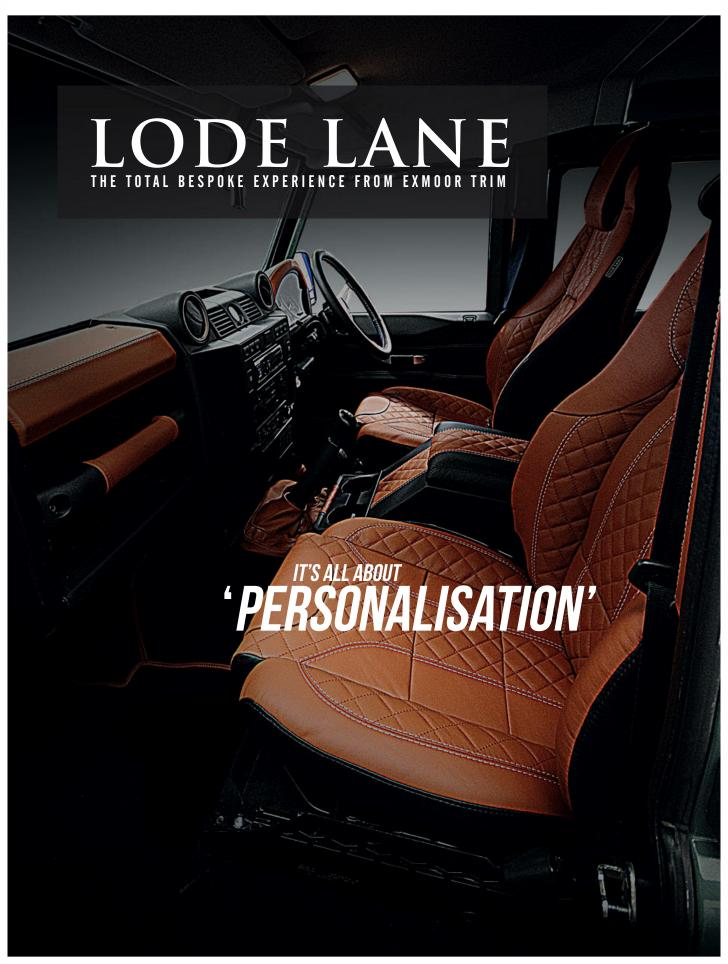
4" diameter lamps

- 100% Waterproof
- Easy to Install
- Super Bright for Increased Visibility
- Low Energy Consumption, Long 100,000+ Hour Life



Color	LED	Lam	ps
-------	-----	-----	----

Color LED Lamps		
Lamp Assembly NAS 4" Red Stop/Tail, Rear		\$ 44.69
Lamp Assembly NAS 4" Amber Directional LED	.PLN292	\$ 44.69
Lamp Assembly NAS 4" Front Parking LED Clear	.LED6084	\$ 48.95
Lamp Assembly NAS 4" Rear Fog Guard (Red) LED	.PLN290	\$ 44.69
Lamp Assembly NAS 4" Reverse Clear LED	.PLN291	\$ 44.69
Plinth Round Lamp Mount fits all 4" LED Lamps	.PLC861	\$ 6.50
Lamp Kit NAS 4" Defender LED Rear includes 5 plinths, 1 reverse	LED,	
2 directional LED, 2 stop/tail LED lamps	.PLK289	\$ 249.00
Connector Kit for NAS 4" LED Lamp Kit PLK289	.PLK289CK	\$ 28.95
All Clear LED Lamps		
Clear LED Lamp Assembly Directional NAS 4"	.LED6060	\$ 48.95
Clear LED Lamp Assembly Rear Stop/Tail NAS 4"	.LED6086	\$ 44.69
Clear LED Lamp Assembly Rear Fog NAS 4"		49.95
Lamp Assembly License Plate LED Clear	.LED6591	\$ 29.95
Adjustable 12V Flasher Unit, Defender LED	.LED6000	\$ 22.95
Lamp Adaptor Harness Series, Defender		
Stop/Tail Lamp - 3 Pin	.LAH01	\$ 24.66
Directional/Parking/Reverse Lamp - 2 Pin	.LAH02	\$ 19.29
Connector for Rear Stop/Tail LED Lamp - 3 Pin		\$ 9.95
Connector for all other LED Lamps - 2 Pin	.LEDH02	\$ 7.50
WIPAC Smart Load Device for NAS 4" LED 12V		\$ 23.99











From the very first seat we produced, Exmoor Trim has always had one clear goal, to produce high quality interiors and trim for Land Rovers. As time moved forward the nature of the vehicles use has changed. Once a family car mostly used by farms and remote Scottish lairds the Land Rover is now, finally being appreciated for the classic vehicle that it is.

This evo-

lution of

the Land

Rover from working vehicle to iconic classic has shaped our company and the dedicated range we produce.

Back in the UK Exmoor Trim has recently opened its brand new Fitting Centre to help keep up with the growing desire of customers looking for the ultimate Defender, and finishes far exceeding the original specifications offered by Land Rover. The Fitting Centre allows customers to drop their Land Rover off for a complete bespoke interior restoration. We are now offering these bespoke interiors to our overseas customers in kit form. The level of customisation is immense and almost all interior panels can be trimmed in your choice of two tone leather with bespoke stitch colour. The finished result is simply jaw dropping, giving the interior quality associated with a Range Rover to an icon with huge road presence.

TYPICAL KIT CONSISTS OF

- VARIOUS FRONT SEATS OPTIONS IN YOUR CHOICE OF BESPOKE SCOTTISH LEATHER AND STITCH
- PREMIUM OR LOCKING SOFT FEEL CUBBY BOX IN MATCHING QUILTED LEATHERS
- PREMIUM ALLOY GEAR KNOB SET
- MATCHING LEATHER GAITERS WITH BLENDED STITCH
- LEATHER DASH TRIM IN MATCHING LEATHER
- ALLOY DOOR HANDLES, WITH MATCHING LEATHER SOFT GRIP WRAPS WITH ADDITIONAL RANGE OF ALLOY OPTIONS
- MATCHING BESPOKE LEATHER PREMIUM HIGH BACK SEATS (2ND ROW)
- LOCK AND FOLD SEATS FINISHED IN BESPOKE LEATHER (LOAD AREA)
- FRONT AND REAR DOOR CARDS IN TWO TONE LEATHER WITH QUILTING
- EXMOOR TRIM PREMIUM ACOUSTIC
 CARPET THROUGHOUT WITH MATCHING
 LODE LANE LEATHER BORDER
- · B PILLAR LEATHER WRAPS
- REAR COUNTY SIDE TRIMS FINISHED IN MATCHING LEATHER.

WE ONLY USE THE FINEST SCOTTISH LEATHER SEWN SWATCHES AVAILABLE ON REQUEST.

FOR MORE INFORMATION PLEASE CONTACT OUR U.S DISTRIBUTOR, ROVERS NORTH.
1-800-403-7591



Defender Front Elite
Sports Seat Set (pair)
The New Defender Front Elite Sports
Seat was designed with classic sports

The New Defender Front Elite Sports
Seat was designed with classic sports
styling, giving you practicality of a
Land Rover and comfort levels of a
Range Rover. The seat fits directly into a
Defender, utilizing the original frame
ensuring correct fitting and posture with
practicality of everyday use. Seat bases
are easily removable, giving clear and
easy access to any under-seat
storage access.

Both seats include; robust one-piece ABS moulding seat back, removable extended seat bases for superior leg support, strengthened side bolsters, harness apertures for four-point seat belts,

adjustable lumbar

support, and seat heaters with wiring loom and switches. The Elite Sports Seat

is available

in a wide range of trim options and from the "Signature" range which

offers the individual a fully tailored bespoke service. Exmoor Trim is also able to provide computer-generated images of the seats in your own design before they manufacture, please contact us for more information. **Sold in pairs**.

Certification Agency (VCA). Impact tested (Millbrook Testing Ground). Approved worldwide and certification supplied with every seat.

All Exmoor Trim seats are approved by the Vehicle

Price includes matching pair of front seats

Defender Front Elite Sports Seat Set

Deterraci Front Ente oports ocut oct			
Bespoke Leather (Saddle Tan Leather as shown above)	EXT340-BLO	\$ 3489.00	
Black Leather - Black Stitch		\$ 2899.00	
Black Leather - Twin White Stitch	EXT340-BL	\$ 2899.00	
Black Leather / Lunar White Leather	EXT340-BLL	\$ 2899.00	
Black Leather / Pimento Leather		\$ 2899.00	
Black Leather / Tan Leather		\$ 3273.76	
Black Span - Mondus Cloth	EXT340-BSM	\$ 2159.37	
Denim Twill Vinyl	EXT340-DT	\$ 2159.37	
Diamond White Leather	EXT340-DWXS	\$ 2301.87	
Diamond XS Bespoke Leather	EXT340-DXSBLO	\$ 3858.36	
Diamond XS Leather - White Stitch	EXT340-DXSL	\$ 3507.60	
Grey Leather		\$ 3156.84	
LR Logo Black - Center - Twin Green Stitch	EXT340-LRBK	\$ 2170.34	
Techno Cloth	EXT340-TC	\$ 2159.37	
XS Black Vinyl - Bespoke Stitch	EXT340-XSBVBS	\$ 2159.37	
XS Black Vinyl - Black Stitch	EXT340-XSBVB	\$ 2082.65	
XS Black Vinyl - White Stitch	EXT340-XSBVW	\$ 2115.53	
Car Denim Vinyl	EXT340-CD	\$ 2159.37	
Diamond Black		\$ 2301.87	
XS Black Rack 1/2 Leather		\$ 2521.10	
G4 Cloth	EXT340-G4	\$ 2572.24	
Base-Line Edition Black Vinyl, No Heaters or Lumbar	EXT340-BV-STD	\$ 1917.49	

EXT340-BLO



Defender Elite Seat MK2 Set (pair)

Our most popular front seat for Defender models. The Defender Elite seat has unsurpassed comfort, support, style and hold. Raised bolsters in the seat bottom and back give excellent longitudinal hold. A higher back also adds to superior comfort and support with advanced lumbar support. Reclines with adjustable twin stalk headrest and removable seat base for battery/storage access.

Rear pocket as standard.

Also included as standard are pneumatic lumbar supports and seat heaters. A good all round seat ideal for on or off-road use. Our constant focus on quality with all our products ensures you get the best. **Sold in pairs**.

EXT300-XSBR

Price includes matching pair of front seats

Defender Elite Seat MK2 Set

	XS 1/2 Leatner	.EX1300-Y2BH	2	25/8.09
3.41	Grey Leather	EXT300-GL	\$	2844.08
3.41	Grey Diamond Leather	EXT300-BDGL	\$	3376.07
1.95	Black Leather	.EXT300-BL	\$	2844.08

Premium Front Seat Risers

EXT300-DWXS \$ 2148

EXT300-G4 \$ 2148

.EXT300-DT \$ 1994

EXT010-5RH

RNA872

Diamond White XS...

Denim Twill Vinyl

G4 Cloth

This new Exmoor Trim Premium seat riser and rail protector are simply installed beneath your existing seat runners to give extra space between steering wheel and seat back. The seat riser will raise the front of the seat by 3cm and the rear of the seat by 4.5cm up to a maximum of 5cm at its last mounting point. Quick and easy to install with 3 positions

driver or passenger with exceptional seating posture and seat travel. Can be used with centre seat or seat box fitted. Comes complete with fittings as

to bolt your seat to, each position giving increased leg room to the

Left Hand EXT010-5LH \$ 131.44 Right Hand EXT010-5RH \$ 129.50

shown, black graphite finish and instructions.

Front Seat Risers
For One Front Seat, Defender

1984-2012 RNA872 \$ 85.80

Seat Heater Kits for two seats

Goes great with our retrim kits or added to your existing front or rear seats. Sold in pairs. Easy to install DIY kit, fits into all types of Land Rover Seats. Includes wiring loom & Hi / Low switches and instructions.

EXT010-2 \$ 139.00

Custom installed when ordering a new seat pair

EXT010-2IN \$ 198.00





and rear materials. The Retrim kits include all new foams, seat and headrest covers. Requires spray adhesive.

Two Front Seat Retrim Kits Sold in Pairs

EXT315-DT

Dark Granite Leather ... EXT316-GL \$ 589.00 Techno Cloth...... EXT316-TC \$ 323.01 G4 Cloth..... .EXT316-G4 \$ 400.09 .EXT316-LRBK \$ 481.29 Logo BlackEXT316-LRB \$ 376.63 Logo Brown..... ..EXT316-DT \$ 308.31 Denim Twill NAS Diamond White XS......EXT316-DWXS\$ 421.72 Diamond Black XSEXT316-DBXS \$ 421.72 Dark Grey Vinyl...... EXT316-DGV \$ 297.25 EXT316-BV \$ 297.25 Black Vinyl..... Span Mondus EXT316-BSM \$ 451.99 XS Black Rack...... EXT316-XSBR \$ 529.95 FXT316-RI Black Leather \$ 599.00

Standard Single Seat Retrim Kits

Includes; foams, back, bottom and headrest covers Requires spray adhesive

00101011109411000	pray aarroomo	
Black Vinyl	EXT315-BV	\$ 161.00
Dark Grey Vinyl	EXT315-DGV	\$ 161.10
Techno	EXT315-TC	\$ 195.00
Twill Vinyl, NAS	EXT315-DT	\$ 169.00
Car Denim, NAS	EXT315-NAS	\$ 169.00
XS 1/2 Leather	EXT315-XSBR	\$ 261.18

Foam Replacement Cushions

Foam Cushion Seat Base Front Outer ... EX3422 \$ 58.90 Foam Cushion Seat Back Front.....EX776A \$ 69.50



Dark Grey Vinyl bottom cushion Driver/Pass.....

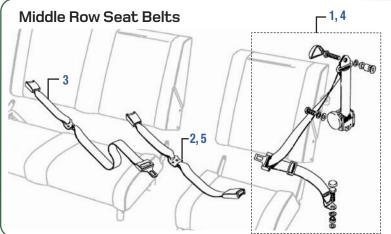
Black Vinyl, Driver/Pass.....

\$ 119.00

EXT310-DGV

EXT310-BV





Middle Row Seat Belt Set 110 Station Wagons

		5		
1.	Reel Assembly w/hardware & instructions, RH & LH, Genuine	.RNN250	\$	191.88
	NEW Seat Belt, 3-Point Inertia Shoulder Harness	RSB007	\$	99.50
2.	Middle Lap Double Buckle Assembly, Genuine	.RNN251	\$	86.70
	NEW Rear Floor Mounted Double Buckle Assembly	.RSB005	\$	59.85
3.	Middle Lap Tongue, Buckle Assembly, Genuine	.RNN252	\$	155.49
	NEW Middle Lap Tongue, Buckle Assembly	.RSB006	\$	59.99
	Mounting Kit Seathelt Middle Row 109 110	RNN261	Ś	160 34

Forward Facing Optional Rear Seat Belts, NAS 90 Soft Top

4.	Reel Assembly w/hardware & instructions, RH & LH, Genuine RNN862	\$ 236.90
	NEW Seat Belt, 3-Point Inertia Shoulder HarnessRSB007	\$ 99.50
5.	Rear Floor Mounted Double Buckle Assembly, GenuineRNN863	\$ 236.16
	NEW Rear Floor Mounted Double Buckle AssemblyRSB005	\$ 59.85
6.	Seat Belt Assembly Individual Rear Lap Type DefenderRNQ620	\$ 88.50
	(See top opposite page)	



Series II, IIA, III Interior





Logo Tan.

Black Leather.....

Exmoor Trim produce a range of Series II-III seating that is simply as good as it gets. The front seat cushions and squabs use modern high quality foam, have superb feel and ride. Fitted with the metal back plates beautifully reproduced as original and not with a substandard wooden frame—an important safety factor. The Standard, Elephant Hide and Deluxe seat backs are supplied with new pivot bolts, nylon washers and locking bolts, if you require leather retaining straps then these are available separately. Seat belts not included.

Seat Cushion Set in Black Vinyl

Includes one base and matching back

Black Vinyl.....

Dark Grey Vinyl

.....EXT370-BV \$ 369.99

..EXT370-DGV \$ 392.75

Front Set of 6 Cushions	EXT371-BV	\$	429.00	(
Individual Seat Cushions	in Black Vinyl			(
Outer Bottom Non-Adj	EXT374-BV	\$	68.00	(
Outer Bottom for Adi Trav	FXT375-RV	Ś	69 00	ſ

Centre Bottom	EXT377-BV	\$ 47.00
Centre Back w/Fixing Pins	EXT376-BV	\$ 89.50
Outer Back w/Fixing Bolts	EXT372-BV	\$ 90.36
Outer Back w/Fixing Pins	.EXT373-BV	\$ 90.36

.EXT370-LRB \$ 428.67

EXT370-BL \$ 614.04



This style of deluxe front seats was used throughout the production run of the Series III Land Rover with its distinctive sculptured design and face fluting running from front to back in the centre panels of the seats. The centre seat back mounts with pin type fittings and the outer seat backs mount with fixing bolts that use internal threads for securing upright into adjustable trays.

Seat Cushion Set in Deluxe Black Vinyl

Front Set of 6 CushionsEXT378-1	\$	399.00
Individual Deluxe Seat Cushions in E	Black	Vinyl
Outer Bottom for Adj. Tray EXT378-3	\$	78.50

Centre BottomEXT3	78-5 \$	62.5
Outer Back w/Fixing BoltsEXT37	78-2 \$	89.7
Centre Back w/Fixing PinsEXT37	78-4 \$	77.0



The elephant hide grey vinyl seating was introduced into mainstream Land Rover production in 1954, and used to great effect in the Series II and IIA interiors.

At the time there were on average 1700 Land Rovers rolling off the production line a week. Taking in to account model variations and seating types, the result was over 1000 seats a day going through the exceptionally busy trim shop. We now have a material that's a superb reproduction and gives all of the features that are so important if restoring these historic vehicles. Now manufactured with modern quality vinyls that give the same effect and long life as this classic material has done for over 40 years. Seat belts not included.

Seat Cushion Set in Elephant Hide Grey Vinyl

Front Set of 6 Cushions	EXT371-EHG	\$ 599.00
Individual Seat Cushions	in Elephant Hid	le Vinyl
Outer Bottom Non-Adj	EXT374-EHG	\$ 89.50
Outer Bottom for Adj. Tray	EXT375-EHG	\$ 99.79

Centre BottomEXT377-EHG	\$ 93.50
Centre Back with Fixing Pins. EXT376-EHG	\$ 122.38
Outer Back with Fixing Bolts. EXT372-EHG	\$ 139.00
Outer Back with Fixing Pins.EXT373-EHG	\$ 139.00





Product Information

Rear Side Bench Seat Assembly

Optional folding, side facing, seat assembly as fitted to Series II through Defender up to 2007. Each seat is supplied with mounting hardware and retaining strap. Requires two lap type seat belts. Folds up for additional storage when not in use. Available in all trim colours by special order.

Rear Side Bench Seat Kits

Series 88", Defender 90, 2-Man Bo	ench Seat Kit		
Elephant Hide, Galvanized Frame	.EXT003-EHG	\$	248.00
Black Vinyl, Galvanized Frame	.EXT003-BV	\$	229.00
Black Vinyl, Black Frame	.EXT002-BV	\$	189.00
XS Vinyl, Black Frame	EXT002-XSV	\$	201.52
Dark Grey Vinyl, Black Frame	.EXT002-DGV	\$	172.17
Denim Twill Vinyl, Black Frame	.EXT002-DT	\$	192.36
LR Logo Black, Black Frame	.EXT002-LRBK	\$	226.37
LR Logo Brown, Black Frame	.EXT002-LRB	\$	193.64
Techno, Black Frame	.EXT002-TC	\$	269.00
Bottom Cushion only, for 2-Man R	ear Bench Sea	t	
Black Vinyl	.PLB708	\$	48.20
Elephant Hide Vinyl	.EXT005-EHG	\$	69.50
Dark Grov Vinyl	FYTOOS_DGV	¢	41 91

XS Vinyl EXT005-XSV \$ 49.28

\$ 49.28

\$ 54.52



Back Cushion only, for 2-Man Rear Bench Seat			
Black Vinyl	EXT004-BV	\$	74.50
Elephant Hide Grain	EXT004-EHG	\$	86.16
Techno	EXT004-TC	\$	72.15
XS Vinyl	EXT004-XSV	\$	65.27
Dark Grey Vinyl	EXT004-DGV	\$	62.65
Denim Twill	EXT004-DT	\$	65.27

Genuine Retainer Strap Rear Jump Seat RNB894 \$ 24.17

EXT003-BV

Bottom Cushion only, for 3-Man Rear Bench Seat				
Black Vinyl	EXT008-BV	\$	61.25	
Dark Grey Vinyl	EXT008-DGV	\$	61.25	
Denim Twill	EXT008-DT	\$	74.29	
Elephant Hide	EXT008-EHG	\$	102.76	
Techno	EXT008-TC	\$	96.72	
Back Cushion only, for 3-Man Rear Bench Seat				
Black Vinyl	EXT007-BV	\$	51.53	
Dark Grey Vinyl	EXT007-DGV	\$	51.53	
Denim Twill	EXT007-DT	\$	60.88	
Elephant Hide	EXT007-EHG	\$	94.73	
Techno	EXT007-TC	\$	66.46	

Denim Twill.....EXT005-DT

Techno.....EXT005-TC





Defender Interior Front Door Panel RH + LH Set

This door panel set is manufactured to fit 2-piece front doors on Land Rover Series III and Defender 90 vehicles fitted with anti-burst door latches. Replicas of the original that are NLA, speaker area is not precut to allow for varying sizes.

Front Door Panel, Includes mounting hardware & instructions......RNA4700 \$ 399.00 Interior Door Handle, Defender 90, 110, Genuine, Also fits Series...RNF474 \$ 5.65



Defender Interior Rear Door Panel, w/Pocket Net

Rear door panel is manufactured in the UK to fit Defender vehicles with anti-burst door latch as shown. Includes mounting hardware & instructions.

Fits: Defender 1983-'02.

Rear Door Panel, Black





NEW

Canvas Front Door Panels for Defender, Series

The door cards feature a good array of pockets and large centre satchel pocket with traditional buckles and straps, giving you some essential storage that easy to install and looks great. Can

be fitted onto existing door trims or onto door frames that do not have door trim cards fitted. For attachments we recommend you use either rivets or tapping screws with cup washers. Fittings are not included. **Sold in pairs**.

Sand (pair)EXT382-34 \$ 169.00 Khaki (pair)EXT382-35 \$ 169.00 Charcoal (pair)RNA0002 \$ 169.00

3-Piece Canvas Door Panel Set. Includes pair of front door panels, 1 rear door panel, Charcoal.....RNK0004 \$ 276.71



Canvas Rear Door Panel for Defender, Series

Rear Canvas Door Card for Series rear full door are available in Sand or Khaki canvas. **NOTE: This will ONLY fit early type Defender rear full doors. They do NOT fit if you have rear wiper motors.**

Sand.....EXT382-32 \$ 135.98 Khaki.....EXT382-33 \$ 135.98 CharcoalRNA0003 \$ 135.9

Aluminum Defender Heater Control Knobs

Set of 3 polished alloy and or black aluminum heater control knobs for temperature, air flow and blower motor controls.

FITS: 1983-1998 Defender, All models with 2 large in-dash front opening fresh air vents.





Polished Aluminum ..RNA8946 \$ 69.95 Black Aluminum......RNA8946B \$ 69.95







Aluminum RNA8946B



Interior Door Handle Anodized Aluminum Black Black	RNA8947B	\$ 49.95
Interior Door Handle, Aluminum, Silver	RNA8947	\$ 49.95
Locking Button Defender Anodized Aluminum Black Black	RNA8948B	\$ 39.95
Locking Button, Aluminum, Silver	RNA8948	\$ 39.95

Replacement Defender Interior Parts



Handle Interior Door Pull Defender Can be used on Series II-III, Defender, Plastic, Genuine

Escutcheon Interior Door Lock Defender

Genuine, each RNI860 \$ 6.40 ProLine, each **PLI860 \$ 3.95**

Heater Control Knobs

Knob, Heater Controls Defender, Plastic, Genuine, each **RNF298** 10 62 Knob, Heater Controls Defender, Plastic, ProLine, each......PLE298

Upgrade your Defender interior with tough aluminum parts



Aluminum Defender Door Handle Escutcheon



1 left and 1 right high quality polished alloy escutcheon for the interior release handle on a Defender one-piece door with roll down window. Available in polished or black Aluminum. FITS: 1987-2016 Defender. Sold as pair.

Aluminum Polished Finish, pair... Aluminum Black Anodized Finish, pair... RNA8954 \$ 99.00 .RNA8954B \$ 99.95

Alloy Gear Knob Set

Includes main gear and transfer knob. R380 Gearbox......RNK380 \$ 59.90 LT77. LT85RNK077 \$ 59.90

Alloy Transferbox Knob

LT230.....RNA1004 \$ 29.99 Allou Main Gearbox Knob R380RNA1000 \$ 29.99 LT77.....RNA0020 \$ 29.99



RNK380 Set





FTC3852

\$ 24.67

\$ 41.09

PLT013

Defender Replacement Gear Knobs

Knob, Gearchange Lever R380 5-Speed, Genuine.....RNX372 Knob, Main Lever Defender LT77/LT85 5-Speed, Genuine.....RNX371 Knob, Transfer Lever LT230, Genuine





Series Gear Knobs

001	ico ocai itilopo		
Knob	Yellow 4WD Lever, Series II-III, I	ProLine	PLT013
Knob,	Main Lever, Round Late Type Se	ries III, ProLine	PLT021
Knob,	Red High/Low Lever, Series IIA 8	& III, ProLine	RNA956







Escutcheon Interior Door Handle Latch

RNA956

RH Black, Genuine RNX514 \$ 5.72 LH Black, Genuine RNX513 \$ 5.24





RH, Black, Genuine RNI814 \$ 9.88 LH, Black, Genuine RNI815 \$ 9.91



RNI511

Defender Front Door Window Handle

Black, Genuine RNI511 \$ 10.40 Black, ProLine PLI511 \$ 9.50

RN1860

.RNF474

\$ 5 65

Genuine Shock & Spring Kits

The first comment we receive from guests who test drive a new Defender is about how well it rides and handles. We got so many requests from owners desiring to improve their suspension to the level of a new Defender that we started stocking the latest and greatest Land Rover shocks. Land Rover Genuine

Suspension components feature superior performance variable rate coil springs and the latest nitrogen gas pressurized valving technology for overall superior Genuine Shock performance. So if you have had enough of aftermarket replacement suspension kits and long for something better, you won't be disappointed with Genuine Land Rover parts. Each kit includes four Genuine coil springs and four Genuine nitrogen gas shocks. Shock mounting bushings and hardware included.

GENUINE LAND ROVER DEFENDER SHOCKS

Shock Absorber Front 90/110/130RNJ729	\$ 119.95 ea
Shock Absorber Rear 90RNJ722	\$ 139.95 ea
Shock Absorber Rear 110/130RNJ723	\$ 98.20 ea
OL 1 1/2 D (1 00 /2 1 1 0 f)	

Shock Kit Defender 90 (includes 2 front,

2 rear shocks, 1983-2015)......RNK731 \$ 459.00

Shock Kit Defender 110/130 (includes 2 front,

2 rear shocks, 1983-2015)......RNK732 \$ 459.00

GENUINE LAND ROVER SHOCK/SPRING KITS

DEFENDER 90, StandardRNK5300	\$	984.95
DEFENDER 90, Heavy DutyRNK5301	\$	899.95
DEFENDER 110, StandardRNK5302	\$	889.95
DEFENDER 110. Heavy Duty RNK5303	Ś	859.95







Land Rover Genuine

Superior Performance

Defender 110, Coil Spring Set of Four, HD, Genuine ...

Variable Rate Coil Spring Kits

Defender 90, Coil Spring Set of Four, Heavy Duty, Genuine.....

Defender 90, Coil Spring Set of Four, HD w/winch, GenuineRNK5111 \$ 429.95

..RNK5101 \$ 379.95

.RNK5102 \$ 379.95

RNK5119 \$ 439.95

Update your Defender 110 or 130 to the ultimate heavy duty rear suspension. This inner coil kit inserts into your existing

heavy duty rear springs. Improves handling on-road and

retainers, Genuine parts. Fits Defender 110, 130 only.

increases load capacity without the harsh ride.

Kit contains two rear inner coils, upper and lower



Terrafirma Pro Sport +2 inch heavy duty suspension kits

Include; 4 Terrafirma +2 inch Pro Sport shocks and 4 +2 inch springs. Great off-road, excellent on-road.

Defender 90 , Terrafirma Pro Sport HD Suspension KitRNK725	\$ 599.00
Defender 110, Terrafirma Pro Sport HD Suspension KitRNK727	\$ 659.95
Discovery I, 1994-'99, Terrafirma Pro Sport HD Suspension KitRNK726	\$ 599.00

Terrafirma All Terrain Heavy Duty Suspension Kit. Designed for Discovery II's with extra large tires and extra accessory weight. Very good off-road, very good on-road. Includes 4 Terrafirma +2 inch All Terrain shocks and 4 +2 inch springs.

Discovery II, 1999-'04, Terrafirma All Terrain HD Suspension Kit......TF230



Heavy Duty Air to Coil Conversion Kit with +2" Long Travel Shocks

Plus 2 Inch Kits Include: 4 Springs, 4 Shocks, 2 Bottom Plates w/Bolts and 2 Isolators. TF230 \$ 499.00 Heavy Duty Kit ... Medium Duty Kit..... ...TF229 \$ 559.00

PLF171	RNA832	44444
Steering Dampers		
Defender, Steering Damper, Terrafirma	RNA832	\$ 59.95
Defender, Steering Damper, Genuine		\$ 139.95
Defender, Steering Damper, ProLine	PLF171	\$ 39.99
Defender, Return to Center Damper, Terrafirma	TF835	\$ 119.95
Discovery I, RRC, Series 88, 109, Genuine	RNS122	\$ 108.28
Discovery I, RRC, Series 88, 109, ProLine	RNA811	\$ 54.50
Discovery I, RRC, Series 88, 109, Bilstein	RNA245	\$ 139.95
Discovery II, Steering Damper, Genuine	RND925	\$ 143.73
Discovery II, Steering Damper, ProLine	PLD925	\$ 49.99
Discovery II, Steering Damper, Bilstein	RNA246	\$ 139.95
Discovery II, Steering Damper, Terrafirma HD	RNA802	\$ 53.95
Range Rover P38A, Steering Damper, Genuine	RND924	\$ 105.46
Range Rover P38A, Steering Damper, Terrafirma	TF834	\$ 69.95

Suspension Kits



Air Spring Rear w/Leveling, Genuine... Air Spring Rear w/Leveling, ProLine ... Range Rover P38A 1995-2002 Air Spring Front, ProLine Air Spring Rear, ProLine Range Rover Classic Air Spring Front, ProLine Air Spring Rear, Genuine.....

..PLD823 \$ 199.95 .PLD262 \$ 159.00 .PLD263 \$ 159.95 PLS035 \$ 199.00

.RNS036 \$ 501.71

.PLS036 \$ 219.95

Air Spring Rear, ProLine Range Rover L322 2003-2012

Air Spring Rear Axle L322 Range Rover from (V)6A233427, Genuine .RNQ846 \$ 525.84





OIVIL COIL SPITING KILS		
Defender 90, Extra Heavy Duty, Coil Spring KitOMEI)90SK2	\$ 399.00
Defender 90, Std. Heavy Duty, Coil Spring Kit OMEL		\$ 399.00
Defender 110 Regular Standard Heavy Duty, Coil Spring Kit OMEL)110RSK1	\$ 379.00
Defender 110 SW Extra Heavy Duty, Coil Spring Kit OMEL)110SK2	\$ 399.00
Defender 110 SW, Std. Heavy Duty, Coil Spring Kit OMEL)110SK1	\$ 449.95
RR Classic, Coil Spring Air Suspension Conversion Kit, OME . RNK5	105A	\$ 599.95

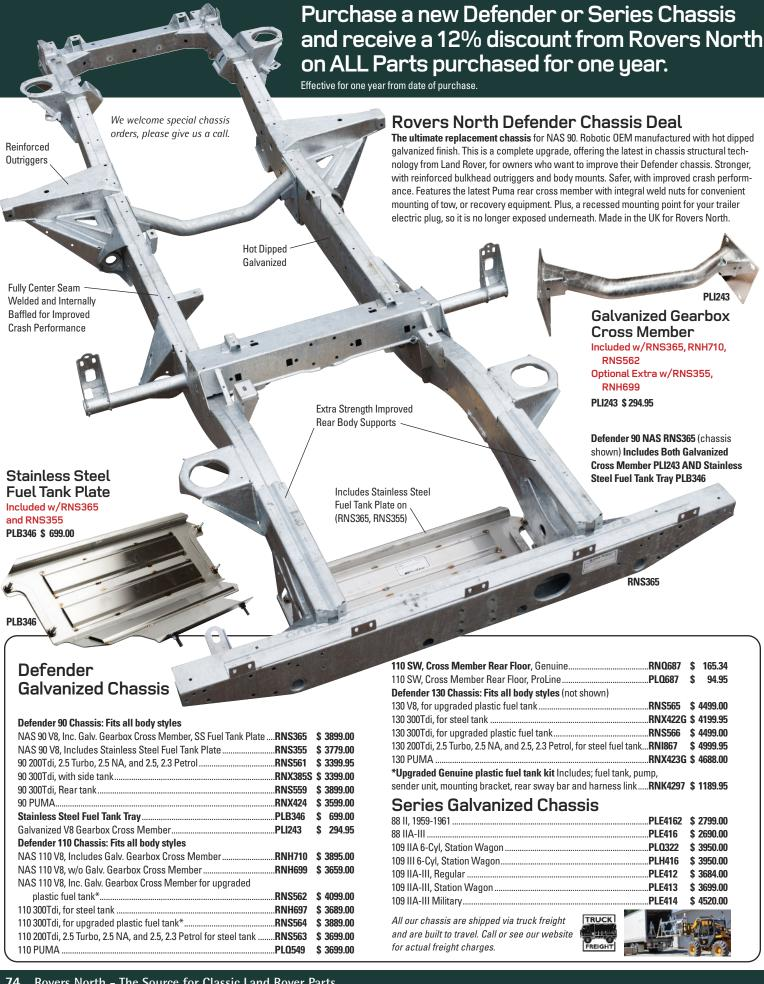
Old Man Emu Heavy Duty Springs & Shock Kits

Ideal for owners using oversize tires combined with heavy duty bumper/winch combinations and extra vehicle equipment. Designed for heavy duty off-road use. Will raise vehicle approximately 1 inch. Great off-road, fair on-road. Includes 4 OME Nitro Charger Sport Shocks & 4 OME springs. Imported from Australia. Standard Length.



Detender	OMESD32
Discovery I, Range Rover Classic	OMESD11
Discovery II	OMESD02

94.50 \$ 98.00 96.50



Highest Quality DEFENDER Chassis and Replacement Sections at the Best Prices

Introducing our selection of new Defender galvanized chassis, packed with all the improved features found on the latest Defender. Built on factory jigs for accuracy and hot dipped galvanized for long corrosion resistant life. Now is the time to build your ultimate Defender.

PLH619110HD

Replacement Rear Cross Members

Defender 110

Replacement Rear Cross Member Defender 110, 130 with 15" Extensions

Made with 3 mm thick steel for extra strength. Hot dipped galvanized for superior corrosion resistance. Supplied with 20" extensions for faster installation. Fits all Defender models with rear steel fuel tank. Made in the UK. Defender 110 all models 1983 - 1998, Galvanized ... PLH619110HD \$ 498.00 Defender 110 all models 1983 - 1998, BlackPLH619110 \$ 399.00



Replacement Rear Cross Members Defender NAS 90

Direct weld-on replacement rear quarter chassis section for all NAS 90 models. Improved features included: Expanded slide over ends for easy alignment and improved welding. 3mm thick steel for a heavy duty, stronger than stock rear frame member. Hot dipped galvanized for superior corrosion resistance. Make the UK. FITS: Defender NAS 90 all models 1994 - 1997 PLH61990NASHD \$ 979.00



Made in the UK. Fits: Defender 90 all models 1984 -1998, Except NAS.

Rear Cross Member, Defender 90, Galvanized.....PLH61990HD \$ 479.00 Rear Cross Member, Defender 90, Black.. ..PLH61990

Discovery II Rear **Quarter Chassis** Replacement Complete replacement rear half and rear quarter chassis **PLQ134R** assembly for Discovery II. Features sleeved ends for easy alignment and installation. Easily installs with body in place. The most effective way to completely cure rear chassis corrosion. Made in the UK. FITS: Discovery II all models 1999-2004. Rear Quarter Chassis Discovery II 1999-2004... ..PLQ134R \$ 639.00 Series and Defender Replacement Rear Body Supports 110 SW, Cross Member Rear Floor, Genuine ...RNQ687 \$ 165.34 110 SW, Cross Member Rear Floor, ProLine PL0687 Rubber Pad for Rear Bed RailRND148 Rivet for Rubber Pad.... .PLC690 Crossmember Middle Floor Defender 110 SW. Genuine RNQ908 \$ 102.50 **Bed Rail Rear Body** All Series and Defender,



NEW Stainless Steel Hardware Sets

Stud Plate Door Latch, Stainless Steel, Series, Defender......PLC895 \$ 12.99 Nut Plate Door Latch, Stainless Steel, Series, Defender...... ..PLC896A \$ 12.99 Bolt Kit for Front Door Hinges, Stainless Steel, Defender..... ..RNA0026 \$ 29.95 Bolt Kit for Middle Door Hinges, Stainless Steel, Defender..... ..RNA0030 \$ 39.95 Bolt Kit for Rear Door Hinges, Stainless Steel, DefenderRNA0035 \$ 24.99 Bolt Kit for Hinges, Stainless Steel, 3-Door Series, Defender......RNA0041 \$ 49.99 Bolt Kit for Hinges, Stainless Steel, 5-Door Series, Defender.....RNA0043 \$ 86.50 Bolt Kit for Bonnet Hinges, Stainless Steel, Defender..... ..RNA0052 \$ 6.95 Bolt Kit for Seat Box, Stainless Steel, Series, DefenderRNA0057 \$ 16.50 Bolt Kit for Middle Floor, Stainless Steel, Series, DefenderRNA0064 \$ 16.50 Spring Retainer, Vehicle Set, Defender 90, RRC, Discovery IRNA0071 \$ 139.00 Spring Retainer, Vehicle Set, Defender 110, 130RNA0086 \$ 149.00 Clamp Track Rod End, Stainless SteelPLK553 \$ 11.99

Series and Defender

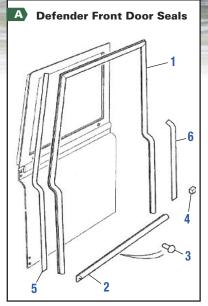
except HICAP, Genuine RND147 \$ 43.74

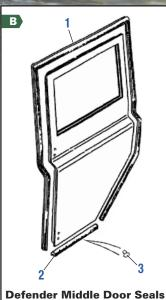
Stainless Steel Hardware Sets





New Door Seals Are Awesome!

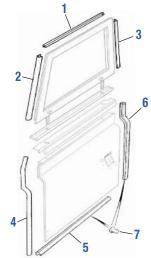




A Defender 90, 110 1983 on, Front Door Seals 1. Front Door Seal Kit RH '83-'06, Genuine......RNH461 \$ 84.95

	Front Door Seal Kit LH '83-'06, Genuine	RNH462	\$ 84.95
	Front Door Seal RH, '07 on, Genuine	RNI444	\$ 85.70
	Front Door Seal RH, '07 on, ProLine	PLI444	\$ 34.50
	Front Door Seal LH '07 on, Genuine	RNI445	\$ 85.70
	Front Door Seal LH '07 on, ProLine	PLI445	\$ 34.50
2.	Sill Seal, '83 To #5A696476, Genuine	RNH453	\$ 28.72
	Sill Seal, '83 To #5A696476, ProLine	PLH453	\$ 12.95
	Sill Seal, From #5A696477 on, Genuine	RNN484	\$ 46.15
3.	Pop Rivet To #LA933876, Genuine	RNC690	\$ 0.69
	Pop Rivet To #LA933876, ProLine	PLC690	\$ 0.38
	Pop Rivet From #LA933877, Genuine	RNH456	\$ 1.29
	Pop Rivet From #LA933877, ProLine	PLH456	\$ 1.19
4.	Foam, Genuine	RNH463	\$ 15.17
5.	Seal LH Front Door Front Defender 90 Soft Top	RNH450	\$ POA
	Seal RH Front Door Front Defender 90 Soft Top	RNH451	\$ POA
6.	Seal RH Front Door Rear Defender 90 Soft Top, Genuine	RNH454	\$ 40.91
	Seal LH Front Door Rear Defender 90 Soft Top, Genuine	RNH455	\$ POA
В	Defender Middle Door Seals 1983 on		
1.	Rear Side Door Seal RH, Genuine	RNN513	\$ 79.19
	Rear Side Door Seal RH, ProLine	PLN513	\$ 29.95
	Rear Side Door Seal LH, Genuine	RNH467	\$ 79.19
	Rear Side Door Seal LH, ProLine	PLH467	\$ 34.95
2.	Rear Side Door Sill Seal RH To LA933876, Genuine	RNI446	\$ 45.60
	Rear Side Door Sill Seal RH To LA933876, ProLine		\$ 46.50
	Rear Side Door Sill Seal LH To LA933876, Genuine	RNI447	\$ 45.60
	Rear Slide Door Sill Seal LH To LA933876, ProLine	PLI447	\$ 46.50
	Rear Side Door Sill Seal RH or LH LA933877 to 5A696476, Genuine	RN1448	\$ 9.08
	Rear Side Door Sill Seal RH 5A696476 on, Genuine	RNX446	\$ 33.51
	Rear Side Door Sill Seal LH 5A696476 on, Genuine	RNX447	\$ 33.51
3.	Rivet up to #YA199999, Genuine	RNH485	\$ 0.66
	Rivet From #YA6000001, Genuine		\$ 0.66
	·		

Series II-III Door Seals



C Series II-III Door Seals

Seal Top Rear, Series II-III.....PLC121 \$ 17.95
 Seal RHF Bottom Front, Ser...PLC114 \$ 34.95
 Seal, LHF, Bottom Front, Ser...PLC115 \$ 34.95
 Seal, Front Sill, Sereis II-III...RNE276 \$ 26.45
 Seal RHF Bottom Back, Ser...PLC117 \$ 29.95
 Seal, LHF, Bottom Back, Ser...PLC118 \$ 29.95
 Pop Rivet, GenuineRNC690 \$ 0.69
 Pop Rivet, ProLinePLC690 \$ 0.38

Seal Front Roof, Series II-III...PLC120 \$ 17.95 Seal Top Front, Series II-III....PLC119 \$ 19.95

Series II-III Door Seal Kits

Hammer Rivet, GenuineRNC691 \$ 3.42

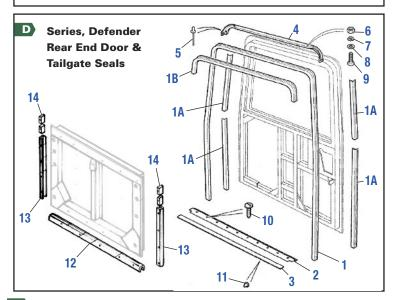
Kits inc; seals and pop rivets. Tailgate kits inc; seals, blocks, washers, screws, nuts and rivets.

Front Door RH, Ser II-III, GenRNK830 \$149.95
Front Door RH, Se II-III, ProLine...PLK830 \$139.00
Front Door LH, Se II-III, Genuine...RNK831 \$139.95
Front Door LH, Ser II-III, ProLine...PLK831 \$139.00

Middle Door RH, Ser II-III, GenRNK832 \$169.95
Middle Door LH, Ser II-III, GenRNK833 \$169.95


Rear Door, Ser II-III, Genuine......RNK834 \$159.95

Rear Tailgate Seal Kit, Ser, GenRNK835 \$176.95



D Series, Defender Rear End Door & Tailgate Seals

1.	Door Seal Rear Door Surround Defender, GenuineRNC830	\$ 54.85	
	Door Seal Rear Door Surround Defender, ProLinePLC830	\$ 25.95	
1A.	Door Seal Top Rear, Series II-III, GenuineRNC121	\$ 17.32	
	Door Seal Top Rear, Series II-III, ProLinePLC121	\$ 17.95	
1B.	Door Seal Rear Door Roof, Series II-III, ProLinePLC123	\$ 29.95	
2.	Retainer Rear Door Sill Seal, DefenderRNC828	\$ 24.89	
	Tread Plate Kit Rear Door Stainless Steel, Defender, ProLinePLC828S	\$ 69.99	
3.	Door Seal - Rear Door Sill DefenderRNC829	\$ 33.67	
4.	Retainer Seal, GenuineRNH488	\$ 22.80	
5.	Pop Rivet, GenuineRND154	\$ 2.74	
6.	Retainer Washer M5, GenuineRND115	\$ 1.93	
7.	Hexagonal Nut M5, GenuineRND112	\$ 0.38	
8.	Plain Washer, GenuineRNH489	\$ 0.95	
9.	Pan Head Screw, GenuineRNE033	\$ 2.50	
10.	Long Screw Self Tapping, GenuineRNH490	\$ 0.51	
11.	Rivet, GenuineRNN515	\$ 0.66	
12.	Seal, Tailgate Bottom, Series, Defender, GenuineRNB691	\$ 32.44	
	Seal, Tailgate Bottom, Series, Defender, ProLinePLB691	\$ 23.75	
13.	Tailgate Seal Side, Series II, IIA, III, ProLinePLB866	\$ 29.95	
	Tailgate Seal, RH Side, Defender, GenuineRNH475	\$ 24.75	
	Tailgate Seal, LH Side, Defender, GenuineRNX203	\$ 35.62	
14.	Rubber Block , Series, Defender, Genuine (2 req for each side)RNB804	\$ 8.29	
	Rubber Block, Series, Defender, ProLine (2 reg for each side)PLB804	\$ 1.95	



A Genuine Hinge Replacement Kit

hardware on both front doors. Genuine

Our kit includes Defender style hinges with mirror holes, all necessary bolts, nuts, washers, gaskets, and clips. For Front and Side Doors.

BNK8060 \$ 269.95

Defender 90, Series II-III 88" Door Hinge Kit replaces hinges and

nardware on both none doors, dendinenineninkoood	Ψ	200.00
Defender 90, Series II-III 88" Door Hinge Kit, ProLinePLK8060	\$	119.55
Defender 110, Series II-III 109" Station Wagon Door Hinge Kit		
replaces hinges and hardware on front and side doors, GenuineRNK8061	\$	549.00

De	fender 110, Series II-III 109" SW Door Hinge Kit, ProLinePL	_K8061 \$	259.95
Do	or Hinge Individual Parts		
1.	Door Hinge, RH, top with mirror holes, GenuineRN	VI763 \$	50.36
	Door Hinge, RH, top with mirror holes, ProLinePL	J763 \$	20.95
2.	Door Hinge, LH, top with mirror holes, GenuineRN	VI764 \$	50.53
	Door Hinge, LH, top with mirror holes, ProLinePL	_1764 \$	20.95
3.	Door Hinge, RH, top or bottom, GenuineRN	VX091 \$	51.31
	Door Hinge, RH, top or bottom, ProLinePL	_1748 \$	19.95
4.	Door Hinge, LH, top or bottom, GenuineRN	VH971 \$	50.91
	Door Hinge, LH, top or bottom, ProLinePL	_H971 \$	19.95
5.	Torx bolt, M8 x 40mm, ea, GenuineRN	VI765 \$	5.72
	Torx bolt, M8 x 40mm, ea, ProLinePL	L1765 \$	1.94
6.	Torx bolt, M8 x 50mm, ea, GenuineRN	VI766 \$	3.60
	Torx bolt, M8 x 50mm, ea, ProLinePL	L1766 \$	1.89

7.	Shim, ea, Genuine	RNI767	\$ 3.14
	Shim, ea, ProLine	PLI767	\$ 1.95
8.	Fixed nut, M8, ea, Genuine	RNI768	\$ 3.53
	Fixed nut, M8, ea, ProLine	PLI768	\$ 0.99
9.	Nylon washer, ea, Genuine	RNE255	\$ 0.80
10.	Nyloc nut, M8, ea, Genuine	RNE469	\$ 1.22
	Nyloc nut, M8, ea, ProLine	PLE469	\$ 0.59
11.	Shim, ea, Genuine	RNI762	\$ 3.64

Shim, ea, ProLine



		_	-	
D	Mare	Ctude	Book Dook	Hinasa


-	new Otyle near Book images		
12.	Top hinge, Series II, IIA, III, Defender, Genuine	.RNC914	\$ 65.72
	Top hinge, Series II, IIA, III, Defender, ProLine	.PLC914	\$ 29.99
13.	Middle & Bottom, Series II, IIA, III, Defender, Genuine	.RNC916	\$ 39.60
	Middle & Bottom, Series II, IIA, III, Defender, ProLine	.PLC916	\$ 29.95

Rear Door Hinge Kits

3				
Includes 2 new style rear hinges, 8 improved Torx bolts, with washers and flange nuts.				
Rear Door Hinge Kit, Series II, IIA, III, Defender, GenuineRNK8062	\$	154.95		
Rear Door Hinge Kit, Series II, IIA, III, Defender, ProLinePLK8062	\$	129.95		

Series Hinge Rebuild Kit





Improved Torx Bolt

By design, Torx head screws resist cam-out better than Phillips head, or slot head (flathead) screws. These Torx Bolts are also coated for superior corrosion resistance. We recommend using these when replacing your hinges.

Genuine Hinge Hardware Replacement Kits for Series III

		 -
16.	Original Posi-Drive style hardware for original style hinge, GenuineRNK170	\$ 27.95
	Original Posi-Drive style hardware for original style hinge, ProLine PLK170	\$ 8.90
17.	Improved Torx Bolt hardware for original style hinge, GenuineRNK172	\$ 18.55
	Improved Torx Bolt hardware for original style hinge, ProLinePLK172	\$ 10.50
18.	Original Posi-Drive style hardware for new style hinge, GenuineRNK171	\$ 29.99
	Original Posi-Drive style hardware for new style hinge, ProLinePLK171	\$ 10.29
19.	Improved Torx Bolt hardware for new style hinge, GenuineRNK173	\$ 20.75
	Improved Torx Bolt hardware for new style hinge, ProLinePLK173	\$ 10.90

Replacement Rear Door Shells

Series II, IIA, III

1.95

Steel frame with aluminum alloy skin. Primer finish. Made in the UK. For 88 and 109 Series II, IIA, III 1959-1984 all models with side hinged rear door.

Defender

Replacement rear door shell assembly, early Defender. Steel frame with aluminum alloy skin. Door frame is constructed to accommodate rear tire carrier and rear wiper motor. The alloy skin will require drilling when adding these options. Primer finish. Made in the UK.

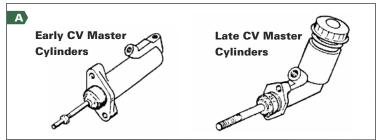


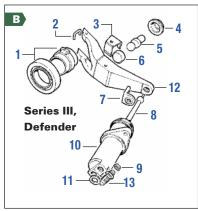
PLB032H

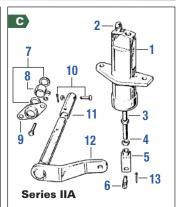
Replacement Rear Door Shells

Series II-III Rear Door Shell unglazed, ProLine	.PLB032	\$ 298.00
Series II-III Rear Door Shell fully glazed w/heated glass, ProLine	.PLB032H	\$ 459.00
Defender 1983-1999 Rear Door Shell, ProLine	.PLB037	\$ 439.00
Defender 1983-1999 Rear Door Shell, w/heated glass, ProLine	.PLB037H	\$ 549.00

Clutch, Master Cylinder



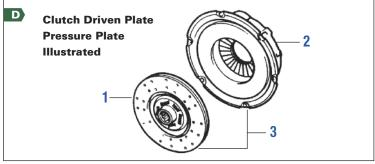




A Clutch Master Cylinders		
Series II, IIA 1959 - 1968 early CV type, ProLine	PLC752	\$ 66.95
Series IIA, III, Defender all models, 1969 - 2007 late CV type		
with fluid reservoir, Genuine	RNF289	\$ 123.25
ProLine	PLF289	\$ 69.50
Rebuild kit for all CV Master Cylinders 1959 - 2007, Genuine	RNC720	\$ 21.55
Rebuild Kit for all CV Master Cylinders 1959 - 2007, ProLine	PLC720	\$ 10.95
Cap with seal for Late CV Master Cylinder, Genuine	RNF290	\$ 30.97
Cap with seal for Late CV Master Cylinder, ProLine	PLF290	\$ 3.99
B Clutch Withdrawal Mechanism		
Series III, Defender		

Cap with sear for Late GV Master Gyillider, ProLinePLF290	Ф	3.99
Clutch Withdrawal Mechanism		
ries III, Defender		
Throw-Out Bearing, GenuineRNE223	\$	60.33
Throw-Out Bearing, ProLinePLE223	\$	29.95
Plastic Staple, GenuineRNC483	\$	1.39
Retainer for Operating Arm, GenuineRNC465	\$	2.95
Retainer Collar, GenuineRNC466	\$	3.95
Fulcrum, 3.9 Litre, GenuineRNE172	\$	19.58
Bush for operating arm, GenuineRNC464	\$	5.97
Retainer for Push Rod, GenuineRNC493	\$	6.89
Push Rod for Slave Cylinder, 2.25 Litre, GenuineRNC463	\$	61.89
Push Rod for Slave Cylinder, Defender w/LT77, All 4 cyl, GenuineRNI700	\$	13.85
Push Rod for Slave Cylinder, Defender w/R380, All 4 cyl, GenuineRNI701	\$	89.95
Dust Cap for Bleeder, GenuineRNF316	\$	5.60
Slave Cylinder , 2.25, 2.5 Litre & 200 TDI w/LT77 Gearbox, Genuine.RNC535	\$	123.25
Slave Cylinder, 2.25, 2.5 Litre & 200 TDI w/LT77 Gearbox, ProLinePLC535	\$	39.50
Slave Cylinder, 3.9 Litre V8, w/LT77 & R380, GenuineRNE222	\$	82.40
Slave Cylinder, 3.9 Litre V8, w/LT77 & R380, ProLinePLE222	\$	36.80
Slave Cylinder, 300 Tdi, up to #56A0669086K, GenuineRND627	\$	139.95
	\$	38.29
	-	100.30
		64.50
•	\$	0.78
	\$	103.01
·		79.95
· · · · · · · · · · · · · · · · · · ·		46.99
		29.95
Bleed Screw, Defender, GenuineRNS491	\$	32.95
	Clutch Withdrawal Mechanism ries III, Defender Throw-Out Bearing, Genuine	Clutch Withdrawal Mechanism ies III, Defender Throw-Out Bearing, Genuine

2.	Bleed Screw, GenuineRNC380	\$ 3.95
	Bleed Screw, ProLinePLC380	\$ 0.89
3.	Push Rod, GenuineRNC293	\$ 27.93
4.	Lock Nut, GenuineRNS034	\$ 1.99
	Lock Nut, ProLinePLS034	\$ 0.21
5.	Clevis for Push Rod, GenuineRNB638	\$ 4.60
6.	Threaded Clevis Pin, GenuineRNA932	\$ 28.14
	Threaded Clevis Pin, ProLinePLA932	\$ 2.95
7.	Felt Ring for Spherical Bushing, GenuineRNA946	\$ POA
8.	Spherical Bush, GenuineRNC733	\$ 42.90
9.	Housing for Spherical Bush, GenuineRNB380	\$ 9.95
10.	Pin for Cross Shaft (two required), GenuineRNC290	\$ 3.96
11.	Connecting Tube, ProLinePLC403	\$ 79.95
12.	Operating Lever, 2.25 Litre, GenuineRNC294	\$ 34.35
13.	Split pin for clevis, GenuineRNB315	\$ POA
Ru	bber Boot for Cross Shaft	
	als, Cross Shaft to Bell Housing, Genuine (not shown)RNC371	\$ 18.95



D	Clutch Driven Plate - NEW		
1.	Series II, IIA thru 1966, 9", ProLine	PLC546	\$ 89.94
	Series IIA, III 9.5", Genuine	RNE170	\$ POA
	Series IIA, III 9.5", ProLine	PLE170	\$ 79.88
	Defender V8, 10", Genuine	RNE220	\$ 336.18
	Defender V8, 10", ProLine	PLE220	\$ 84.20
	Defender 2.5, 200 & 300 Tdi, 10", Genuine	RNI702	\$ 184.97
	Defender 2.5, 200 & 300 Tdi, 10", ProLine	PLI702	\$ 99.95
	Defender TD5, 10", Genuine	RNI703	\$ 180.76
Clu	utch Pressure Plate - NEW		
2	Series II IIA thru 1966 9" ProLine	PI C547	\$ 139 00

Cl	utch Pressure Plate - NEW		
2.	Series II, IIA thru 1966, 9", ProLine	PLC547	\$ 139.00
	Series II, IIA, 9.5", ProLine	PLC467	\$ 139.80
	Series III, 2.25, 2.6 Litre, 9.5", Genuine	RNC486	\$ 224.39
	Series III, 2.25, 2.6 Litre, 9.5", ProLine	PLC486	\$ 79.50
	Series III, Defender V8, 10", Genuine	RNC485	\$ 249.95
	Defender 2.5, 200 & 300 Tdi, 10", Genuine	RNH534	\$ 142.79
	Defender 2.5, 200 & 300 Tdi, 10", Genuine	PLH534	\$ 89.95
	Defender TD5, 10", Genuine	RNI704	\$ 275.01

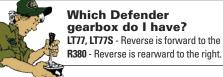
Complete Clutch Kit

Includes driven plate, pressure plate and throwout bearing.

3.	Series III, ProLine		PLB372	\$ 179.00
	Defender V8, Genuine		RNI705	\$ 259.93
	Defender V8, ProLine		PLH608	\$ 259.00
	Defender 2.5 NA, 200 & 300 Tdi, Genuine	1	RNI705	\$ 259.93
Th	row-Out Bearing Assembly	1)	PLE223	

Series III & Defender all models, Genuine 60.33 29.95 Series III & Defender all models, ProLine **Stainless Steel Clutch Lines**





Which Defender gearbox do I have? LT77, LT77S - Reverse is forward to the left.



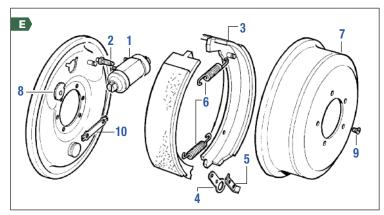


..PLB599

C Clutch Slave Cylinder & Linkage

Series II & IIA (Located at Bell Housing area)

1. Slave Cylinder, ProLine.....



E Wheel Cylinders, Shoes, Drums

		Genuine		ProLine	
1.	88", Series II, IIA, III Front Right	RNB535	\$ 90.11	PLB535	\$ 36.85
	88", Series II, IIA, III Front Left	RNB536	\$ 99.73	PLB536	\$ 29.99
	88", Series II, IIA, III Rear Right	RNB537	\$ POA	PLB537	\$ 29.99
	88", Series II, IIA, III Rear Left	RNB538	\$ POA	PLB538	\$ 29.99
	109", 2.25 Litre Front Right	RNB542	\$ POA	PLB542	\$ 29.99
	109", 2.25 Litre Front Left	RNB541	\$ POA	PLB541	\$ 29.99
	109", 2.25 Litre Rear Right	RNB535	\$ 90.11	PLB535	\$ 36.85
	109", 2.25 Litre Rear Left	RNB536	\$ 99.73	PLB536	\$ 29.99
	109", 2.6, 3.5 Litre Front Right	RNC600	\$ POA	PLC600	\$ 38.90
	109", 2.6, 3.5 Litre Front Left	RNC599	\$ 317.70	PLC599	\$ 38.90
	109", 2.6, 3.5 Litre Rear Right	RNB535	\$ 90.11	PLB535	\$ 36.85
	109", 2.6, 3.5 Litre Rear Left	RNB536	\$ 99.73	PLB536	\$ 29.99
	Defender 90 thru Oct '93 Rear Right	RNF349	\$ 289.72	PLF349	\$ 69.88
	Defender 90 thru Oct '93 Rear Left	RNF348	\$ 279.95	PLF348	\$ 69.88
	Defender 90 Rear, Right	RNL771	\$ 350.63	PLL771	\$ 38.50
	Defender 90 Rear, Left	RNL772	\$ 203.40	PLL772	\$ 38.50
	Defender 110 thru Oct '93 Rear Right	RNE635	\$ 50.47	PLE635	\$ 39.95
	Defender 110 thru Oct '93 Rear Left	RNE636	\$ 74.95	PLE636	\$ 39.95

2.	Bleed Screws for Wheel Cylinders, GenuineRNC380	\$ 3.95
	Bleed Screws for Wheel Cylinders, ProLinePLC380	\$ 0.89
	Dust Cap for bleed screws, GenuineRNF316	\$ 5.60

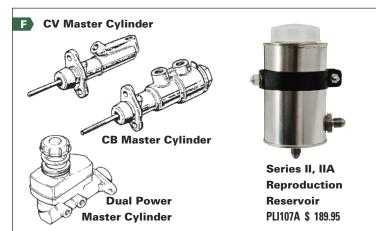
Bonded Brake Shoes sold in axle sets Enough for 2 wheels

3.	88", 90" bonded shoe axle set, front or rear, MintexPLF320M	\$ 59.95
	109" 2.25 Litre bonded shoe axle set, front only, MintexPLF343M	\$ 59.20
	2.6, 3.5 Litre bonded shoe axle set, front only, ProLinePLF344	\$ 69.25
	109", 110" bonded shoe axle set, rear only, all models, MintexPLF321M	\$ 74.55
	Series IIA, III 2.5 Litre brake shoes for handbrake, ProLinePLF342	\$ 19.95
4.	88", 90" retainer for brake shoes, GenuineRND064	\$ 15.71
5.	88", 90" locker for retainer, GenuineRND065	\$ 2.95
Br	ake Shoe Return Springs	

Bra	ke	Shoe	Return	S	5p	rir	ıgs	

6.	88" front & rear, all models thru June '80, Top, GenuineRNC16	55 \$	5.20	
	Top, ProLinePLC16	5 \$	1.55	
	Bottom, GenuineRNA99	52 \$	5.46	
	109", 110" all models with drum brakes, Front, GenuineRNA99	93 \$	5.46	
	Rear top, GenuineRNC34	15 \$	26.65	
	Rear top, ProLinePLC34	5 \$	3.95	
	Rear bottom, GenuineRNC27	73 \$	8.95	
	90" all models with rear drum brakes, Top, GenuineRNC16	55 \$	5.20	
	Top, ProLinePLC16	5 \$	1.55	
	Bottom, GenuineRNA9	52 \$	5.46	
R	rake Drums			

Br	ake Drums		
7.	88" Series II, IIA, 10", ProLine	PLC545	\$ 42.50
	88" Series III, 90" rear, 10", ProLine	PLC534	\$ 39.50
	109" Series III 2.25 Litre 1971 on, 110" '84-'93 rear, ProLine	PLC504	\$ 45.99
	109" Series II, IIA 2.25 Litre through suffix G, ProLine	PLC216	\$ 49.50
8.	Adjuster Kit does 4 adjusters (109" requires 2 kits), ProLine	PLE588	\$ 21.39
9.	Drum Screw Fits all Series, ProLine	PLA915	\$ 0.44



F Brake Master Cylinders

Series II, IIA 88 " CB,1959 - 1967, ProLinePLC228	\$ 64.50
Series IIA 88" CV, 1967 - 1968, ProLinePLC752	\$ 66.95
Series II, IIA 109" ,1959 - 1967, CB, ProLinePLC429	\$ 69.48
Series IIA 109", 1968 - 1969, CV, ProLinePLC753	\$ 105.00
Series Single System Power, except V8PLH407	\$ 69.95
Series IIA, III 88" Dual Power, GenuineRNC454	\$ POA
Series IIA, III 88" Dual Power, ProLinePLC454	\$ 138.00
Series IIA, III, 109" Dual Power, GenuineRNC762	\$ 828.93
Series IIA, III, 109" Dual Power, ProLinePLC762	\$ 129.00
Series II, IIA Reservoir, ReproductionPLI107A	\$ 189.95
CB Master Cylinder Rebuild Kit, Series 88PLF292	\$ 8.95
CB Master Cylinder Rebuild Kit, Series 109PLC625	\$ 9.95
CV Master Cylinder Rebuild Kit, Series 109RNC769	\$ 59.95

Brake Master Cylinder Servo Assembly



1.	Defender all Models up to 1991, ProLinePLD293	3 \$	199.00
	Defender all Models w/out ABS 1991 on, ProLinePLH91	l \$	139.00
	Defender all Models with ABS 1999 on, GenuineRNI170	\$	549.95
	Series IIA-III, 2.25 Petrol, GenuineRNF314	4 \$	631.15
	Series IIA-III, 2.25 Petrol, ProLinePLF314	\$	139.00
2.	Series IIA-III, Vacuum Hose, GenuineRNI718	\$	8.95

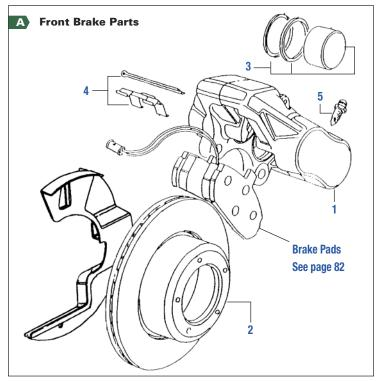




PLF314

H Brake Master Cylinders

Drake maeter cymiaere		
Defender 110 1983 - 1986, GenuineRNI706	\$:	338.98
Defender 110 1983 - 1986, ProLinePLI706	\$	69.95
Defender 90 1994 - 1997, GenuineRNF285	\$	285.57
Defender 90 1994 - 1997, ProLinePLF285	\$	179.00
Discovery I 1995 - 1999 with ABS, ProLinePLB200	\$	379.00
Discovery II 1999 - 2004 with ABS, ProLinePLD999	\$	369.00
Range Rover Classic 1988-1989, Non-ABS, ProLinePLB180	\$	259.95
Range Rover P38A, GenuineRNH682	\$	POA
Repair Kit - Brake Master Cylinder, Discovery II, GenuineRNH114	\$	80.01
Reservoir Kit Brake Master Cylinder, Defender, GenuineRNI169	\$	89.95
Cap Brake Reservoir w/Fluid Level, Defender, GenuineRNI168	\$	24.57



A Brake Calipers

1. Defender 90/110 1993-1997

Determed 30/110 1300 1337	
Defender 90, Front Caliper, RH, GenuineRNF300	\$ 820.07
Defender 90, Front Caliper, RH, ProLinePLF300A	\$ 89.50
Defender 90, Front Caliper, LH, GenuineRNF301	\$ 569.00
Defender 90, Front Caliper, LH, ProLinePLF301A	\$ 119.00
Defender 90, Rear Caliper, RH, ProLinePLB198A	\$ 69.99
Defender 90, Rear Caliper, LH, ProLinePLB197A	\$ 69.99
Defender 110, Front Caliper, RH, Solid Retainer Pin, ProLinePLF200	\$ 89.50
Defender 110, Front Caliper, LH, Solid Retainer Pin, ProLinePLF201	\$ 89.50
Defender 110, Front Caliper, RH, Split Retainer Pin, ProLinePLL942	\$ 129.00
Defender 110, Front Caliper, LH, Split Retainer Pin, ProLinePLL943	\$ 129.00
Defender 110, Rear Caliper, RH up to 1A6144, GenuineRNH346	\$ 219.00
Defender 110, Rear Caliper, RH, ProLinePLH346A	A \$ 78.50
Defender 110, Rear Caliper, LH, GenuineRNH347	\$ 219.00
Defender 110, Rear Caliper, LH, ProLinePLH347A	A \$ 78.50
Defender 110, Rear Caliper, RH 2001 on, GenuineRNI157	\$ 525.07
Defender 110, Rear Caliper, RH 2001 on, ProLinePLI157	\$ 239.00
Defender 110, Rear Caliper, LH 2001 on, GenuineRNI156	\$ 525.07
Defender 110, Rear Caliper, LH 2001 on, ProLinePLI156	\$ 239.00

	PLB191	Α
Discovery I 1994-1999		
Front Caliper, RH, w/ABS, GenuineRNB19	2 \$	401.31
Front Caliper, RH, ProLinePLB192	A \$	98.29
Front Caliper, RH, w/ABS, GenuineRNB19	1 \$	434.01
Front Caliper, LH, ProLinePLB191	A \$	98.29
Rear Caliper, RH, ProLinePLB198	A \$	69.99

69.99

39.99

Discovery II 1999-2004

Front, rotor, each, Genuine...

Rear, rotor, each, ProLine......

Rear, rotor, each, Genuine

Rear Caliper, RH, ProLine	PLB 198A	2
Rear Caliper, LH, ProLine	PLB197A	\$
Discovery II 1999-2004 & Range Rover P38A 1995-2002		
Front Caliper, RH, Genuine	RND016	\$
· · ·		

Front Caliper, RH, GenuineF	RND016 \$	3	375.11
Front Caliper, RH, ProLineF	PLD016A \$,	79.99
Front Caliper, LH, GenuineF	RND017 \$	3	375.11
Front Caliper, LH, ProLineF		;	79.99
Rear Caliper, RH, ProLineF		;	39.99
	PIDODS \$		30 00

Range Rover Classic 1987-1995

Front Caliper, 1987-1989 RH, ProLine	PLB014A	\$ 129.00
Front Caliper, 1987-1989 LH, ProLine	PLB015A	\$ 129.00
Front Caliper, ABS & Hunter, '90-1993, RH, ProLine	PLB011A	\$ 124.29
Front Caliper, ABS & Hunter, '90-1993, LH, ProLine	PLB017A	\$ 124.59
Rear Caliper, 1987-1992 RH 10mm, Genuine	RNB018	\$ 395.74
Rear Caliper, 1987-1992 RH 10mm, ProLine	PLB018A	\$ 79.99
Rear Caliper, 1987-1992 LH 10mm, Genuine	RNB010	\$ 369.95
Rear Caliper, 1987-1992 LH 10mm, ProLine	PLB010A	\$ 79.99
Range Rover Classic 1987-1995, con't		
Rear Caliper, 1993-1995 RH 12mm, Genuine	RNB198	\$ 432.64
Rear Caliper, 1993-1995 RH 12mm, ProLine	PLB198A	\$ 69.99
Rear Caliper, 1993-1995 LH 12mm, Genuine	RNB197	\$ 432.64
Rear Caliper, 1993-1995 LH 12mm, ProLine	PLB197A	\$ 69.99

Brake Rotors

2. Defender 90, 110, 130

٠.	Detender 30, 110, 130			
	Front solid rotor, each, Genuine	RNB006	\$	77.84
	Front solid rotor, each, ProLine	PLB006A	\$	39.50
	Front vented rotor, each, Genuine	RNB022	\$	86.95
	Front vented rotor, each, ProLine	PLB022A	\$	39.99
	Rear rotor, each, 110, 130, 1994-1998, Genuine	RNN954	\$	86.40
	Rear rotor, each, 110, 130 1994-1998, ProLine	PLN954	\$	39.50
	Rear rotor, each, 110, 130, 1998-2013, Genuine	RNI154	\$	98.95
	Rear rotor, each, 110, 130, 1998-2013, ProLine	PLI154	\$	36.90
	Rear rotor, each, 90 only 1994-2013, Genuine		\$	93.15
	Rear rotor, each, 90 only 1994-2013, ProLine		\$	39.00
	Range Rover Classic 1987-1995			
	Front rotor '87-1989, each, Genuine	RNB006	\$	77.84
	Front rotor '87-1989, each, ProLine		\$	39.50
	Front rotor '90-1995, each, Genuine		\$	86.95
	Front rotor '90-1995, each, ProLine		\$	39.99
	Rear rotor '87-1995, each, Genuine		\$	93.15
	Rear rotor '87-1995, each, ProLine		\$	39.00
	Range Rover P38A 1995-2002		_	00.00
	Front rotor, each, Genuine	RND028	\$	136.52
	Front rotor, each, ProLine		\$	39.99
	Rear rotor, each, Genuine		\$	
	Rear rotor, each, ProLine		\$	
	Rear, Disc Set Pair, Slotted & Drilled, ProLine			129.00
	Range Rover L322 2003 on	1 2002400	Ψ	120.00
	Front rotor, up to 3A130140, each, Genuine	RNIH909	¢	200.52
	Front rotor, up to 3A130140, each, ProLine		\$	58.99
	Front rotor, from 4A159171 up to 6A228066, each, Genuine			103.54
	Front rotor, from 4A159171 up to 6A228066, each, ProLine		\$	
	Rear rotor, up to 6A000001, each, Genuine			164.13
			\$	52.85
	Rear rotor, up to 6A000001, each, ProLine	PLП900	Ф	32.63
	Range Rover Sport 2005-2013 Front rotor, ea, 2006-2009 4.4L V8, 4.2L supercharged V8, Genuine	DMILIOEC	ф	99.50
			\$	
	Front rotor, ea, 2006-2009 4.4L V8, 4.2L supercharged V8, ProLine		\$	
	Front rotor, each, 2010-2013, 5.0 L, Genuine			149.00
	Front rotor, each, 2010-2013, 5.0 L, ProLine	PLL609	\$	69.95
	Rear rotor, each, 2006-2013 4.4L V8, 4.2L supercharged V8,	DALIOTO	Φ.	07.50
	5.0L V8 non-supercharged Genuine	KINI350	\$	97.50
	Rear rotor, each, 2006-2013 4.4L V8, 4.2L supercharged V8,	DI 10=0	_	
	5.0L V8 non-supercharged ProLine		\$	48.50
	Rear rotor, each, 2010-2013 5.0L V8 supercharged, Genuine	RNM151	\$	142.15
	Discovery I 1994-1999		_	
	Front, rotor, each, Genuine		\$	77.84
	Front, rotor, each, ProLine		\$	39.50
	Rear, rotor, each, Genuine		\$	93.15
	Rear, rotor, each, ProLine	PLB012A	\$	39.00

Front, rotor, each, ProLinePLD013A

Front, Disc Set Pair, Slotted & Drilled, ProLine......PLD013SD

Rear, Disc Set Pair, Slotted & Drilled, ProLinePLD024SD

..RND013

...RND024

..PLD024A

\$ 89.82

\$ 36.99

\$ 124.50

\$ 85.94

\$ 39.95

\$ 129.00





Defender Stainless Steel Brake Line Kits

Complete metal brake line kit for Defender 90, 110. All stainless steel pipes and fittings. Fits: Defender 90 1994-1997 NAS models. Easily adapts to all 90 models 1995-2006. Defender 110 1984-1993

Stainless Steel Brake Line Kit, NAS 90RNB9095	\$ 399.00	
Stainless Steel Brake Line Kit, 110 1984-1993RNB1104	\$ 399.00	
Brake Line Clip Kit, QTY 10RNB1104CK	\$ 34.95	
Clin. Brake Pine, each RNB757	\$ 3.57	

Brake Rotors, continued

Discovery II 1999-2004

RND013 (sold each)

Seal Kits (include all rubber seals for one caliper)		
Defender 90/110 Seal Kit Front Caliper, GenuineRNC804	\$	22.95
Defender 90/110 Seal Kit Front Caliper, ProLinePLC804	\$	3.99
Defender 90 Seal Kit Rear Caliper, GenuineRNB019	\$	14.95
Defender 90 Seal Kit Rear Caliper, ProLinePLB019	\$	4.19
Defender 110, Rebuild Kit for 2 Rear Wheel Cylinders, ProLinePLB019	\$	4.19
Discovery II, RRP38A Seal Kit Front Caliper, GenuineRND970	\$	48.06
Discovery II, RRP38A Seal Kit Front Caliper, ProLinePLD970	\$	6.99
Fixing Kits for Brake Pads		
Defender 110 NAS, Discovery I, front, solid disc, ProLinePLB204	\$	3.99
Range Rover Classic, Defender 90 NAS, front, vented, ProLinePLD161	\$	5.99
Range Rover Classic, front, non-vented, ProLinePLH320	\$	5.50
Range Rover Classic, Defender 90, Discovery I,		
rear, solid disc, ProLinePLH321	\$	4.50
Brake Pin Kit Front - Solid Disc 110 & Discovery IRNB199	\$	21.09
Bleed Screw		
Defender, Range Rover Classic, Discovery I, GenuineRNB023	\$	6.95
Range Rover P38A, Discovery II, GenuineRND966	\$	6.14
	Defender 90/110 Seal Kit Front Caliper, Genuine	Defender 90/110 Seal Kit Front Caliper, Genuine RNC804 \$ Defender 90/110 Seal Kit Front Caliper, ProLine PLC804 \$ Defender 90 Seal Kit Rear Caliper, Genuine RNB019 \$ Defender 90 Seal Kit Rear Caliper, ProLine PLB019 \$ Defender 110, Rebuild Kit for 2 Rear Wheel Cylinders, ProLine PLB019 \$ Discovery II, RRP38A Seal Kit Front Caliper, Genuine RND970 \$ Discovery II, RRP38A Seal Kit Front Caliper, ProLine PLD970 \$ Fixing Kits for Brake Pads Pefender 110 NAS, Discovery I, front, solid disc, ProLine PLB204 \$ Range Rover Classic, Defender 90 NAS, front, vented, ProLine PLB204 \$ Range Rover Classic, Front, non-vented, ProLine PLH320 \$ Range Rover Classic, Defender 90, Discovery I, RNB199 \$ Brake Pin Kit Front - Solid Disc 110 & Discovery I RNB199 \$ Bleed Screw Defender, Range Rover Classic, Discovery I, Genuine RNB023 \$



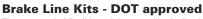
Stainless Steel

Mintex Anti-**Squeal Lube** 75ml RNP8972

> **Castrol DOT4 Brake Fluid** 32oz LMA32 \$ 14.95

Castrol

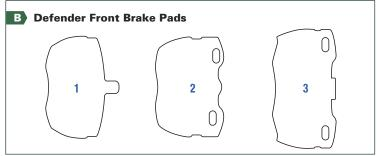
Brake Fluid DOT 4



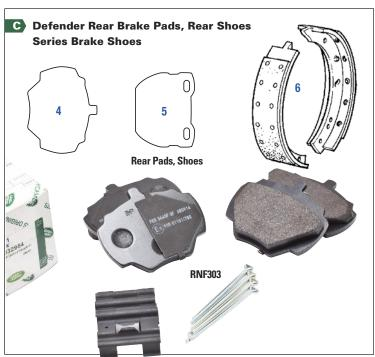
These extended flexible stainless steel brake line kits are designed for Land Rovers with lifted suspension. Replaces your rubber flex lines. Equipped with factory fittings. No adapters required. Directions included.

Stainless Steel Braided Brake Flex Line Set, Disco II '99-'04SBL6005E4	\$ 99.89
Extended Length 50mm, Brake Flex Line Set, Discovery ISBL3004E	\$ 129.00
Extended Length 100mm, Brake Flex Line Set, Discovery ISBL3005E4	\$ 99.89
Extended Length + 2" inch, Defender (will also fit std. height)SBL2003E	\$ 89.50
Extended Length + 4" inch, DefenderSBL2004E	\$ 99.50
Stainless Steel Braided Brake Lines, RRC 1992-1995SBL5006E4	\$ 199.99
Castrol DOT4 Brake Fluid, 32ozLMA32	\$ 14.95
Mintex Ceratec Anti-Squeal Lubricant, 75ml tubeRNP8972	\$ 3.95

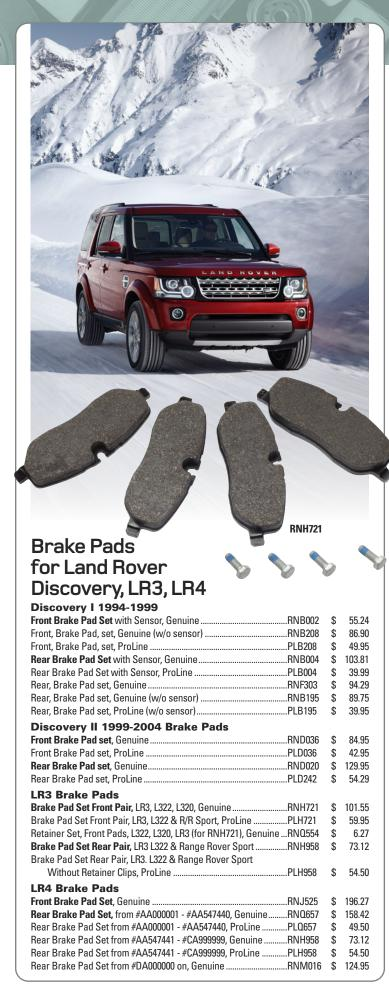
Disc Brakes



В	Defender Front Brake Pads	
1.	Front Pad Set 110 Pre-1986 Split Pin Type, ProLinePLI512	\$ 44.95
	Front Pad Set 90 1984-1986 with Axle #22L09654 with	
	Non-Vented Disc, GenuineRNB001	\$ 74.01
	Front Pad Set 90 1984-1986 with Axle #22L09654 with	
	Non-Vented Disc, ProLinePLB001	\$ 49.55
2.	Front 90 1986-1991 up to #HA701009 w/Non-Vented Disc, Genuine.RNI181	\$ 149.95
	Front 90 1986-1991 up to #HA701009 w/Non-Vented Disc, ProLinePLI181	\$ 49.29
3.	Front Pad Set 90+110 1994 on w/Vented Disc, GenuineRNF302	\$ 114.99
	Front Pad Set 90+110 1994 on w/Vented Disc and	
	90,110,130 1986-1993 w/Non-Vented Disc, ProLinePLF323	\$ 49.95
	Front 90, 110, 130 1986-1993 w/Non-Vented DiscRNF323	\$ 88.05



C	Defender Rear Brake Pads, Shoes	
4.	Rear Pad Set 90, GenuineRNF303	\$ 94.29
	Rear Pad Set, 90, ProLinePLB195	\$ 39.95
5.	Rear Pad Set, 110 1994-2001, GenuineRNH601	\$ 80.58
	Rear Pad Set, 110 1994-2001, ProLinePLH601	\$ 39.95
	Rear Pad Set, 110 2002 on, GenuineRNI162	\$ 76.16
	Rear Pad Set, 110 2002 on, ProLinePLI162	\$ 39.95
6.	Rear Brake Shoe Set 110, GenuineRNF321	\$ 369.44
	Rear Brake Shoe Set 110, ProLinePLF321M	\$ 74.55
	Rear Brake Shoe Set 90, ProLinePLF320M	\$ 59.95
	Series Brake Shoes	
	Series, Defender	
	Brake Shoe Set 88 & 90, MintexPLF320M	\$ 59.95
	Brake Shoes Rear Axle Set, 109 & 110, MintexPLF321M	\$ 74.55
	Brake Shoes Front Bonded, 109" 2.25 Litre, MintexPLF343M	\$ 59.20
	Brake Shoes Front Axle Set, 109 2.6LPLF344	\$ 69.25
	Brake Shoes, Rear 109/110RNF321	\$ 369.44





Wiper Blades for Land Rover

wiper blades for Land Rove	.	
Series IIA, III Wiper Blade, 5 mm, ProLine	PLD285	\$ 5.95
Series IIA, III Wiper Blade, 7 mm, Genuine	RNF238	\$ 14.95
Series IIA, III Wiper Blade, 7 mm, ProLine	PLF238	\$ 8.95
Series IIA, III Wiper Blade, independent wiper w/orig hook arm	PLE612	\$ 12.39
Series IIA, III Wiper Arms and Blades Kit	PLK819	\$ 19.50
Defender 90, 110, Wiper Blades, Front or Rear, Genuine	RNC948	\$ 15.99
Defender 90, 110, Wiper Blades, Front or Rear, ProLine	PLC948	\$ 5.99
Discovery I 1994-'99, Front Wiper Blade, Genuine	RNW116	\$ 12.95
Discovery I 1994-'99, Front Wiper Blade, ProLine	PLW116	\$ 5.99
Discovery I 1994-'99, Front Wiper Blade with spoiler		
(driver's side), Genuine	RNW117	\$ 13.95
Discovery I 1994-'99, Front Winter Blade, Genuine	RNH875	\$ 14.95
Discovery I 1994-'99, Rear Wiper Blade, Genuine	PLW103	\$ 7.29
Discovery I 1994-'99, Rear Winter Blade, Genuine	RNF166	\$ 17.80
Discovery I 1994-'99, Winter Wiper Blade Set of 3, Genuine	RNW112	\$ 42.99

Discovery II 1999-'04, Front Wiper Blade, Genuine	RNW113	\$ 23.99
Discovery II 1999-'04, Front Wiper Blade, ProLine	PLW113	\$ 12.99
Discovery II 1999-'04, Front Winter Blades (Pair), Genuine	RNH876	\$ 81.93
Discovery II 1999-'04, Front Winter Blades (Pair), Genuine	PLH876	\$ 55.95
Discovery II 1999-'04, Rear Wiper Blade, Genuine	RNW100	\$ 15.99
Discovery II 1999-'04, Rear Wiper Blade, ProLine	PLW100	\$ 8.97
Discovery I 1994-'99, Rear Winter Blade, Genuine	RNF166	\$ 17.80
Discovery I 1994-'99, Winter Blade Set of 3, Genuine	RNK9142	\$ 98.95
Discovery II Wiper Blade Conversion, Front, ProLine	PLK9141	\$ 47.95
RR Classic 1987 -'89, Front or Rear Wiper Blade, ProLine	PLW104	\$ 6.95
RR Classic 1990 -'95, Front or Rear Wiper Blade, ProLine	PLW111	\$ 5.99
RR Classic 1990 - '95, Front Winter Blade, Genuine	RNH875	\$ 14.95
RR P38A 1995-'02, Front Wiper Blade, Genuine	RNW107	\$ 29.95
RR P38A 1995-'02, Front Wiper Blade, ProLine	PLW107	\$ 7.59
RR P38A 1995-'02, Front Winter Blade, ProLine	PLW107W	\$ 25.15
RR P38A 1995-'02, Rear Wiper Blade, Genuine	RNW118	\$ 19.95
RR P38A 1995-'02, Rear Wiper Blade, ProLine	PLW118W	\$ 15.70
RR P38A 1995-'02, Headlamp Wiper Blade, Genuine	RND223	\$ 17.87
RR P38A 1995-'02, Winter Wiper Blade Set of 3, ProLine	PLW109	\$ 59.80
RR L322, 2002-'09, Front Wiper Blade, Genuine	RNH780	\$ 26.52
RR L322, 2002-'09, Front Wiper Blade, ProLine	PLH780	\$ 12.95
RR L322, 2002-'09, Rear Wiper Blade, Genuine	RNJ438	\$ 42.00
RR L322, 2002-'09, Rear Wiper Blade, ProLine	PLI126	\$ 5.88
RR L322, 2002-'12, LHD, Winter Wiper Blade Set of 3, Genuine	RNQ905	\$ 89.95
RR Sport, 2005-'09, Front Wiper Blade, Genuine	RNH781	\$ 36.94
RR Sport, 2005-'09, Front Wiper Blade, ProLine	PLH781	\$ 15.99
RR Sport, 2005-'09, Rear Wiper Blade, Genuine		\$ 44.19
LR3, 2008-'10, Front Wiper Blade, Genuine	RNH781	\$ 36.94
LR3, 2008-'10, Front Wiper Blade, ProLine	PLH781	\$ 15.99
LR3, 2008-'10, Rear Wiper Blade, Genuine		\$ 20.21
LR2, 2008-'10, Front Wiper Blade, Drivers side, Genuine	RNI742	\$ 29.95
LR2, 2008-'10, Front Wiper Blade, Passenger side, Genuine		\$ 36.56
LR2, 2008-'10, Rear Wiper Blade, Genuine	RNI744	\$ 28.95





Update your Defender with the latest R134A Air Conditioning system as supplied on 2004 Defenders. Our exclusive Air Conditioning Kit for Defenders incorporates many improved components and features, including better ventilation and blower capacity for a faster, colder air. Includes; Lower dash fascia unit, blowers, compressor, lines, hoses, fittings, pulley, tensioner belt, evaporator, condensor and fan unit, receiver-drier, all hardware and fitting instructions.

Defender, 200 Tdi, RHD	RNAC200R	\$ 3599.00
Defender, 200 Tdi, LHD	RNAC200	\$ 3599.00
Defender, 300 Tdi, RHD	RNAC300R	\$ 3599.00
Defender, 300 Tdi, LHD	RNAC300	\$ 3599.00
Defender Td5, RHD	RNAC500R	\$ 3399.00
Defender Td5, LHD	RNAC500	\$ 3499.00
Defender NAS, 4.0L V8, LHD	RNAC40	\$ 4189.00
Defender NAS, 3.9L V8, LHD	RNAC39	\$ 3399.00



Ignition Condenser

Series 2.25 litre		
Early Lucas, Genuine	RNE613	\$ 7.22
Early Lucas, ProLine	PLE613	\$ 3.90
Late Lucas, red or blue point sets, Genuine	RNF229	\$ 5.23
Late Lucas, red or blue point sets, ProLine	PLF229	\$ 6.99
Ducellier type	PLF228	\$ 2.42
2.6 litre 6 Cylinder, 3.5 litre V8	RNE613	\$ 7.22



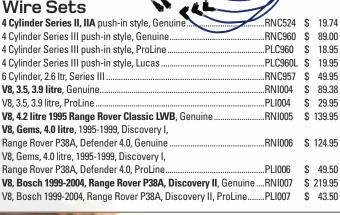
Ignition Point Sets

4 Cylinder and 6 Cylinder Early Lucas Points

Condenser and low tension lead ends slide over the round post and are "Sandwiched" between the points spring and plastic isolator. A single nut tightens these on the post, GenuineRNE595 \$ POA 4 Cylinder Late Lucas (red) Combination low tension / condenser lead clips onto the "Shepard Hook" end of the points spring......RNE637 \$ 18.08 4 Cylinder Late Lucas (red), ProLine......PLE637 \$ 3.99 4 Cylinder Late Lucas (blue) Similar as preceding, but blue. Known as sliding points.....RNF232 \$ 19.22 4 Cylinder Ducellier Two-piece points. Low tension lead attached by moving contact. Condenser mounted on outside of distributor......PLF231 \$ 4.95 24 volt FFR (Fitted for Radio) Points set Military 2.25 litre (not pictured)RNF230 \$ 67.79 V8 3.5 Litre Sliding point set......PLI738 \$ 6.99 Non-Sliding point setPLD074 \$ 11.95



Ignition Wire Sets



PLI006



Distributor Caps

So	ld separately		
1.	4 Cylinder Series II, IIA with screw-in wire ends, Genuine	RNC603	\$ 43.77
2.	4 Cylinder Series IIA, III Early Lucas, push-in, ProLine	PLC437	\$ 7.90
3.	4 Cylinder Late Lucas, Genuine	RNE596	\$ 30.25
	4 Cylinder Late Lucas, ProLine	PLE596	\$ 6.90
4.	4 Cylinder Ducellier Type Cap, ProLine	PLF185	\$ 16.95
	4 Cylinder Military 24 volt FFR, Genuine	RNC767	\$ 393.12
	6 Cylinder, ProLine	PLC628	\$ 9.80
	V8, Genuine	RNI001	\$ 59.98
	V8 Lucas ProLine	PI 1001	\$ 18 50

	V8, Genuine	RNI001	\$ 59.98
	V8, Lucas, ProLine	PLI001	\$ 18.50
D	istributor Rotors (sold separately)		
1,2	LEarly Lucas, ProLine	PLE633	\$ 4.96
3.	Late Lucas, ProLine	PLE634	\$ 4.75
4.	Ducellier Type Cap, ProLine	PLF186	\$ 4.95
	6 Cylinder, Genuine	RNF178	\$ 4.79
	V8, Genuine	RNI002	\$ 27.88
	V8, ProLine	PLI002	\$ 5.99

Snark Plugs

opai ki lago	
RRC, Discovery I, Defender, Range Rover P38A, GenuineRNI003	\$ 6.49
RRC, Discovery I, Defender, Range Rover P38A, NGKPLI003	\$ 2.84
RRC, Discovery I, Defender, Range Rover P38A, ChampionPLI003C	\$ 3.99
Platinum - Discovery II, Range Rover P38A, BoschRNI034	\$ 14.66
Spark Plug DBL Platinum Discovery II, ProLinePLI034	\$ 11.95
2.25 Petrol 8:1	\$ 2.99
2.25 Petrol 7:1RNE619	\$ 3.99
2.6 litre	\$ 3.99
Range Rover L322, '03-'05RNN079	\$ 34.95
Range Rover L322, '06 onRNI360	\$ 12.95
Range Rover, Early RoW, point ignition, up to engine suffix "F"PLI305	\$ 4.65

Coil Pack Assembly, 4.0,4.6 Gems P38A, Discovery II......PLD310 \$ 199.29

Ignition Coils

Ignition Coils		
4 Cylinder and 6 Cylinder, ProLine	PLE522	\$ 19.99
3.9 litre and 4.2 litre	1//	
Bosch ignition coil for EFI	RNE509	\$ 178.11
Ignition Coil 3.9L Bosch, ProLine	PLE509	\$ 99.95
Ignition Coil V8 Lucas, Range Rover Classic 3.5L V8, EFI	PLI028	\$ 39.95
4.0, 4.6 ltr P38A, Discovery II, individual unit only	RNI110	\$ 89.95
4.0, 4.6 ltr P38A, Discovery II, Coil Pack Assembly complete	RND523	\$ 339.96

				1
A A A A A A A A A A A A A A A A A A A				
	SI	1	/E	
Constant				
Engine Air Filters				
Defender NAS 90,110 V8, Genuine	RNF950	\$	14.95	
Defender NAS 90,110 V8, ProLine	PLF950	\$	7.95	
V8 Carburetor	RNL394	\$	69.22	
200 Tdi Diesel, Genuine		\$	39.95	
200 Tdi Diesel, ProLine		\$	17.95	
300 Tdi Diesel, Genuine		\$	28.34	
300 Tdi Diesel, ProLine		\$	15.99	
Td5 Diesel, Genuine		\$	18.52	
Td5 Diesel, ProLine	PLF14/	\$	11.95	
2.4, 2.2 TDCi Diesel, 2007-2015, Genuine		\$	45.27	
2.4, 2.2 TDCi Diesel, 2007-2015, ProLine		\$	18.90	
4 Cyl, 2.5 Defender, Genuine		\$	31.26	
V8 Discovery I 1994-1999, Genuine		\$	10.47	
V8 Discovery I 1994-1999, ProLine		\$	7.50	
V8 Discovery II 2000-2004, Genuine	RNF147	\$	18.52	
V8 Discovery II 2000-2004, ProLine	PLF147	\$	11.95	
V8 Range Rover Classic 1974-1995				
1974-1985, (2 req), Genuine	RNF012	\$	11.95	
1986-1994, Genuine	RNF950	\$	14.95	
1986-1994, ProLine		\$	7.95	
RRC 1995, Genuine		\$	10.47	
RRC 1995, ProLine		\$	7.50	
V8 Range Rover P38A 1995-2002		φ	7.50	
	DNIF011	ф	22.01	
Gems '95-'96, '98 #WA376580 -> #WA385948, Genuine		\$	22.01	
Bosch '99-02, Gems '97-98 #WA385949 on, Genuine		\$	18.52	
Bosch '99-02, Gems '97-98 #WA385949 on, ProLine	PLF14/	\$	11.95	
4.4, 4.2, 5.0 Litre Range Rover L322 2003-2012		_		
2003-2005, 4.4 Litre, Genuine		\$	63.48	
2003-2005, 4.4 Litre, ProLine		\$	37.95	
2006-2010, 4.4 NA, 4.2 Litre Supercharged, Genuine		\$	50.67	
2006-2010, 4.4 NA, 4.2 Litre Supercharged, ProLine	PLI548	\$	14.90	
2010 on, 5.0 Litre, Genuine	RNQ949	\$	33.79	
4.4, 4.2, 5.0 Litre Range Rover Sport L320				
4.2, 4.4 Litre, Genuine	RNI346	\$	29.00	
4.2, 4.4 Litre, ProLine		\$	9.50	
5.0 Litre, ProLine	RN0949	\$	33.79	
V8. V6 LR3 2004-2009. Genuine		\$	29.00	
LR3 Air Filter Element, ProLine		\$	9.50	
LR2 2008-2010, Genuine	DNI710	\$	29.95	
		Τ.		
600,000	RNI346	\$	29.00	
LR4 4.0 Litre, ProLine	PLI346	\$	9.50	
LR4 5.0 Litre, Genuine	RNQ949	\$	33.79	
Evoque 2.0 Litre, Genuine	RNQ950	\$	24.95	
Oil Eilton Ain Eilton	7			
Oil Filter, Air Filter				
Change Kits O				
(includes; oil filter, air filter, washers)				
300 Tdi , Filter Change Kit, Defender 90/110	RNKnnn1	2	39.50	
200 Tdi , Filter Change Kit, Defender 90/110 1989-94			39.50	
•			00.00	
4 Cylinder 2.5 NA & 2.5 Turbo, Filter Change Kit, D90/110 2.5L N	IA DIESEL 83		20 E0	

Genuine Hub Seal Kits Includes Genuine hub seal, hub gasket, hub seal race and locker for hub nut.	LANGE CONTRACTOR OF THE PARTY O	VD- OVER
Series II, IIA, & III (4 req), Genuine	RNK552 \$	\$ 28.95
Defender 90/110 1993-1997 (4 req), Genuine	RNK5623 \$	11.99
Hub Seal Kit Front Spindle, Defender 110		
Hub Seal Kit Rear Spindle, Defender 110	RNK5625 \$	\$ 44.95
Discovery I 1994-1999 Hub Seal Kit (4 req), Genuine	RNK5623 \$	11.99
Range Rover Classic		
1987-'89, Hub Seal Kit (4 req), Genuine	RNK5621 \$	\$ 46.95
1990-'92, Hub Seal Kit (4 req), Genuine	RNK5622 \$	11.95
1993-'95, Hub Seal Kit (4 req), Genuine	RNK5623 \$	11.99

D90/110 2.5L Turbo Diesel '87-91

Oil Filters

Oil Filler 2	4.0	
V8 Range Rover Classic, RR P38A, V8 Discovery I & II, Defender 2.5, 3.5, 3.9,		
2.5 diesel, 200, 300 Tdi, Genuine	\$	14.90
ProLine	\$	6.29
V8, Tdi, 4 Cyl, 2.5L Extra Capacity, ProLinePLI775	\$	12.95
V8 Range Rover, L322, 2003-2005 w/ BMW engine, GenuineRNI367	\$	14.66
V8 Range Rover, L322, 2003-2005 w/BMW engine, ProLinePLI367	\$	10.99
V8 4.2 litre, 4.4 litre LR3, L322 Range Rover 2006 on, GenuineRNH968	\$	13.99
V8 4.2 litre, 4.4 litre LR3, L322 Range Rover 2006 on, ProLinePLH968	\$	6.50
V8 5.0 litre, RR, RR Sport, LR4, GenuineRNN807	\$	30.38
V8, 101 Forward Control, GenuineRND503	\$	26.98
V6 4.0 litre LR3 & LR4, GenuineRNL138	\$	14.27
V6 4.0 litre LR3 & LR4, Genuine	\$	6.99
VO Z./ IIII E DOL LIDO CI UN ODUIT. GEITUITE	\$	15.51
6 Cylinder LRZ, 2008-2012, GenuineKIN1/20	\$	12.24
6 Cylinder 2.6 litre NADA 109", petrol, Genuine	\$	7.32
6 Cylinder 2.6 litre NADA 109", petrol, ProLinePLE589	\$	12.69
6 Cylinder 2.5 litre Freelander, petrol, GenuineRND504	\$	9.95
5 Cylinder 2.5 litre Td5 diesel, engine oil, Genuine RNF001 RND269	\$	11.24
5 Cylinder 2.5 litre Td5 diesel, engine oil, ProLinePLD269	\$	7.95
5 Cylinder 2.5 litre Td5, Centrifuge element, GenuineRNH251	\$	29.95
5 Cylinder 2.5 litre Td5, Centrifuge element, GenuinePLH251	\$	7.99
4 Cylinder 2.3, 2.5 litre Defender 90/110, petrol, GenuineRNF001	\$	14.90
4 Cylinder 2.3, 2.5 litre Defender 90/110, petrol, ProLinePLF001	\$	6.29
4 Cylinder 2.4, 2.2 TDCi 2007-2013, Element type, GenuineRNI726	\$	13.66
4 Cylinder 2.4, 2.2 TDCi 2007-2013, Element type, ProLinePLI726	\$	10.95
4 Cylinder, 2.2 TDCi 2014-2015, Cannister type, GenuineRNQ994	\$	16.55
4 Cylinder 2.5, 2.5 turbo, 200 Tdi, 300 Tdi diesel, GenuineRNF001	\$	14.90
4 Cylinder 2.5, 2.5 turbo, 200 Tdi, 300 Tdi diesel, ProLinePLF001	\$	6.29
4 Cyl 2.25 litre Ser IIA, III, petrol / diesel, 5.5" canister, GenuineRNE590	\$	11.95
4 Cyl 2.25 litre Ser IIA, III, petrol / diesel, 5.5" canister, ProLinePLE590	\$	6.95
4 Cyl 2.25 litre Ser IIA, III, petrol / diesel, 7.5" canister, GenuineRNE591	\$	POA
4 Cyl 2.25 litre Ser IIA, III, petrol / diesel, 7.5" canister, ProLinePLE591	\$	8.75
4 Cyl 2.0 litre Ser I, petrol, GenuineRNE589	\$	7.32
4 Cyl 2.0 litre Ser I, petrol, ProLinePLE589	\$	12.69
4 Cyl LR2, 2013, GenuineRNQ927	\$	9.89
4 Cyl Evoque, 2012, GenuineRNQ927	\$	9.89
THE RESERVE OF THE PARTY OF THE	V 200	Chi dilina di Chi

Gaskets & Head Gasket Sets

Includes all gaskets and seals to overhaul your cylinder head(s).		
V8, 3.5 Steel Head Gasket & Valve Cover Gasket, ProLinePLM015	\$	69.00
V8, 3.9, 4.0, 4.2 litre, Latest OEM upgrade kit with composite head gasket		
and rubber valve cover gaskets, ProLinePLM083	\$	79.89
V8, 3.9, 4.0, 4.2 litre, Premium Cylinder Head Gasket Set, ProLinePLM083A	\$	199.00
6 Cylinder 2.6 Petrol, ProLinePLE602	\$	49.99
4 Cylinder 2.25 Diesel, ProLinePLF309	\$	29.50
4 Cylinder 300 Tdi, ProLinePLH701	\$	99.50
Head Gasket, 4 Cylinder 2.25L Diesel, GenuineRNC993	\$	80.82
Head Gasket, 4 Cylinder 2.25L Diesel, ProLinePLC993	\$	29.95
Head Gasket, 4 Cylinder 2.25, 2.5L Petrol, GenuineRNC969	\$	41.90
Head Gasket, 4 Cylinder 2.25, 2.5L Petrol, ProLinePLC969	\$	29.95
Head Gasket, V8 3.9, 4.0, 4.6L Fibre Type, GenuineRNM012	\$	63.06
Head Gasket, V8 3.9, 4.0, 4.6L Fibre Type, ProLinePLM012	\$	19.99
Head Gasket, 6 Cylinder 2.6 L, ProLinePLF296	\$	21.95
Head Gasket, 4 Cylinder 300 Tdi, 1 Hole 1.37mm, GenuineRNH704	\$	111.48
Head Gasket, 4 Cylinder 200, 300 Tdi, 1 Hole 1.37mm, ProLinePLH704	\$	36.75
Head Gasket, 4 Cylinder 300 Tdi 2 Hole 1.48mm, GenuineRNH705	\$	77.52
Head Gasket, 4 Cylinder 200, 300 Tdi 2 Hole 1.48mm, ProLinePLH705	\$	36.75
Head Gasket, 4 Cylinder 300 Tdi 3 Hole 1.59mm, GenuineRNH706	\$	72.04
Head Gasket, 4 Cylinder 200, 300 Tdi 3 Hole 1.59mm, ProLinePLH706	\$	36.75
Head Gasket, 4 Cylinder 300 Tdi 1.69mm Late Style, GenuineRNH707	\$	78.96
Head Gasket, 4 Cylinder 200, 300 Tdi 1.69 for Res, ProLinePLH707	\$	36.75
Block Gasket Set Inc. gaskets, sealing washers used in block and front cov	er.	
All V8 does not include crank shaft oil seals, ProLinePLF311	\$	24.69
4 Cylinder 300 Tdi, does not include crank shaft oil seals, ProLine PLH702	\$	42.59
Full Engine Gasket Sets Includes all gaskets and seals to overhaul your ent		
4 Cylinder 2.25 Petrol, ProLinePLF308	\$	39.99
4 Cylinder 2.25 Diesel , ProLine	\$	29.80
		45.50
Td5 Valve Cover Gasket, GenuineRNL309	\$	50.39
Cylinder Head Bolt Kit, V8 Petrol, GenuineRNK0134		
Cylinder Head Bolt Kit, V8 Petrol, ProLinePLK0134	\$	42.50

.....RNK0003 \$ 39.50

Mechanical Fuel Pumps

Series II, IIA, III gasket included		
2.25 Litre, Petrol, ProLine	PLC349	\$ 39.50
2.25 Litre, Diesel, ProLine	PLF299	\$ 49.50
Defender PLC349		
200 Tdi diesel, ProLine	PLF299	\$ 49.50
300 Tdi diesel, Genuine	RNI695	\$ 247.19
300 Tdi diesel, ProLine	PLI695	\$ 48.50

Fuel Tanks





Series 88" and 109" Regular, Petrol & Diesel, ProLinePLC362	\$ 199.00
Series IIA & III Fuel Tank Auxiliary & Ex-MoD, ProLinePLF360	\$ 399.00
Series III 109", Rear Steel Fuel Tank, ProLinePLH650	\$ 264.00
Fuel Sender for PLH650, ProLinePLH652	\$ 59.95
Range Rover Classic 1971-1985 style, ProLinePLH515	\$ 329.00
Defender 110 NAS, Range Rover Classic 1987-1991, ProLinePLE114	\$ 199.00
Cradle for PLE114, ProLinePLE116	\$ 69.99
Locking ring for sender, Series III, Defender 110, RRC, Genuine RNC886	\$ 12.95
Sealing ring for sender, Series III, Defender 110, RRC, Genuine RNC887	\$ 5.95
Defender 110 Diesel up to 1999, Rear Steel Fuel TankPLN180	\$ 229.00
Defender 90, Side Mount Fuel TankPLI135	\$ 295.00
Defender 90 NAS, Fuel Tank Assembly KitRNK660A	\$ 779.95

Fuel Pumps, Sending Units

ruei Pumps, Sending Units 🦼		
Series IIA & III 2.25 Diesel, Fuel Pump, Genuine		\$ POA
Series IIA & III 2.25 Diesel, Fuel Pump, ProLine	PLF299	\$ 49.50
Fuel Sender, Series 109 SW, Positive Ground, ProLine	PLC750	\$ 129.00
Fuel Sender, Series IIA & III Petrol, NEG Earth, Forward Tank	RNE494	\$ 214.03
Range Rover Classic 1987-1990, Fuel Pump, ProLine	PLF131	\$ 86.95
Range Rover Classic up to LA464553, OEM Fuel Pump, ProLine	PLF131A	\$ 199.00
Range Rover Classic 1991-1995, Fuel Pump, Genuine	RNF132	\$ 308.82
Range Rover Classic 1991-1995, Fuel Pump, ProLine		\$ 99.50
Fuel Sender, Range Rover Classic, Genuine	RND305	\$ POA
Fuel Sender, Range Rover Classic Early, ProLine	PLI292	\$ 49.95
Defender 90, 1994-1997, Rear Tank NAS, Genuine	RNE131	\$ 353.00
Defender 90, 1984-1993, Side Tank, ProLine	PLI774	\$ 42.90
Defender V8, Fuel Pump External	RNL678	\$ 243.17
Defender 90/110, Fuel Pump, Side Tank Petrol	PLL819	\$ 89.90
Defender 90 Td5, Fuel Pump Tank Unit, Genuine	RNI296	\$ 554.28
Defender 90 Td5, Fuel Pump tank Unit, ProLine	PLI296	\$ 129.99
Defender 110 NAS V8 fuel pump, ProLine	PLF131	\$ 86.95
Defender 110 NAS OEM Fuel Pump with steel fuel tank, ProLine	PLF131A	\$ 199.00
Defender 110 Rear Tank, Fuel Pump Assy Low Press	PLL768	\$ 59.95
Defender 110, Sending unit up to 1998, Genuine		\$ 149.95
Defender 300 Tdi, Fuel Pump, Genuine	RNI695	\$ 247.19
Defender 300 Tdi, Fuel Pump, ProLine	PLI695	\$ 48.50
Defender 110 TD5, Fuel Pump & Sending Unit, Genuine	RNL876	\$ 701.66
Defender 110 TD5, Fuel Pump & Sending Unit, ProLine	PLL876	\$ 528.00
Fuel Sender, Defender 110 Diesel, Genuine		\$ 114.95
Fuel Sender, Defender 110 Diesel, ProLine		\$ 49.95
Fuel Sender, Defender 110 Diesel 4 CYL to 2007		\$ 51.45
Discovery I 1994-1997, Fuel Pump, Genuine	RNF132	\$ 308.82
Discovery I 1994-1997, Fuel Pump, ProLine	PLF132	\$ 99.50
Discovery I 1997-1999, from VA737154, Fuel Pump, Genuine		\$ 601.03
Discovery I 1997-1999, from VA737154, Fuel Pump, ProLine	PLF148	\$ 395.00
Discovery II w/black connector, Fuel Pump	RNH295	\$ 479.44
Discovery II w/o black connector, Fuel Pump		\$ 417.93
Range Rover P38A 1995-97, FUEL PUMP - PETROL		\$ 502.66
Range Rover P38A 1999+ Fuel Pump/Sender	RND264	\$ 767.60
Freelander, Fuel Pump & Gasket, Genuine	RNQ662	\$ 510.96




Replacement Carburetors

Weber, Series IIA & III 2.25 Litre34ICH	\$ 215.00
Reproduction Zenith, Series IIA & III 2.25 LitrePLC959	\$ 136.50
Adapter Ring Zenith Carb, from Intake elbow to carb, ProLinePLC375	\$ 7.95
Adapter Base Assembly, Zenith Carburettor, Series IIA-IIIPLF357	\$ 79.95

Carburetor Rebuild Kits

Zenith 1967-1983 Series IIA-III, 2.25 Rebuild Kit, ProLinePLC622	\$ 21.99
Zenith Carburetor Rebuild Kit, GenuineRNC622	\$ 352.93
Zenith Carburetor Gasket Set, GenuineRNC623	\$ 25.76
Weber 34ICH Rebuild kit, ProLineWEBERKIT	\$ 29.60




Power Steering Pumps, Fuel Filters, Fuel Caps





Power Steering Pumps

Leaky power steering pump, groaning noises, erratic steering feel and heavy steering effort? Chances are you need a new power steering pump. When fitting new power steering components, keep your system clean with fresh fluid.



NEW Radiators

2.25 Litre, Series IIA-III 4 core style radiator requires top hose RNC510

and bottom hose PLE407 when fitting to Series II-IIA, Genuine...RNC513 \$ 2.25 Litre, Series IIA-III 4 core style radiator, ProLine......PLC513 2.25 Litre, Series IIA-III 3 core style radiator requires top hose RNC510

Discovery II PLD495

and bottom hose PLE407 when fitting to Series II-IIA, ProLine PLC513A \$ 298.00 Discovery I 1994-1999 with automatic transmission, GenuineRNC062 \$ 1080.27 Discovery I 1994-1999 with automatic transmission, ProLinePLC019A \$ 399.00 Discovery I 1994-1997 with manual transmission, GenuineRNC060 \$ 1116.88 Discovery I 1994-1997 with manual transmission, ProLine.....PLC060 \$ 469.95 Plastic Fill Plug, Radiator, GenuineRNC997 \$ 3.79

Brass Fill Plug, Radiator, ProLinePLC997 \$
Washer, For Brass or Plastic Fill Plug, ProLinePLC996 \$ Brass Fill Plug, Radiator, ProLinePLC997 \$

3.79 Washer, For Plastic Fill Plug, ProLinePLC996 \$ 0.49 Range Rover P38A Radiator Assembly, 1995-'98, GenuineRND357 \$ 536.05 Range Rover P38A Radiator Assembly, 1999-'02, Genuine.....RNI759 \$ 555.86 Range Rover P38A Radiator Assembly, 1999-'02, ProLinePLI759 \$ 289.00 Defender 1993-1997 NAS 90/110 V8 Radiator Assembly, Genuine .. RNE130 \$ Defender 1993-1997 NAS 90/110 V8 Radiator Assembly, ProLinePLE130

Defender Td5 w/EGR, GenuineRNH256 \$ 494.98

Defender Td5 w/EGR, ProLinePLH256 \$ Defender 300 Tdi Radiator with intercooler, ProLine.....PLD500 \$ 629.00 Defender 300 Tdi Radiator, ProLinePLH255 \$ 319.00 Defender 200 Tdi Radiator, ProLinePLD496 \$ Defender 3.5L V8 twin carb, ProLinePLL885 \$ 249.95 Defender 2.5L Turbo Diesel, ProLinePLL918 \$ 398.00 Discovery II 1999-2004 Radiator, ProLinePLD495 \$ 279.00 Range Rover 2003-05 L322 4.4 Litre, ProLine......PLI516 \$ 369.00 Range Rover 2006-09 L322 4.4, 4.2 Litre Supercharged, ProLinePLM150 \$ 279.95

NEW Revotec Premium Electric Fan Kits





Defender and Series V8 RNA3006

Revotec Electric Fan Conversion Kits

Defender 200 / 300 Tdi (single fan)......RNA3005 \$ 399.00 Defender and Series V8 (twin fans)......RNA3006 \$ 399.00

Series III 2.25, 2.6L Front **Radiator Panel**

FITS: Series III 1972-1984 All models except V8. Will easily adapt to late Series IIA models with head lamps in wings. PLB959 \$ 379.00



CHAS43

Radiator Repair Panels

Weld in replacement for lower section of radiator panel.

Series IIA & III w/headlamps in the wings. CHAS43 \$ 69.95

Series IIA & III w/headlamps in the grille. CHAS42 \$ 54.95





Basic Engine Service Kits

V8 Kits Include: Oil Fllter, Oil sump drain washer V8 - Range Rover, DefenderRNK9300 \$ 15.95 V8 - Discovey I......RNK9301 \$ 14.95 Defender 300 TDI Kit includes: Air Filter, Oil Filter and Fuel Filter 300 TDI Filter Change Kit......RNK0001 \$ 39.50 **200 Tdi**, Filter Change Kit, Defender 90/110 1989-94......RNK0002 \$ 39.50 4 Cylinder 2.5 NA & 2.5 Turbo, Filter Change Kit, D90/110 2.5L NA Diesel '83-93





NEW 75 AMP FOR SERIES III PLF19375A

Alternators 8 Generator

Series III 12 Volt Lucas Style Alternator, ProLinePLF193 \$ 99.50 NEW 12 Volt High Output 75A Alternator for Series III, ProLinePLF19375A \$ 149.00 Series Generator, Original Equipment, all 2.25 Litre petrol and diesel engines from 1959-1971.....RNE647 \$ 143.00 Defender 2.5 NA Diesel, 2.5 Turbo Diesel, 200 TDI, 2.5 Petrol, 3.5 V8......PLD498 \$ 199.00 300 TDI, 65 AMP, Defender 90, 110, GenuineRNH259 \$ 624.48 300 TDI, 65 AMP, Defender 90, 110, ProLinePLH259 \$ 245.00 300 TDI, 100 AMP, ProLinePLL958 \$ 299.00 3.9 Litre V8, Defender 90/110 NAS, ProLinePLE846 \$ 209.99 4.0 Litre V8, Defender 90 NAS 1997, ProLinePLE870 \$ 269.00 Td5, Alternator Assembly, ProLinePLH260 \$ 569.00 **Discovery I** 120 ampPLE870 \$ 269.00 Discovery I 3.9 litre,1994-1995, 67mm, 7 groove pulley for serp belt..PLE863 \$ 199.00 Discovery II, 130 amp Bosch......PLH261 \$ 279.00 Range Rover Classic, 1987-'88......PLD498 \$ 199.00 Range Rover Classic, 1993-'94, 100 amp 4 groove pullyPLE846 \$ 209.99 RRC, from SA647650, 52mm, 7 groove pulley for serp belt......PLE870 \$ 269.00 Range Rover P38A from VA346795 to WA410481,120 AMP, 52mm,PLE870 \$ 269.00 7 Grove Pulley......









Assemblies		,
V8 Early Twin Carb	PLI533	\$ POA
V8 EFI thru 2004, except Range Rover thru 2002	PLE867	\$ 289.00
2.25 & 2.6 Petrol, Hi-Torque, ProLine	PLI029	\$ 289.00
2.3, 2.5 Petrol	PLL879	\$ 198.95
2.25 Diesel	PLF198	\$ 249.00
200 & 300 Tdi, 2.5 NA, 2.5 Turbo Diesel, New Bosch	PLD294	\$ 429.00
Td5 Diesel, Defender & Discovery, ProLine	PLI728	\$ 329.95

iday Gifts



5. RNF364





7. RNI564



8. RNC161

UNLEADED FUEL ONLY 9. RNE457



3. PLE331 4. PLE332



Pint Glass RNG2092 \$ 8.95



Land Rover Badge 3-Hook Key Holder Cool wooden key hanger, made in the UK. RNGKEYH \$ 19.95







ROVERS NORTH











PLF700

PLF700A

Land Rover Name Plates

Name Plate Cast Alloy "Land Rover" Series IIA-III, ProLine	PLF700A	\$ 56.50
Name Plate Stamped "Land Rover" Series IIA-III, ProLine	PLF700	\$ 39.99
Name Plate Cast Alloy "Land Rover Station Wagon"	RNA0113	\$ 65.00
Name Plate Cast Alloy "Land Rover Defender 90 NAS"	RNA0090	\$ 55.99
Name Plate Cast Alloy " Land Rover Defender 110 NAS"	RNA0110	\$ 55.95
Overseas Owners Shield in cast bronze	RNA0234	\$ 59.95

Land Rover Stickers. Decals

Rovers North

_			
1.	Rovers North 1979-2017 Rallye Plate StickerRNA1247	\$	0.49
2.	Sticker, Rovers North 109"RNS787	\$	0.01
3.	Label Heater Control, Defender, ProLinePLE331	\$	8.95
4.	Label Fan Control, Defender, ProLinePLE332	\$	8.95
5.	Land Rover Special Vehicles Sticker 4"x 2"RNF364	\$	6.83
6.	Decal "V8" Front Wing Defender Silver, GenuineRNH873	\$	30.25
7.	Unleaded Fuel Label, GenuineRNI564	\$	6.69
8.	Label, "Diesel Fuel", GenuineRNC161	\$	4.72
9.	Label, "Unleaded Fuel Only", GenuineRNE457	\$	14.33
10.	"Defender" Front Silver/Black Decal (90), GenuineRNC921	\$	17.26
11.	Decal "Land Rover" Front Defender, GenuineRNC930	\$	70.24
12.	Decal Union Jack 2.85" x 4.375"RNA1237	\$	4.95
13.	Land Rover GB Oval StickerRNF388	\$	5.75
1/	Diff Look Worning Lobel Convine	ė	E 00

1. RNA1247



Series 109 Expedition **Beverage Opener**

Crack open your favourite beverage Rovers North style. Hand made in New England, our stainless steel beverage opener will do it every time. RNAB01 \$ 10.90





Gift Certificates

Pamper your honey with Rovers North money! Additional amounts available, please call.

RNGC25\$	25.00
RNGC50\$	50.00
RNGC100\$	100.00
RNGC200\$	200.00



Genuine Vermont Maple Syrup Nothing beats 100% pure Vermont Maple syrup. Perfect for pancakes, waffles and ice cream, does wonders in baked goods and sweetens any sauce. Better tasting and healthier than corn syrup. Addictive in coffee. Produced just down the road from Rovers North, sugaring is Vermont's most sustainable and viable agriculture. Maple syrup makes the perfect holiday gift. Trust us, nobody returns or exchanges Pure Vermont Maple Syrup!

Leaky's Own DIY Additive

Louky 5 Own Dir Additivo,			
Pure Vermont Maple Syrup, 16 oz	RNS473	\$ 14.99	
Pure Vermont Maple Syrup, 32 oz	.RNS0032	\$ 23.50	
Pure Vermont Maple Syrup, 64 oz	.RNS0064	\$ 36.50	
Pure Vermont Maple Syrup, 128 oz	.RNS0128	\$ 58.00	





Snow Shield for Defender Heater Intake

Injection moulded black ABS plastic cover for wing top heater intake. Protects heater from ice and snow build up and improves heater performance while driving in rain and snow storms. A must for Defenders operating in northern climates. Easy to install, includes mounting hardware. FITS: Defender models 1983-2015.

LHD RNA2102 \$ 49.95 RHD RNA2105 \$ 49.95

Rovers North Radiator Muffs

In the snowbelt, this simple accessory will make a big difference in your Land Rover's winter performance. By controlling the airflow through the radiator in freezing weather, the engine can run at its optimum operating temperature. This means reduced engine wear and increased heater output. Features superior materials and construction for improved durability and function.

1:72 Scale Land Rover Models are as cute as a pin



RNG2156

The perfect micro-sized stocking stuffer, these 1:72 scale models also make great desktop entertainment. Includes clear display case and black base. Not suitable for children under 3 years of age. Cararama Models

1:72 Scale, SIII 109" Station Wagon, BlueRNG2159B	\$ 2	2.99
1:72 Scale, SIII 109" Station Wagon, GreenRNG2159G	\$ 2	2.99
1:72 Scale, SIII 109" Station Wagon, LimestoneRNG2159L	\$ 2	2.99
1:72 Scale, SIII 109" Station Wagon, RedRNG2159R	\$ 2	2.99
1:72 Scale, SIII 109" Set with CaseRNG2156	\$ 8	B.95



Shop for more Holiday Gifts roversnorth.com/gifts

1:43 Scale **Land Rover** Models

Cararama Models

About twice the size of the smaller 1:72 scale, these make great stocking stuffers too. Not suitable for children under 3 years of age.





RNG2157R



This Defender 110 is larger than a 1:43 scale and make great stocking stuffers. Front doors open. Not suitable for children under 3 years of age.

1:32 Scale, Defender 110, OrangeRNG2158 \$ 8.95





Wooden Defender Model Kits

These wooden model kits will amaze you! Available in 1:18 semi-scale or miniature scale, made from laser cut 3mm Baltic

Birch plywood, they are unpainted kits ready to assemble. The 1:18 semi-scale kits measure (Defender 90 7.67" L, Defender 110 9.85" L). Miniature kits measure (Defender 90 4.25" L, Defender 110 5" L, Series IIA, III 3.75" L). Miniature Defender 90,110 kits include all accessories, Series IIA kit does not.

The base model 1:18 semi-scale kits are ready for

accessorizing. Add a roof rack kit, front hood spare wheel kit, or a rear door wheel kit. Defender 90 Roof Rack kit includes: roof rack, roof rack lights, front bull bar w/lights, two surfboards, sump guard and pick and shovel. Defender 110 Roof Rack kit includes: the same except, 2 sand mats instead of surfboards. Hood Spare Wheel and Rear Spare Wheel Kits includes specific hood (or door) and wheel. Don't forget a Sankey Trailer, supplied with High-Lift Jack and 2 Jerry Cans, for the full effect! Note: If adding the Hood Spare Wheel and or Rear Spare Wheel accessory kits, these are required while building base kits, and can't be added later. Tools required to build; medium viscosity CA superglue, 320 sandpaper and a small emeryboard file.

Not suitable for children under 6 years of age, recommended adult supervision. Assembly drawings are included with each kit. Models can be painted while building, detailed and modified for a personalized look or kept in the original wood patina.

1:18 Semi-Scale Base Wooden Model Kits

Wooden Model Kit, Defender 90RNGWK90	\$ 33.95
Wooden Model Kit, Defender 110RNGWK110	\$ 33.95
Wooden Model Kit, Series IIA ToplessRNGWKIIA	\$ 29.95
Wooden Model Kit, Series IIA Hard TopRNGWKIIAHT	
Wooden Model Kit, Series III Hard TopRNGWKIII	



Optional 1:18 Semi-Scale Kit Accessories

Wooden Accessory Roof Rack Kit, Defender 90	RNGWK90RR	\$ 7.95
Wooden Accessory Roof Rack Kit, Defender 110	RNGWK110RR	\$ 7.95
Wooden Accessory Hood Spare Wheel Kit, Defender 90, 110.	RNGWKDHS	\$ 3.95
Wooden Accessory Rear Spare Wheel Kit, Defender 90, 110	RNGWKDRS	\$ 3.95
Wooden Accessory Hood Spare Wheel Kit, Series	RNGWKSHS	\$ 3.95
Wooden Accessory Rear Spare Wheel Kit, Series	RNGWKSRS	\$ 3.95
Wooden Accessory Sankey Trailer Kit	RNGWKSAN	\$ 7.95



Miniature Wooden Model Kits

Miniature Wooden Kit, Defender 110 (incl. accessories)	.RNGWK110M	\$	17.95
Miniature Wooden Kit, Defender 90 (incl. accessories)	.RNGWK90M	\$	17.95
Miniature Wooden Kit, Series IIA	.RNGWKIIAM	\$	17.95
Miniature Wooden Kits, Set of 3	RNGWKSET	Ś	49.95



shown.

RNGWKDHS

Holidaz Gifts



Women's Land Rover Defender 110 Holiday Women's, Navy (M, L, XL) TS92M, TS92KL, TS92XL \$26.95



Rovers North T-Shirts

All new designs for this holiday season featuring the softest, smoothest T-shirt available. Made in the USA by American Apparel of fine Jersey (100% cotton) construction. Colors and sizes listed below. NOTE: Sizes run small, order one size up for a looser fit.



Men's Land Rover Series IIA \$26.95 Men's, Slate (M, L, XL, XXL) TS93M, TS93L, TS93XL, TS93XXL



Men's Land Rover Defender 110 \$26.95 Men's, Lieutenant (M, L, XL, XXL) TS94M, TS94L, TS94XL, TS94XXL





Rovers North Wax Cotton Hat

Awesome quality, perfect for wet weather, adjustable to fit all sizes, Green color. **RNH04G \$ 21.99**

Land Rover Women's Sweatshirts

70% cotton 30% polyester Sweatshirt style smooth fleece jacket with full zip front and 2 zippered side pockets. Land Rover logo on the chest. Land Rover Women's Sweatshirt, Navy

Small......RNG26NV-S Medium...RNG26NV-M

LargeRNG26NV-L X-Large ...RNG26NV-XL.

\$ 59.00

Land Rover Women's Sweatshirt, Bright Blue Small......RNG26BB-S Medium..RNG26BB-M Large.....RNG26BB-L X-Large...RNG26BB-XL \$ 59.00







Defender Eyebrows

Genuine eyebrows appear gloss black when new. They quickly fade to the normal matte black after a few months, or less, with UV exposure. This gloss appearance often confuses customers when they receive their Genuine replacement eyebrow. Shipped oversize.

Eyebrow - RH Front Gloss Black, FITS: Defender RH front		
(driver side) all models 1984 -2016, Genuine	RNE291	\$ 120.88
Eyebrow - LH Front Gloss Black, FITS: Defender LH front		
(driver side) all models 1984 -2016, Genuine	RNE290	\$ 120.88
Eyebrow - Rear Gloss Black, FITS: Defender rear either side		
all models 1984 -2016, Genuine	RNC819	\$ 106.71
Eyebrow - Rear Primer, FITS: Defender rear either side		
all models 1984 -2016, Genuine	RNS784	\$ 229.30
Rivet - Plastic Wheelflare, Defender, Genuine	RNC806	\$ 1.57

Dirt D-Fender

Rivet - Plastic Wheelflare, Defender, ProLine ..

Matte black ABS plastic wheel flare extensions that prevent wheel spray onto the front wings. Easy to install and work great. Compatible with front mud flaps. Paintable, Supplied in pairs. Made in the UK. Fits: Defender front sill all models 1983 - 2014. Front Set RNA0109 \$ 69.95



.PLC806



Skid Plates, Fuel Tank & Diff Guards

Rovers North Alloy Front Skid Plate, Defender LHD	RNA4113	\$ 439.00
Fuel Tank Guard, Defender 90 NAS Galvanized	RNAFT01	\$ 286.00
Rovers North Front Differential Guard for Series, Defender,		
Range Rover Classic & Discovery I-II	RNA0100	\$ 124.99



Discovery II A-Post Finishers

3		
Finisher RH, A-Post, Discovery II, Black, GenuineR	NS431	\$ 93.78
Finisher LH, A-Post, Discovery II, Black, GenuineR	NS432	\$ 93.78
Rivet - Plastic, GenuineR	NF755	\$ 1.93
Rivet - Plastic, ProLineP	LF755	\$ 0.79



Spare Wheel Carrier

Rear door mount spare wheel carrier opens with door. Fits Defender. RNA2550 \$ 489.95



Exterior



Sightings

Fall foliage bursts through for a few weeks and then - no matter what the calendar claims winter comes storming in. What warms our hearts amidst seasonal holidays and the onset of cold weather (well, here in Vermont at least) is that Sighters still fill our inboxes with their exciting discoveries. We commend our readers for searching out a Land Rover presence in advertisements, commercials, movies and online sites.

It's always helpful for veteran and novice Sighters alike to review the rules that govern when we award a Coveted Mug:

Rule #1 - All Sightings receive recognition and our appreciation, but not necessarily a mug. We reward only those Sightings that capture the unique qualities of Land Rovers and their owners, and display them in a distinctive way.

Rule #2 - If your Sighting doesn't really surprise you, it won't surprise us, either — thus, we can't award you a mug. We're delighted, but not surprised, that Land Rovers appear in British television programmes, British publications, films with British themes and media covering African safaris. These Sightings are appreciated, but not mugworthy.

Rule #3 - At an ever-changing date before publication, we close off the Sightings due to press deadlines; for this issue, it was September 10, 2017. If we've mentioned the Sighting in an earlier issue, we might not mention it again. If you're new to the family of Land Rover enthusiasts, you may not have seen your Sighting in an earlier issue.

Rule #4 - We're not outfitting your kitchen. If you qualify, one mug per Sighting per issue.

Rule #5 - Sightings that are Land Rover references in books go to our Literary Land Rover Editor for mention, but only when space permits.

Rule #6 - Psst... email submissions - remember we can't send a mug by email. To be considered for a coveted mug, send us your real name and shipping address, too.

Rule #7 - Grudgingly, very grudgingly, the Editor admits he might have made an error. Let us know if you think you've been jobbed, but all decisions of the Editor are final.

Magazines have long adored plastering Land Rovers into their graphics. When Travel + Leisure dedicated its "Travel Issue", John Crouse, Arvada, CO, noted the cover shot over the bonnet of a Defender. Adam Setliff [see Rule #6], James Reed, Halfway, OR, Chuck Thompson, Fayette, MO, Keith Boldridge, Leavenworth, KS, Adam Setliff, Flower Mound, TX, and Rob Modica, Tucson, AZ, enjoyed seeing the Series Land Rover in the Jim Beam ad on the back

cover of Esquire. Michael Clifford, Woodland, CA, enioved seeing a Defender 110 at work in disaster relief in *Make* magazine. Steven Bartley, Arlington, VA, noted the lead shot of a Defender 90 at work in Portugal in a Wine Spectator story. Howard Morrison, Savannah, GA, reported that Defender 110s appear in a recent issue of Maxim.

David Russ, Lyme, NH and Jeff Bang, Staunton, VA, noted that VW's latest ad for its SUV includes a Series 109" -brilliant! Bill Johnson, Macomb, IL, William Costello, Kodiak, AK, Jim Barnes, Elizabethton, TN and Eileen Doyle, Hartford, CT, spotted a Defender as the center of an article in Popular Mechanics [see this issue's Fabulously British -ed.] Keith Comess, Portland, OR, noted the quad cab Defender

pickup, surrounded by a flock of Wallace and Grommets, in a fashion ad in Town and Country. Fiona Dixon, Reston, VA, noted the Defender in a Maxim article about Icelandic cuisine.

Dick Stevens, West Linn, OR, enjoyed seeing photos of a Defender featured in a WSJ Magazine article on Scottish fashion. Lewis Knapp [see Rule #6] spotted a Defender in a snowbound Iceland scene promoting Cintemani outdoor wear in WOW's airline magazine. Jeff Bang, Staunton, VA, noted the brief article on Arkonik-build Defenders in 4-Wheel and Off-Road. Liz Frank, Napa, CA, sent in an article entitled "Dispatches from the Field" that featured a photo of a Defender from Outside Magazine ["In the hope that I can gloat over my husband who has never received a coveted mug."] Joe O'Brien, Emerald Isle, NC, found an article on a German wooden boat craftsman in Wooden Boat, featuring a Range Rover pulling a long, heavy boat and trailer; "My Rover should have little trouble pulling my boat, then." Thomas Slaughter, Maywood, NJ,

noted that designer Tory Burch, the subject of an article in a Conde Nast publication, chose one photo taken with her in her Defender 90.

If you're a cinema buff, you're used to seeing Land Rovers in movies.



Photographers rock steady tripod and vehicle of choice, Land Rover

A promo on Twitter from Tom Cruise pumps his new Mission Impossible film with a Defender 110 behind him, noted Brian Jones. Raleigh, NC.

Television loves Land Rovers to perk up shows and commercials. Bo Prillaman, Richmond, VA, spotted a

Defender 110 in a Traveler's Insurance commercial set in Africa. Jason Sheehy, Mt. Sterling, OH, watched Home for the Holidays on the Hallmark Channel last July and caught a street scene with an LR4. Bo Prillaman also sadly noted the presence of a brown Defender 110 during Fox News coverage of a bombing in Paris.

Online and in stores, Land Rovers are everywhere. PT Schram, Churubusco, 1N, noted a side shot of a Defender 110 in a Huckberry

online ad. Adam Setliff. Flower Mound, TX claims "My father-in-law keeps stealing my mugs" and sent in an Academy Sports t-shirt with a Defender 110 hauling a kayak. Dan Easley, Friday Harbor, WA, noted the Defender 90



highlighting the MSN page "10 States to Visit." It's weird but, what appears to be the same couple, this time in a RHD Defender, star in a Marriott's Rewards, reports James Cheney. Brian Jones, Raleigh, NC, and Rob Lynch, Apex, NC, spotted the Defender 90 in a Gear Patrol Oakley sunglasses ad - odd that the driver is wearing sunglasses in the shade. When Fish Hippie wants to sell an

otherwise ordinary t-shirt, they put the outline of a Defender on the front, notes Earl Powers, Arnold, MD. Simply Southern does the same with their t-shirts, pointed out Leslie Bright, Kingsport, TN. Lyn Nolan, Boise ID, confessed, "It's been a while since I sent in a Sighting", but the FreeFly apparel ad with a Series III moved him so much that he went outdoors to give his Land Rover a hug. Scott Copeland, Summerville, GA, saw a photo on MSN featuring supermodel Bella Hadid in the foreground, but he focused on the Defender in the background.

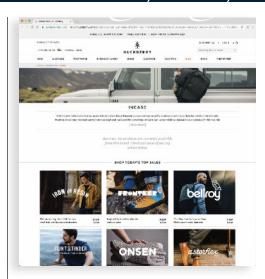


London War Museum

In the "More Unusual Sightings" category, Danielle Clapp [see Rule #6] spotted a Series III 109" converted into a food truck at the Dallas Zoo. Jon D'Andrea, San Antonio, TX, spotted a \$399 cooler shaped like a Defender at a Home Goods department store. David Powers, Manassas, VA, enjoyed seeing camouflaged Land Rovers at the London War Museum. Dixon Kenner, Ottawa, ON,

is an avid philatelist and noted that Sierra Leone offers a stamp with a Defender Fire Engine on its face.

We've mentioned this before, but Keith Comess, Portland, OR, reminded us of the Malden International photo frame's use of a Series II-A in their stock photo insert. Dan Krebs, San Francisco, CA, noted that Bexar is once again promoting its products through its RND Defender 110, this time on a road trip to Moab.







The No-GPS Road

before the fortnight was over. So I spent \$500 on a TomTom, my first GPS. I n't asked for direction y, I we nearly concern to stress or viving in a strange place. Miss an exit big deal. Spy an intriguing side roac ive down it. GPS has plenty of obvior sides, but the drawbacks are more

s 20 times, always via GPS. ed to see if I could navigate thin two miles I saw signs for the rking lot I had just left. I was going

In the state of th oad atlas. I'm going to find my way used to, pre-TomTom, pre-Wasing guile and road signs an mon sense. I'm going to know who I am, really feel it, instead of min I am, really feel it, instead of mind leash listening for the next instruction as a preordained route plays out on a screen. I'm going to get los Remember getting lost? It was scan and frustrating but eventually you found your way and caught a rush of exhibitantion unknown to a whol generation of drivers. And maybe you even went some places we. went some places yo planned to go. Imagin in downtown, by the

I begin downtown, by the river. eems that if I get on 32 East, I can and Route 150 toward Tennessee. It takes about one littakes

plan to fall apart. The street I'm ngly parallel road th

Read our interview with Ezra Dyer this issue, see Fabulously

British, page 2

UPG



Liz Frank Napa, CA

Adam Setliff Flower Mound, TX

Jim Cheney AP₀

David Russ Lyme, NH

> Jeff Bang Staunton, VA

Leslie Bright Kingsport, TN

William Costello Kodiak AK

Larry Jenkins Gallatin, TN

James Reed Halfway, OR

Jim Barnes Elizabethton TN

Bill Johnson Macomb, 1L

Eileen Dovle West Hartford, CT

MAKE HISTORY

Lyndon Nolan Boise, 1D

Earl Powers Arnold, MD

Chuck Thompson Fayette MO

Steven Bartley Arlington VA

Jon D'Andrea San Antonio, TX

John P. Crouse Arvada, CO

Michael Clifford Woodland, CA

PT Schram Churubusco, 1N

Dan Easley Friday Harbor WA

Brian Jones Raleigh, NC

Robert Lynch Apex NC

Robert Modica Tucson, AZ

Keith Boldridge Leavenworth, KS



Can be incoporated with pintel style hitch. Includes mounting hardware. We offer receiver hitch kits to fit most Land Rover models and are Class III rated.

Receiver Hitch, Defender 1984-1998RNH1	110 \$	299.00
Receiver Hitch, Defender 1999 -2013RNAC	91 \$	279.95
Receiver Hitch, Series IIA, III Standard Chassis RNAC)84 \$	289.95
Receiver Hitch, Series IIA, III Military Chassis	986	289.95
Receiver Hitch, Series IIA, III 109" S.WRNAC)87 \$	259.95
Bracket Tow Hitch, Range Rover P38ARNH3	349 \$	155.44
Receiver Hitch Plug, "Land Rover"RNN3	397 \$	12.16
Hitch Pin, 5/8" with clipRNE2	31 \$	4.40
Receiver Hitch Adaptor, Tow JawRNAC)82 \$	89.95
Tow Jaw Assembly, 7,700 lb Camel Trophy Style	08 \$	89.50
Shackle Mount, 2" Receiver with Hitch PinRNA1	1022 \$	49.98
Lift Ring Front Bumper, Series IIA & III, GenuineRNE4	26 \$	59.57
Lifting Towing Ring Front Bumper, Series II-III, ProLinePLN9	59 \$	29.99
Front Lifting Ring Set, Series II-III, ProLine (front pair, hot dipped galvanized	t	
finish, includes all hardware)PLK6	11 \$	84.95
Recovery Loop Kit Defender, GenuineRNK0	211 \$	109.95
Tow Ring Military J.A.T.E Defender w/Hardware, ProLinePLKO	211 \$	27.50
Safety Pin Kit for NATO Pintle HitchRNAC	0104 \$	16.95



RNA082



Trailer Wiring Harness Kits

Our Genuine Trailer Wiring and Hitch Kit RND241 will get the job done. Includes: converter box, receptacle, 4-prong receptacle and all necessary wiring and hardware.

Trailer Wiring Harness, Discovery II, GenuineRND241	\$ 359.00
Trailer Wiring Harness, 7-4 Pin Adapter, ProLine	\$ 32.95
Cover Front Towing Hook, L322, GenuineRNX638	\$ 25.58
Cover Front Towing Hook, LR3, GenuineRNX639	\$ 46.08
Plug 7-Pin Trailer Lamps, GenuineRNQ614	\$ 18.34
Socket 7-Pin Trailer Plug, Genuine RNQ614 RNX613	\$ 25.72

specialist vehicle equipment



Discovery II RNA1122

LR3 / LR4 RNA1128

NEW Mantec Load Lugga

Mantec's upper stowage shelves are ideal to keep quick access usable items at hand and at the same time out the way. If you need to utilise the full space in the vehicle, the load shelves can be removed in a matter of minutes, leaving just the fixing brackets in place. To fit a Load Lugga into most vehicles requires removal and re-fit of the internal trim. Black powder coated to give a long lasting high quality finish.

Defender (upper shelf only)RNA1127	\$ 429.95
Discovery II (works w/Genuine Dog Guard)RNA1122	\$ 369.95
LR3 / LR4, (3/4 for Genuine Dog Guard)RNA1128	\$ 399.95

Expedition Storage Solutions



Get Out and Explore - Roof Racks, Rear Ladders, Accessories







Safety Devices Roof Racks

\$ 1898.95
\$ 2099.95
\$ 399.95
\$ 1799.95
\$ 1799.95
\$ 1595.00
\$ \$ \$ \$



Front Runner Roof Racks

Ratcheting Spade/Shovel Mount Bracket

Universal corner Brackets..

Stratchits (pair) ...

Stainless Steel Tie Down Rings ..

Defender 90, Slimline II Full Rack-Tall, Front Runner	KRLD007L	\$ 1193.00
Defender 110, Slimline II Full Rack-Tall, Front Runner	KRLDT03L	\$ 1553.00
Defender 110, Slimline II Full Rack, Front Runner	KRLD003L	\$ 1553.00
Defender, 1400mm Load Bars, Front Runner	KRLD024	\$ 349.00
LR3 & LR4, Slimline II Full Rack-Foot Rail, Front Runner	KRLD028T	\$ 1218.00
LR3 & LR4, Slimline II 3/4 Rack-Foot Rail, Front Runner	KRLD029T	\$ 881.00
Front Runner Roof Rack Accessories		
Wolf Pack Storage Containers	SB0X008	\$ 39.95
Double 20 Litre Fuel Can Holder, Black	JCH0004	\$ 119.00
Water Tank Locking Tap	WTAN016	\$ 24.95
Premium Water Tank Hose Kit	WTAN029	\$ 31.95
45L Water Tank w/Mount	WTAN030	\$ 196.00

JCH0004

RRAC024

RRAC030

RRAC025

STRA034

54.95

77.95

10.95

29.95




Rear Ladders

Real Lauder's		
LR3 & LR4, Genuine	RNQ613	\$ 398.96
LR3 & LR4, Front Runner	LALD004	\$ 234.00
Discovery I, II, Genuine	RNA661	\$ 151.86
Discovery I, II, ProLine	PLA661	\$ 99.98
Discovery II, Safety Devices	LALD002	\$ 163.00
Defender, Safety Devices,		
G4 Expedition	RRL2046SSS	\$ 349.95
Defender, Safety Devices, Explorer	RRL2336SSS	\$ 398.95
Defender, Front Runner	LALD001	\$ 163.00
Defender, w/Lamp Guard, Genuine	RNM019	\$ 262.88





PRSRT Std US Postage Paid Permit 19 Burl., VT 05401



ROVERS NORTH INC. 1319 VT Route 128, Westford, Vermont 05494 USA Phone 1 802 879-0032 www.roversnorth.com Fax 1 802 879-9152 Family owned by enthusiasts since 1979.